

Catalog No. 32

20 22





Products built to last



www.whitewatermh.com

Manufacturing excellence for over 35 years

# Follow Us!





@whitewater\_mh







@whitewatermh



White Water Marine Hardware



# WHITE WATER MARINE HARDWARE



These brands specify White Water Marine Hardware as original components on their boats





WWW.WHITEWATERMH.COM

# **GREAT PEOPLE PROVIDING QUALITY PARTS AND SERVICE**

White Water Marine Hardware has two distribution centers in the USA. Strategically located on both the East and West Coast, this network allows us flexibility in responding to customer needs through:

- Minimized time differences (Pacific Standard Time vs. Eastern Standard Time)
- Shorter transit times and reduced freight costs
- · Combined order fulfillment procedures aimed at better inventory flow

We take great pride in our ability to understand and respond to our customers' needs. White Water Marine Hardware delivers exceptional products and unmatched service. We meet our customers' expectations for consistent quality, on-time delivery and truly competitive pricing time and time again.

Thank you very much for considering White Water Marine Hardware for your hardware needs.







Florida | East Coast Office 13663 Automobile Boulevard Clearwater, FL 33762 Tel: (727) 572-8871 Fax: (727) 572-1211

### MANUFACTURING CAPABILITIES

White Water Marine Hardware owns and operates several manufacturing facilities overseas. Our manufacturing capabilities include:

- Precision Casting in 316 Stainless Steel
- Metal Fabrication
- CNC Machining
- Plastic Injection Molding
- Welding
- Polish, Passivation, and other types of metal finishing

### **MATERIAL STANDARDS**

FABRICATION

The marine industry standard for fabricated items is 304 Stainless. 316 Stainless is available upon request.

### CASTING

The marine industry standard for cast items is 316 Stainless. 316L Stainless is available upon request.



### PRICING

Prices are effective through December 30th of the calendar year. New pricing will be available by October before the new year and will be effective January 1st.

### CREDIT

Customers may apply for an open line of credit by filling out the necessary forms and pending approval. Alternatively, orders may be shipped COD or paid by credit card to avoid delay.

White Water reserves the right to revoke change or revoke credit terms contingent upon the customer's payment history. Notice will be provided to the customer of any changes in credit terms.

### **INVENTORY / LEAD TIME**

White Water Marine Hardware will maintain certain inventory levels for our standard product line and custom products requested by the customer on White Water Marine Hardware's Custom Stock Agreement form. These products will ship either from our California or Florida warehouse location with a 1 - 5 business day lead time.

All products excluded from our standard inventory and the Custom Stock Agreement form may require up to a 60 - 90 business day lead time depending on item availability.

### **CUSTOM ORDERS**

Custom parts are available provided minimum quantity requirements and sufficient lead time is provided. All custom orders are non-refundable. Custom orders require a deposit to begin manufacturing.

### **FREIGHT POLICY**

All shipments are F.O.B. either our California or Florida Warehouse. Always inspect your incoming order for any damages or shortages and report any issues to White Water Marine Hardware within 30 days of purchase.

### **3RD PARTY DROP SHIP POLICY**

Our drop ship program is free of handling charges. Shipping and freight charges do apply.

In order to increase efficiency and avoid losses, delays, damages, and billing issues, we will use our preferred shipping carriers and the shipping/freight charges will be added prepaid onto your invoice. Services offered are UPS, USPS, and LTL carriers. This only affects customers who request third party billing, freight collect customers are not affected.

### **RETAIL PACKAGING**

Retailers and Distributors may purchase items in retail display packaging. Please let your sales representative know if your account will require retail display packaging and we will mark your account accordingly in our system.

Standard display packaging may consist of injection molded shells with logo inserts, shells with logo cardboard backing, and poly bags with card headers.



### WARRANTY AND RETURNS

### WARRANTY:

White Water Marine Hardware warrants to the original purchaser that the hardware will be free from defects in material or workmanship, under normal use and service, for (1) year after the purchase date if used under normal circumstances and provided any defect(s) are not the result of: (i) installation method; (ii) customer or third-party abuse or misuse; (iii) failure to adhere to Seller's instructions; (iv) wear or deterioration due to environmental conditions except as otherwise may be specifically stated in Seller's product literature; (v) an accident; (vi) lack of proper maintenance; (vii) unauthorized repair(s), alteration(s), or modification(s); and (viii) any other causes not arising out of defects in material or workmanship. Buyer shall give written notice to Seller within 20 days of the discovery of any alleged defect within such one (1) year period.

Under this warranty, White Water Marine Hardware's obligations are limited to repair of the product at one of White Water Marine Hardware's plants, or replacement of the product at White Water Marine Hardware's discretion and at White Water Marine Hardware's expense. Any expenses involved in the removal, re-installation, or transportation of the products are not covered by this warranty.

This document contains White Water Marine Hardware's only express warranty of the product. This warranty is expressly made in lieu of any other incidental or consequential costs, expenses or damages. This warranty gives the purchaser specific legal rights, and the purchaser may also have other rights which vary from state to state.

### **RETURNS and EXCHANGES:**

All returns must have prior authorization and must be requested within 30 days of original purchase.

Returns are handled on a case-by-case basis, some returns may be subject to a 20% restocking fee.

A Return Merchandise Authorization (RMA) number issued by White Water and a copy of the original invoice must accompany all returns. Returned items must be unused, in original packaging, with no visible damage.

Shipping costs are non-refundable with exceptions for defective or damaged product. The buyer is responsible for the return shipping costs/fees. Refunds are limited to cost of item only.

The acceptance by White Water Marine Hardware of any product(s) that a customer has returned shall not be deemed an admission of the defect/damage of said product or violation of the warranty.

### DAMAGE OR LOSS DURING TRANSIT:

It is the responsibility of the carrier for damages or loss of product while in transit. In the case of such a damage or shortage, please take the following steps:

- 1. Please note the damage or loss with the carrier by the carrier's claims line or online form. For LTL shipments please note it on the Bill of Lading.
- 2. Take photo documentation for the claims process.
- 3. Note which items and quantities are affected.

Please send the documentations list above to White Water Marine Hardware within 3 business days of receipt for us to assist in the claims process.

### PRODUCTS, CONTENT, AND SPECIFICATIONS

We reserve the right to improve items contained within this catalog without prior notification. Although we strive to ensure that product information within our catalog is correct, typographical errors may occur and provide you with inaccurate or incomplete information. Similarly, all features, content, specifications, of products described within this catalog are subject to change at any time without notice. Certain weights, measures and descriptions are approximate and are provided for your convenience purpose only.





















### I-IV ABOUT US

### 4-7 ROD HOLDERS

Stainless Steel Rod Holders Rod Holders with Caps Outrigger Pole Holders

### 8-14 ANCHORING AND MOORING

Anchor Rollers and Wheel Replacements Anchor Swivels and Chain Stoppers Deck Pipes Hawse Pipes Mooring Bitts

### 15-30 BOARDING LADDERS AND STEP HARDWARE

Telescoping Ladders Transom Ladders Sliding Ladders Under Platform Mounts Dive Ladders Replacement Gudgeons

### 31-40 CLEATS, CHOCKS, LIFTING EYE, SKI TOWS

Herreshoff and Mooring Cleats Skene, Bow, Angled Chocks Lifting Eyes and Slings Bow and Stern Eyes Ski Tows Pad Eyes

### 41-48 CANVAS TOP FITTINGS AND ACCESSORIES

Jaw Slides Top Caps / Outside Eye Ends Top Inserts / Inside Eye Ends Deck Hinges Toggle and Quick Release Pins Black Knobs with Set Screws Eye Straps Cover Support Poles

### 49-57 GRAB RAILS AND RAIL FITTINGS

Rail Bases Tees, Elbows, and Connectors Handrail Stanchions Stanchion Poles and Bases Grab Rails

### 58-82 DOOR & CABINET HARDWARE, AND BRACKETS

Hinges Door Holders, Hooks, Barrel Bolts, Catches, Hasps Handles and Pulls

### 78-82 LATCHES

Cabinet Latches Slam Latches Compression Latches

### 83-85 STEERING WHEELS

Destroyer Wheels Sport Wheels





















### 86-88 VENTILATION

Cowl Vents and Deck Plates Midget, Louvered, Slotted Vents

### 89-101 PLUMBING

Deck Fills Fuel Vents Exhausts Thru-Hulls Garboard Plug and Drain Plugs Deck Drain

### 102-112 DECK HATCHES

Low Profile Deck Hatchs Friction Hinge Low Profile Deck Hatchs Deck Hatch Options Deck Hatch Accessories

### 113-122 STAINLESS FORMED PORTLIGHTS (Fully Customizable)

Opening Formed Portlights Fixed Formed Portlights Portlight Options Portlight Accessories

### 123-128 STAINLESS STAMPED AND ECONOMY PORTLIGHTS

Opening Stamped Portlights Opening Economy Portlights Fixed Stamped Portlights

### 129-131 WINDOWS Stainless Windows

Stainless Windows Automatic Sliding Windows Automatic Opening Windows

### 132-133 COMPANIONWAY DOORS

Sliding Companionway Doors Hinged Companionway Doors Sliding Companionway Hatch

134-140 SALOON DOORS Flush Saloon Doors

Curved Saloon Doors Swing Saloon Doors

### 141-151 MISCELLANEOUS HARDWARE

Boat Hooks and Clips Swim Platform Brackets Outboard Motor Brackets Pelican Hooks Drink Holders Lights Antenna Mounts Flag Pole and Flag Pole Holders Trim Rings

### 152-156 INDEX

157 CALIFORNIA PROPOSITION 65 OVERVIEW

WWW.WHITEWATERMH.COM

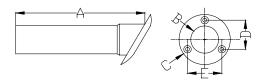


# Heavy Duty Rod Holder



- Sold by Each
- Round Flange
- 316 Stainless Steel Cast Flange
- 304 Stainless Steel Tube
- Fits 1/4" FH Fastener
- White PE Liner
- CA Prop 65\*

PART NO.	ANGLE	Α	В	С	D	Е
53320S	30°	9-1/4"	1-5/8"	4"	2-3/8"	2-3/4"
53321S	15°	9"	1-5/8"	4"	2-3/8"	2-3/4"
53322S	0°	8"	1-5/8"	4"	2-3/8"	2-3/4"



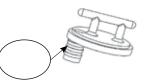
# Heavy Duty Rod Holder with Closed Drain

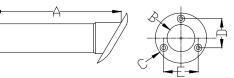




- Round Flange
- Closed Bottom with 1/2" Drain Tail
- 316 Stainless Steel Cast Flange
- 304 Stainless Steel Tube
- Fits 1/4" FH Fastener
- White PE Liner
- CA Prop 65\*

PART NO.	ANGLE	Α	В	С	D	Е
53320SC	30°	9-1/4"	1-5/8"	4"	2-3/8"	2-3/4"
53321SC	15°	9"	1-5/8"	4"	2-3/8"	2-3/4"
53322SC	0°	8"	1-5/8"	4"	2-3/8"	2-3/4"





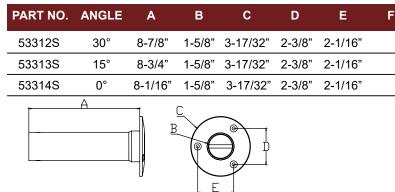




### Round Flange Rod Holder with White Liner

- Sold by Each
- Round Flange
- 316 Stainless Steel Cast Flange
- 304 Stainless Steel Tube
- Fits 1/4" FH Fastener
- White PE Liner
- CA Prop 65\*



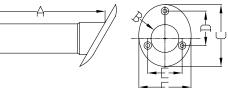


### **Rod Holder with White Liner**

- Sold by Each
- Oval Flange
- 316 Stainless Steel Cast Flange
- 304 Stainless Steel Tube
- Fits 1/4" FH Fastener
- White PE Liner
- CA Prop 65\*



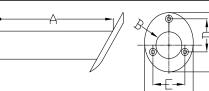
PART NO.	ANGLE	Α	В	С	D	E	F
53315S	30°	8-7/8"	1-5/8"	4-1/4"	2-1/2"	2-5/8"	3-5/8"
53316S	15°	8-3/4"	1-5/8"	4-1/4"	2-1/2"	2-5/8"	3-5/8"
53317S	0°	8-1/4"	1-5/8"	4-1/4"	2-1/2"	2-5/8"	3-5/8"



### **Rod Holder with Black Liner**

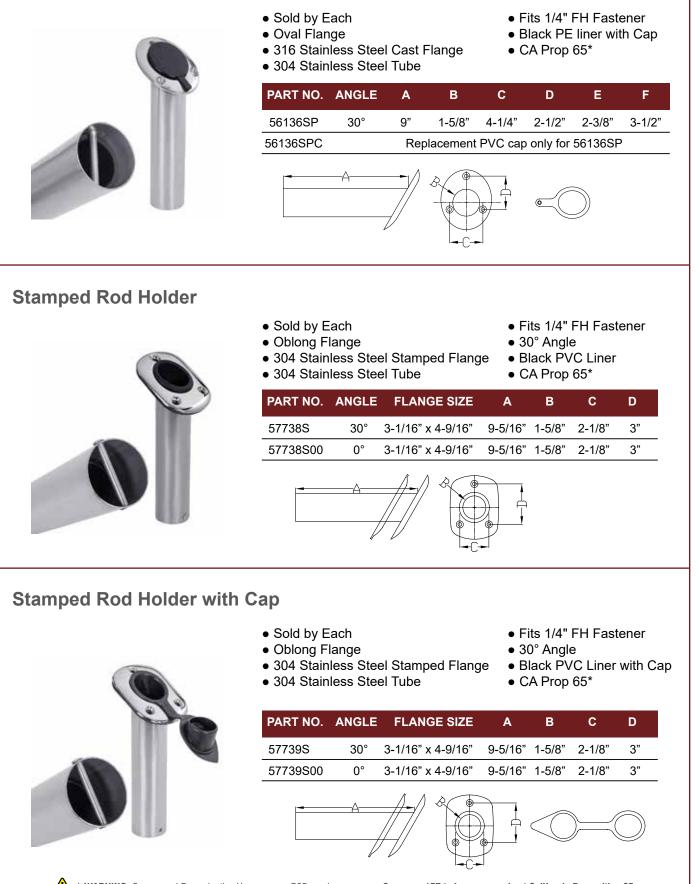
- Sold by Each
- Oval Flange
- 316 Stainless Steel Cast Flange
  304 Stainless Steel Tube
- Fits 1/4" FH Fastener
- Black PE Liner
  - CA Prop 65\*

PART NO.	ANGLE	Α	В	С	D	E	F
56135SP	30°	9"	1-5/8"	4-1/4"	2-1/2"	2-3/8"	3-1/2"
56135SP15	15°	8-7/8	1-5/8"	4-1/4"	2-1/2"	2-3/8"	3-1/2"
56135SP00	0°	8-3/8"	1-5/8"	4-1/4"	2-1/2"	2-3/8"	3-1/2"





# Rod Holder with Black Liner and Cap

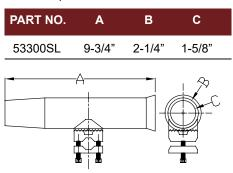




# Tapered Clamp-On Adjustable Rod Holder



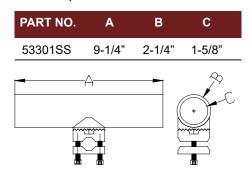
- Sold by Each
- 316 Stainless Steel Clamp
- 304 Stainless Steel Tube
- Fits 1/4" FH Fastener
- White PVC Liner
- Versatile Design Allows a Full 360° Adjustment
- For 3/4"—1-1/4" Tube
- CA Prop 65\*



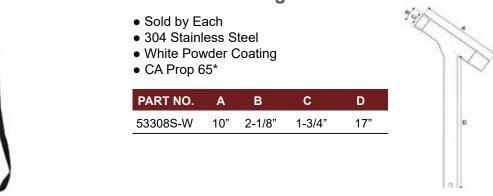
# Economy Clamp-On Rod Holder



- Sold by Each
- 316 Stainless Steel Clamp
- 304 Stainless Steel Tube
- Fits 1/4" FH Fastener
- Black PVC Liner
- Versatile Design Allows a Full 360° Adjustment
- For 7/8"—1" Tube
- CA Prop 65\*



# **Outrigger Rod Holder with White Powder Coating**



\* WARNING: Cancer and Reproductive Harm - www.P65warnings.ca.gov - See page 157 to learn more about California Proposition 65

7



# **Cast Anchor Roller with Stainless Roller**



- Sold by Each
- 316 Stainless Steel Cast
- Fits 1/4" FH Fastener
- CA Prop 65\*

PART NO.	THICKNESS	FINISH	Α	В	С
ARCS-01	7/20"	Polished	7-3/4"	1-3/8"	2-5/16"
0					

### **Anchor Roller**



•	Sold	hv	Each
•	Solu	Dy	Each

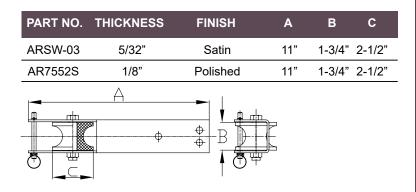
- 304 Stainless Steel Stamped
- Fits 5/16" FH Fastener
- CA Prop 65\*

PART NO.	THICKNESS	FINISH	Α	В	С
ARSST-01	5/32"	Polished	7"	2"	1-1/2"
	 A				


# Long Fairlead Anchor Roller



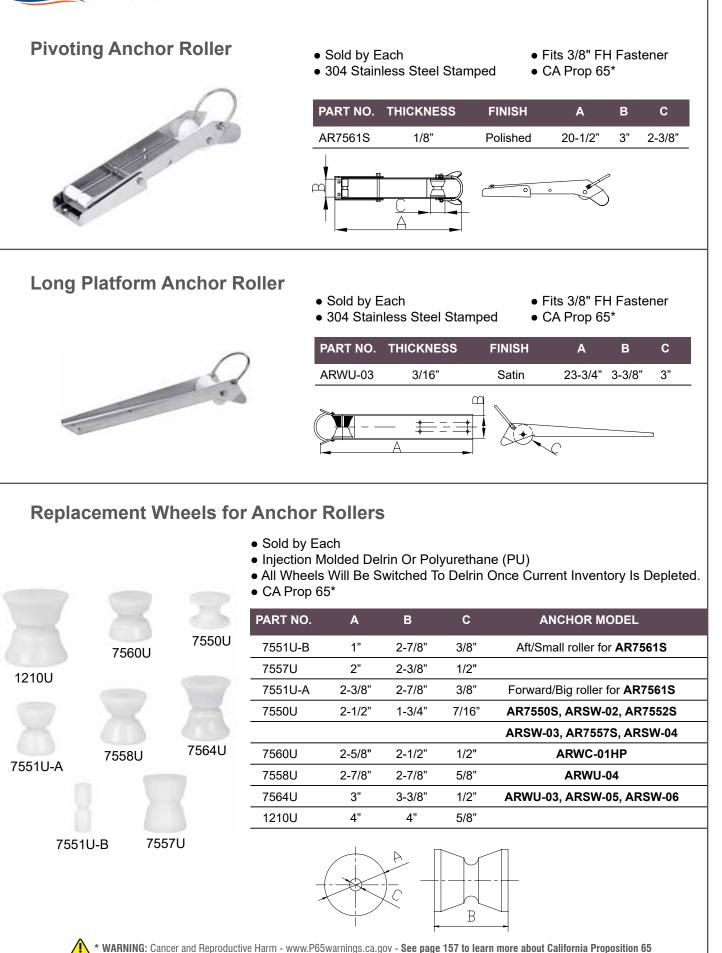
- Sold by Each
- 304 Stainless Steel Stamped
- Fits 3/8" FH Fastener
- CA Prop 65\*











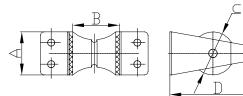


# **Platform Anchor Roller**



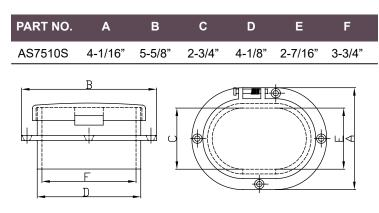
- Sold by Each
- 304 Stainless Steel Stamped
- CA Prop 65\*

PART NO.	FINISH	Α	В	С	D	FASTENER
ARSW-04	Satin	3"	1-3/4"	2-1/2"	6"	3/8" FH
ARSW-05	Satin	3"	3-3/8"	3"	6"	7/16" FH
ARSW-06	Satin	5-1/2"	3-3/8"	3"	4"	7/16" FH



# Spring Hinged Deck Pipe — Oval

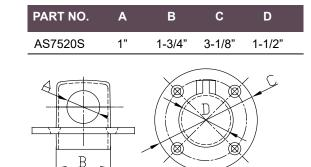
- Sold by Each
- 316 Stainless Steel Cast
- Fits #10 FH Fastener
- CA Prop 65\*



# Spring Hinged Deck Pipe — Round



- Sold by Each
- 316 Stainless Steel Cast
- Fits #10 FH Fastener
- CA Prop 65\*





### **Oval Hawse Pipe**



PART NO. В С D Ε Α 6200S 5-1/2" 2-1/2" 3-3/4" 1-1/2" 7/8" Ď B Ė С A

### **Rectangular Hawse Pipe**



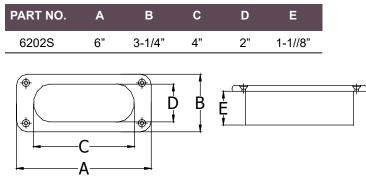
Sold by Each316 Stainless Steel Cast

Sold by Each

• CA Prop 65\*

316 Stainless Steel Cast Fits #8 FH Fastener

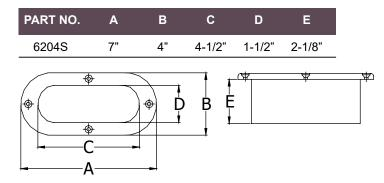
- Fits #10 FH Fastener
- CA Prop 65\*
- CA Flop 6:

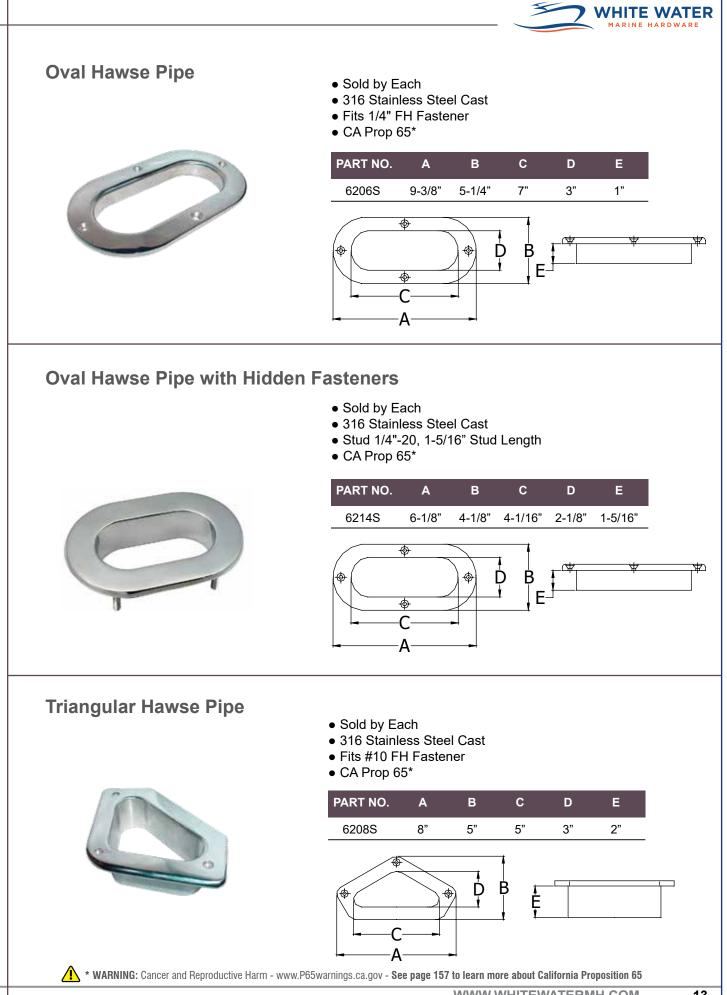


# **Oval Hawse Pipe**



- Sold by Each
- 316 Stainless Steel Cast
- Fits 1/4" FH Fastener
- CA Prop 65\*



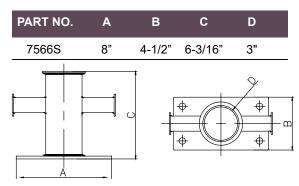




# **Mooring Bitt**



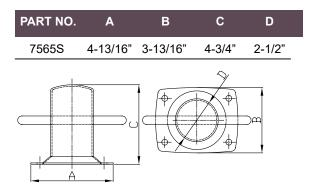
- Sold by Each
- 304 Stainless Steel Formed
- Fits 1/2" FH Fastener
- CA Prop 65\*



### **Small Mooring Bitt**



- Sold by Each
- 304 Stainless Steel Formed
- Fits 5/16" FH Fastener
- CA Prop 65\*



### **Horn Bollard**



- Sold by Each
- 316 Stainless Steel Cast
- Stud-to-Stud Length: 3-1/2"
- CA Prop 65\*

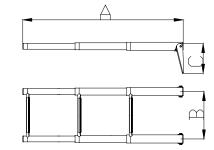
PART NO.	Α	В	С	D	FASTENER
7568S	7- 3/8"	2-1/8"	2-13/16"	10"	1/2"-13
A		Ĵ) [ C		D B	
			$\square$		



### **Over Platform Telescoping Ladder**

- Sold by Each
- 304 Stainless Steel Tubing
- Ladder Folds Onto Swim Platform For Easy Stowing
- Bungee Cord Securing Strap Included
- Nylon Bushing in between Ladder Segments for Anti-Rattling
- CA Prop 65\*

STEP NO.	A DEPLOYED	A STOWED	В	С	FASTENER
2	23-1/2"	13-1/2"	10"	5-3/4"	1/4" FH
3	34-5/8"	14-1/2"	10"	7"	1/4" FH
4	45-1/2"	15-1/2"	10"	6-1/2"	5/16" FH
5	55-7/8"	17-1/4"	10"	6-1/2"	5/16" FH
	NO. 2 3 4	NO.         DEPLOYED           2         23-1/2"           3         34-5/8"           4         45-1/2"	NO.         DEPLOYED         STOWED           2         23-1/2"         13-1/2"           3         34-5/8"         14-1/2"           4         45-1/2"         15-1/2"	NO.         DEPLOYED         STOWED           2         23-1/2"         13-1/2"         10"           3         34-5/8"         14-1/2"         10"           4         45-1/2"         15-1/2"         10"	NO.         DEPLOYED         STOWED           2         23-1/2"         13-1/2"         10"         5-3/4"           3         34-5/8"         14-1/2"         10"         7"           4         45-1/2"         15-1/2"         10"         6-1/2"





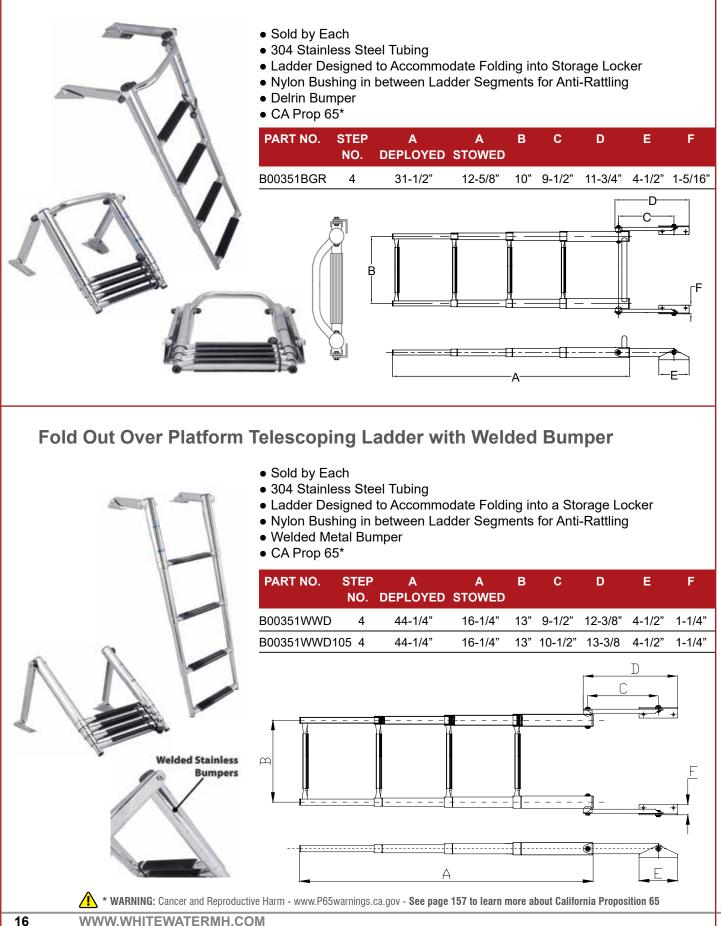
# Fold Out Over Platform Telescoping Ladder



# LADDERS



# Fold Out Over Platform Telescoping Ladder with Grab Rail





# **Over Platform Telescoping Ladder with Handle Bar**

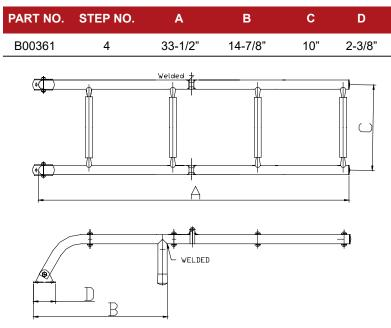
- Sold by Each
- 304 Stainless Steel Tubing
- Handle Bar for Easier Reboarding
- Nylon Bushing in between Ladder Segments for Anti-Rattling
- Bungee Cord Securing Strap Included
- CA Prop 65\*

PART NO.	STEP NO.	A DEPLOYED	A STOWED	В	С	FASTENER
B00301CHA	3	35"	14-1/2"	10"	7"	1/4" FH
B00351CHA	4	45-1/2"	15-1/2"	10"	6-1/2"	5/16" FH

### Transom Folding Ladder

æ

- Sold by Each
- 304 Stainless Steel Tubing
- 316 Stainless Steel Cast Hinges
- Fits 1/4" FH Fastener
- Ladder Folds Up For Easy Stowing
- CA Prop 65\*



WWW.WHITEWATERMH.COM

\* WARNING: Cancer and Reproductive Harm - www.P65warnings.ca.gov - See page 157 to learn more about California Proposition 65

LADDERS



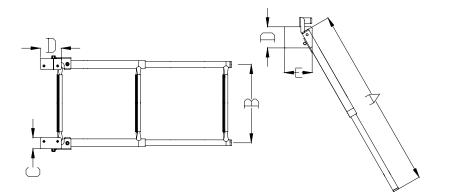
# **Transom Fold Out Ladder**



- Sold by Each
- 304 Stainless Steel Tubing
- Fits 1/4" FH Fastener
- Ladder Folds Up and Stows into the Plastic Holding Clips
- CA Prop 65\*

PART NO.	STEP NO.	A DEPLOYED	A STOWED	В	С	D	E
B00363	3	23"	13-1/4"	10"	1-3/8"	2-5/8"	3-1/2"
B00364	4	34"	14-1/2"	10"	1-3/8"	2-5/8"	3-1/2"

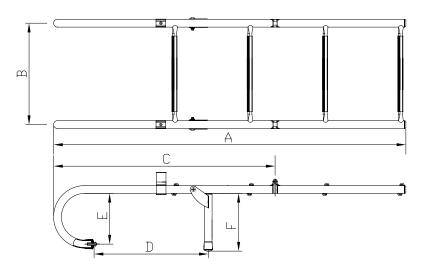




### **Gunwale Mount Ladder**

- Sold by Each
- 304 Stainless Steel Tubing
- Ladder Folds Up for Easy Stowing
- Mount on the Gunwale and Remove for Storage
- CA Prop 65\*

PART NO.	STEP NO.	Α	В	С	D	E	F
B00365	4	45-1/4"	13"	28-1/2"	14-3/8"	7-1/8"	7-1/2"
B00367	5	55-1/2"	13"	37-3/4"	18-7/8"	7-3/8"	7-1/2"



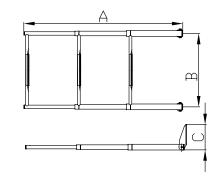


# Wide Telescoping Ladder



- Sold by Each
- 304 Stainless Steel Tubing
- Ladder Folds Onto Swim Platform For Easy Stowing
- Bungee Cord Securing Strap Included
- Nylon Bushing in between Ladder Segments for Anti-Rattling
- CA Prop 65\*

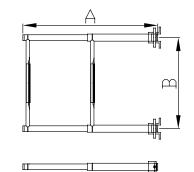
PART NO.	STEP NO.	A DEPLOYED	A STOWED	В	С	
B00301WH	3	35"	14-3/4"	16"	7	
B00351WH	4	45-11/16"	16-1/4"	16"	6-1/2"	



### **Under Platform Telescoping Ladder**

- Sold by Each
- 304 Stainless Steel Tubing
- Ladder Slides Into The Bracket For Stowing
- Bungee Cord Securing Strap Included
- Nylon Bushing in between Ladder Segments for Anti-Rattling
- CA Prop 65\*

PART NO.	STEP NO.	A DEPLOYED	A STOWED	В	FASTENER
B00331	2	23-1/2"	13-1/2"	10"	#10 FH
B00331-BKT	Replac	cement bracke	et and straps	for B00331	1/4" FH
B00330	3	35"	14-1/2"	10"	#10 FH
B00330-BKT	Replac	cement bracke	et and straps	for B00330	1/4" FH



\* WARNING: Cancer and Reproductive Harm - www.P65warnings.ca.gov - See page 157 to learn more about California Proposition 65

ADDERS





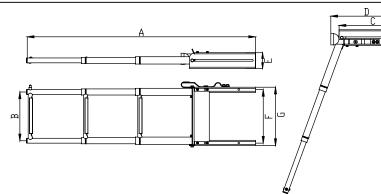
# Under Platform Ladder, Spring Loaded, Quick Release Latch



- Sold by Each
- Both Options: 304 Stainless Steel Tubing or 316 Stainless Steel Tubing
- Fits 1/4" FH Fastener
- Spring Loaded Ladder for Easy Deployment and Stowing
- Nylon Bushing in between Ladder Segments for Anti-Rattling
- CA Prop 65\*

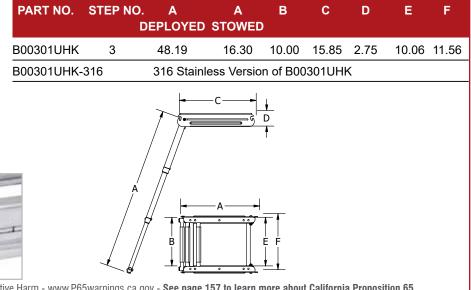
PART NO. ST	EP NO. D	A EPLOYED	A STOWED	В	С	D	E	F	G
B00311USL	2	23-7/16"	15-5/8"	10"	12-1/2"	14-1/8"	3-7/32"	10-7/8"	12"
B00311USL-316	2		316 S	tainles	ss Version	of B0031	1USL		
B00301USL	3	34-3/4"	14-27/32"	10"	14-3/8"	15-1/4"	3-7/32"	10-7/8"	12"
B00301USL-316	3	316 Stainless Version of B00301USL							
B00351USL	4	45-1/4"	16-1/4"	10"	15"	16-5/8"	3-7/32"	10-7/8"	12"
	4		040.0		·	( 0000			

B00351USL-316 4 316 Stainless Version of B00351USL



### **Under Platform Ladder, Spring Loaded**

- Sold by Each
- 304 Stainless Steel Tubing
- Fits 1/4" FH Fastener
- Spring Loaded Ladder for Easy Deployment and Stowing
- CA Prop 65\*



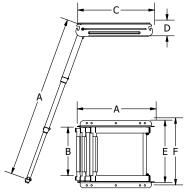


# **Under Platform Ladder, Spring Loaded, Wide Mount**



- Sold by Each
- 304 Stainless Steel Tubing
- Fits 1/4" FH Fastener
- Spring Loaded Ladder for Easy Deployment and Stowing
- CA Prop 65\*

PART NO.	STEP NO. C		A STOWED		С	D	E	F
BB00301UH	K-WH 3	33.77"	16.31"	10"	15.85"	3.23"	12.87"	13.87"



# **Under Platform Ladder, Rubber Latch**

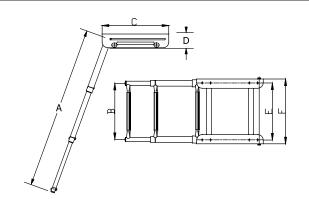


٠	Sold	by	Each

- 304 Stainless Steel Tubing
- Fits 1/4" FH Fastener
- Ladder Stores Neatly Into Its Frame
- Rubber Strap Secures The Ladder In Place
- Nylon Bushing in between Ladder Segments for Anti-Rattling
- CA Prop 65\*

PART NO. ST	TEP N	O. A DEPLOYED	A STOWED	В	С	D	E	F
B00301UPM	3	35-1/4"	15-3/4"	10"	14-1/4"	3"	10-1/8"	11-1/2"
B00351UPM	4	46-1/8"	16-1/4"	10"	15"	3-1/4"	10-3/8"	12"







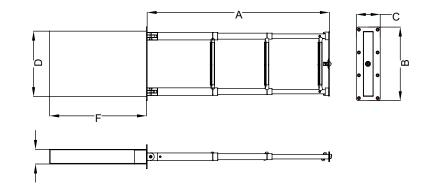
# Mailbox Ladder



<ul> <li>Sold</li> </ul>	by	Each
--------------------------	----	------

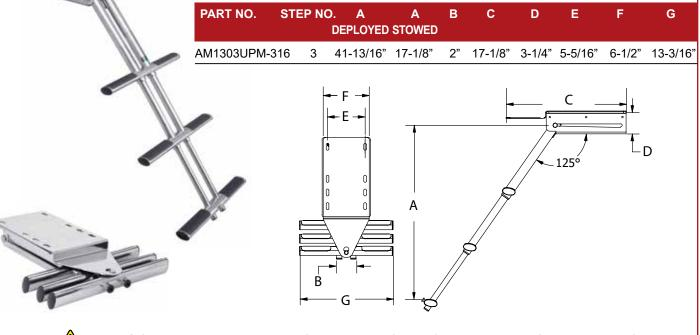
- 304 Stainless Steel Tubing
- CA Prop 65\*

PART NO.	STEP NO.	A DEPLOYED	В	С	D	E	F
B00301MBX	3	35-3/8"	15-1/2"	3-5/32"	13-1/8"	1-7/8"	18"
B00351MBX	4	45-1/2"	15-1/2"	3-1/4"	13-1/8"	1-7/8"	19-1/2"



# **Under Platform Dive Ladder**

- Sold by Each
- 316 Stainless Steel Tubing
- Spring Loaded Ladder for Easy Deployment and Stowing
- CA Prop 65\*





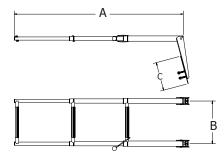
# **Over Platform Telescoping Sliding Ladder**



•	Sold	bv	Each
•	oolu	Ny	Laon

- 304 Stainless Steel Tubing
- Fits 1/4" FH Fastener
- Gudgeons And Ladder Slide Out For Additional Clearance Over The Side Of Your Boat
- Nylon Bushing in between Ladder Segments for Anti-Rattling
  CA Prop 65\*

PART NO.	STEP NO.	A DEPLOYED	A STOWED	В	С	
B00301SLT	3	35"	14-5/8"	10"	8-1/2"	
B00351SLT	4	45-9/16"	15-7/8	10"	8-1/2"	



### **Removable Dive Door Ladder**

- Sold by Each
- Both Options: 304 Stainless Steel Tubing or 316 Stainless Steel Tubing

В

14-7/8"

• Mounting block AMB9 and AMB10 sold separately

**DEPLOYED STOWED** 

Α

19-11/16"

Α

44"

• CA Prop 65\*

PART NO.

AM1504MB

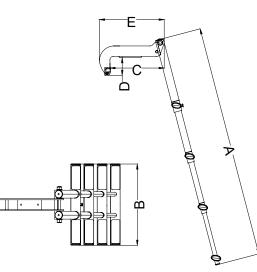
A

50

AM1504MB-316	316 Stainless Steel Version of AM1504MB
	E C C
AMB9	



AMB9 and AMB10 sold separately



С

10-11/32"

ADDERS

Е

12-3/8"

D

3-3/8"



# Mount Block for Dive Ladder

### AMB9





PART NO.	TYPE	OD
AMB9	Wide Mount	5" x 1-1/2"
AMB10	Narrow Mount	1-3/4" x 1-1/2"

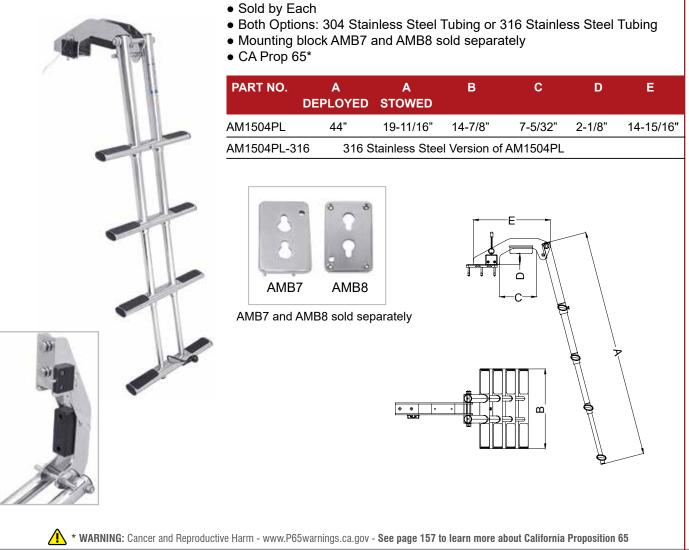
• For dive ladders AM1504MB and AM1504MB-316 only

• Sold by Each

• CA Prop 65\*

• 316 Stainless Steel Cast

### Removable Dive Door Ladder



LADDERS



# Mount Block for Dive Ladder



	•	Sold	by	Each
--	---	------	----	------

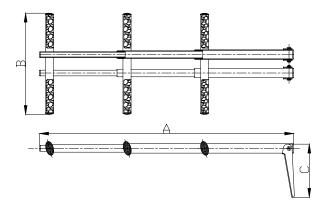
- 316 Stainless Steel Cast
- For dive ladders AM1504PL and AM1504PL-316 only
- CA Prop 65\*

PART NO.	TYPE	OD
AMB7	Stud Mount	4" x 6"
AMB8	Top Mount	4" x 6"

# **Over Platform Sport/Diver Ladder Telescoping**

- Sold by Each
- 304 Stainless Steel Tubing
- CA Prop 65\*

PART NO.	STEP NO.	A DEPLOYED	A STOWED	В	С	FASTENER
AM1303R	3	33-27/32"	16-15/16"	13-3/8"	7"	1/4"
AM1304R	4	43-3/16"	18-13/16	13-3/8"	8"	5/16

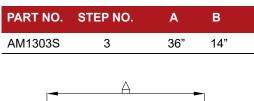


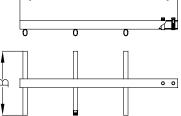


# Sport / Diver Ladder



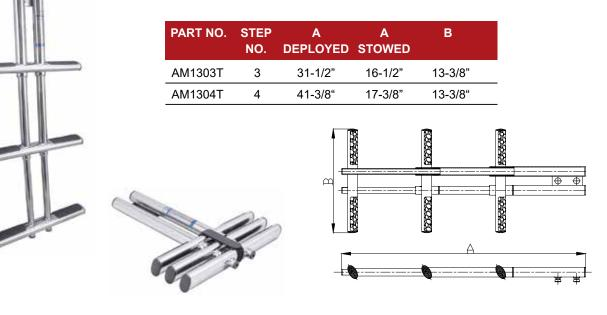
- Sold by Each
- 304 Stainless Steel Tubing
- Quick Release Mounting Brackets AMB1 and AMB2 Sold Separately
- CA Prop 65\*





# Sport/Diver Ladder Telescoping

- Sold by Each
- 304 Stainless Steel Tubing
- Quick Release Mounting Brackets AMB1 and AMB2 Sold Separately
- CA Prop 65\*



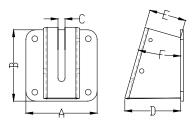


### **Bracket for Dive Ladders**



- Sold by Each
- 304 Stainless Steel Stamped
- Includes Quick Release Locking Pin
- CA Prop 65\*

PART NO.	Α	В	С	D	E	F
AMB1	4"	4"	0.39"	1-3/4"	7/8"	16°
AMB2	4"	4"	0.39"	3-1/8"	2"	16°



### **Break Away Bracket for Dive Ladders**

- Sold by Each
- 304 Stainless Steel Fabricated
- Includes Quick Release Locking Pin
- Breakaway design allows ladder to swing up reducing risk of damage if the ladder becomes caught or swept by currents
- Removable pivot bolt allows for 20° or 11° angle
- CA Prop 65\*



PART NO.	Α	В	С	D	E	F
AMB2-BA	2-1/2"	4-3/8"	0.41"	3-1/8"	1-7/8"	20° or 11°

**ADDERS** 



# Pontoon Ladder Wide Step

- Sold by Each
- 304 Stainless Steel Tubing
- Reboarding Strap Included
- CA Prop 65\*



PART NO.	STEP NO.	A DEPLOYED	В	С	D	FASTENER
B00351PL-E	RL 4	35-3/8"	14"	12-3/4"	16-7/8"	1/4"
Reboardin	g Strap	Included			C	

# Pontoon Ladder Wide Step

- Sold by Each
- 304 Stainless Steel Tubing



• CA Prop (		errubing				
PART NO.	STEP NO.	A DEPLOYED	В	С	D	FASTENER
B00351PL-W	VS 4	41"	14"	10-7/8"	16-1/8"	5/16"
A REAL			B			

### WHITE WATER **Traction Molded Plastic Black Step** Sold by Each Polypropylene • CA Prop 65\* PART NO. В С Е F Α D 1" 13-3/8" 15-3/4" 2-7/16" AM1307 1-3/4" 10-1/2" B $( \bigoplus$ Д **Transom Gudgeon** Sold by Each Short Curved Tab • 304 Stainless Steel Stamped • CA Prop 65\* PART NO. Α В LADDER FASTENER 7731SR 5-3/4" 1-1/8" B00311R 5/16" FH 7732SR 5-13/16" 1-3/8" B00301R-5 5/16" FH 7734SR 6-1/2" 1-3/4" B00351R 3/8" FH 7736SR 7" 1-3/8" B00301R, B00301WH 5/16" FH Ð Δ Wall-Mounted Ladder Storage Clips Sold by Each Injection Molded Nylon Easy Wall Storage For Your Ladder CA Prop 65\* PART NO. Α В С D Е FOR TUBE AM-CLIP1 1" 15/16" 3/4" 1" 3/8" 10/32 FH AM-CLIP125 3/4" 1-1/4" 1-1/4" 1-3/16" 7/16" 10/32 FH AM-CLIP1 AM-CLIP125 AM-CLIP1

AM-CLIP125

\* WARNING: Cancer and Reproductive Harm - www.P65warnings.ca.gov - See page 157 to learn more about California Proposition 65

ᢙ

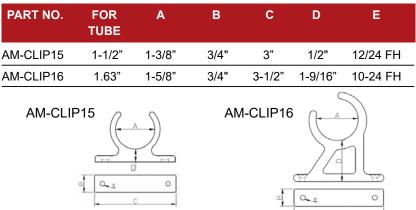
(Ŧ)



# Wall-Mounted Ladder Storage Clips



- Sold by Each
- Injection Molded Nylon
- Easy wall storage for your ladder
- CA Prop 65\*

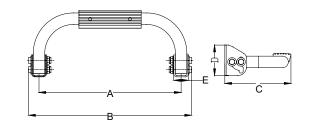


### **Folding Footrest**



- Sold by Each
- 304 Stainless Steel Formed
- Fits 1/4" FH Fastener
- CA Prop 65\*

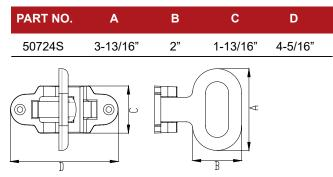
PART NO.	Α	В	С	D	E
50730S	12-13/32"	14-5/32"	5-3/4"	2-11/16"	1-5/16"
50732S	22-3/4"	24-1/2"	5-3/4"	2-11/16"	1-5/16"



# **Stainless Folding Step**



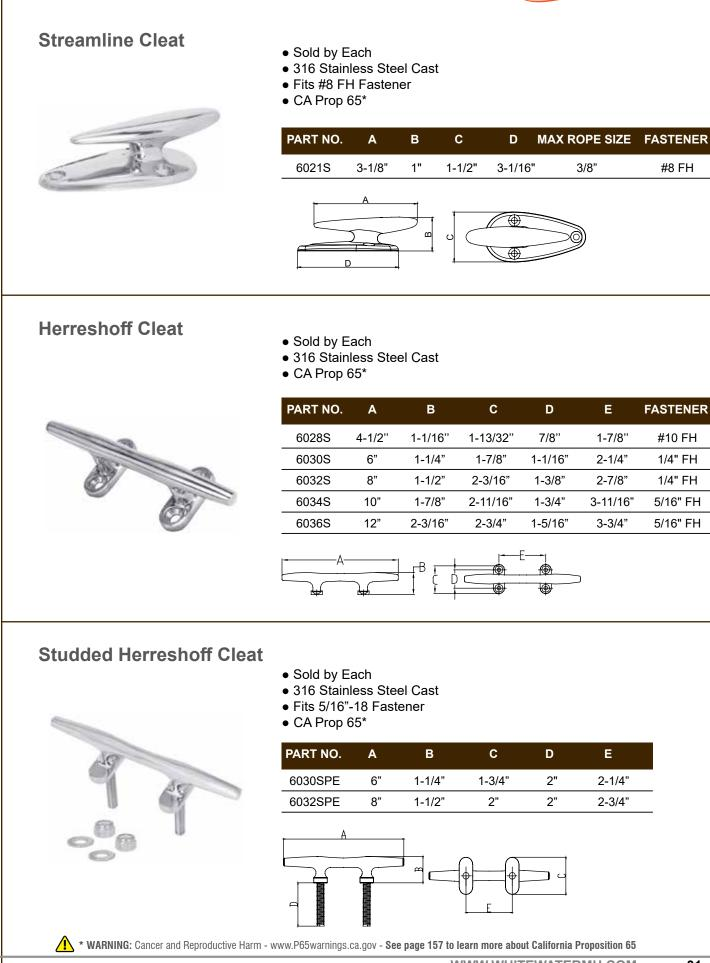
- Sold by Each
- 316 Stainless Steel Cast
- CA Prop 65\*



\* WARNING: Cancer and Reproductive Harm - www.P65warnings.ca.gov - See page 157 to learn more about California Proposition 65

LADDERS





**CLEATS** 

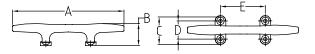


### **Heavy Duty Herreshoff Cleat**

- Sold by Each
- 316 Stainless Steel Cast
- CA Prop 65\*



PART NO.	Α	В	С	D	E	FASTENER
6037S	8"	2"	2-9/16"	1-3/4"	3-5/16"	1/4" FH
6038S	10"	2-7/16"	2-7/8"	1-7/8"	3-3/4"	5/16" FH
6039S	12"	2-3/4"	3-1/2"	2-1/2"	4-3/4"	5/16" FH
6040S	15"	3-3/4"	3-7/8"	2-9/16"	4-27/32"	3/8" FH

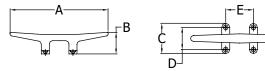


## **Mooring Cleat**

- Sold by Each
- 316 Stainless Steel Cast
- CA Prop 65\*



PART NO.	Α	В	С	D	Е	FASTENER
6044S	5-3/4"	1-1/4"	2-3/8"	1-5/8"	2"	1/4" FH
6046S	8"	1-5/8"	2-3/8"	1-5/8"	2-1/4"	1/4" FH
6048S	9-3/4"	1-3/4"	2-5/8"	1-3/4"	2-3/16"	1/4" FH





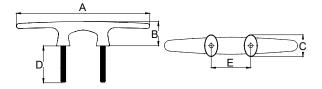
# Arch Cleat



Sold by Each

- 316 Stainless Steel Cast
- CA Prop 65\*

PART NO.	Α	В	С	D	E	FASTENER
6055S	6"	1-7/32"	15/16"	2"	2-1/4"	5/16"-18UNC
6056S	8"	1-7/16"	1-7/32"	2-5/8"	2-25/32"	7/16"-14UNC
6057S	10"	1-13/16"	1-11/16"	3"	3-5/8"	7/16"-14 NC
6058S	12"	2-5/32"	1-15/16"	4"	3-1/2"	7/16"-14UNC



## **Rub Plate for Arch Cleat**



- Sold by Each
- 316 Stainless Steel Cast
- CA Prop 65\*

PART NO.	Α	В	С
6055S-PLT	2-9/32"	6-7/16"	1-3/8"
6056S-PLT	2-13/16"	8-7/16"	1-21/32"
6057S-PLT	3-5/8"	10"	2-1/16"
6058S-PLT	3-9/16"	12"	2-11/32"
	B ⊕ C	0	

A

#### **Folding Cleat**

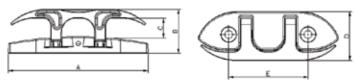




<ul> <li>Sold</li> </ul>	by Each
--------------------------	---------

- 316 Stainless Steel Cast
- CA Prop 65\*

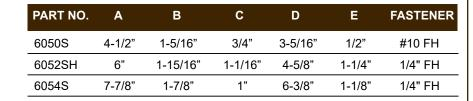
PART NO.	Α	В	С	D	E	FASTENER
53071S	4-1/2"	1-1/2"	11/16"	1-11/16"	2-3/4"	1/4" FH
53072S	6-1/8"	1-13/16"	7/8"	1-15/16"	3-3/4"	1/4" FH
53073S	8"	2-1/2"	1-3/16"	2-5/8"	4-13/16"	1/4" FH

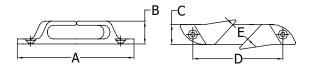




#### **Skene Angled Bow Chocks**

- Sold by Pair
- 316 Stainless Steel Cast
- CA Prop 65\*

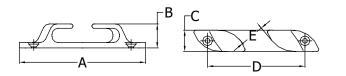




## **Angled Bow Chocks**

- Sold by Pair
- 316 Stainless Steel Cast
- CA Prop 65\*

PART NO.	Α	В	С	D	E	FASTENER
6060S	4-1/2"	1"	3/4"	3-5/16"	1/2"	#10 FH
6062S	6"	1-1/8"	1-1/16"	4-3/4"	1"	1/4" FH
6064S	9"	1-3/4"	1-5/8"	7-3/16"	1-1/4"	5/16" FH



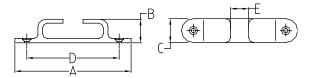
#### **Bow Chocks**



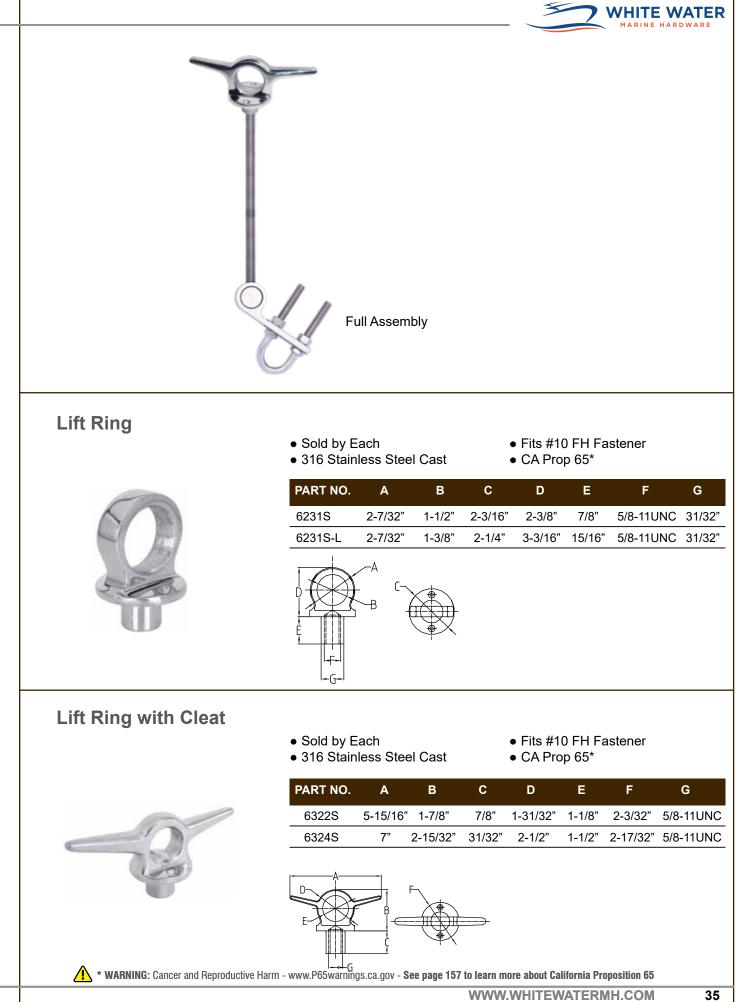
<ul> <li>Sold</li> </ul>	by	Pair
--------------------------	----	------

- 316 Stainless Steel Cast
- CA Prop 65\*

PART NO.	Α	В	С	D	E	FASTENER
6070S	5"	1-1/8"	15/16"	3-15/16"	1-1/8"	1/4" FH
6072SP	6"	1-1/8"	1-1/16"	4-3/4"	1-3/8"	1/4" FH
6074S	9"	1-3/4"	1-5/8"	7-3/16"	1-1/4"	5/16" FH







LIFT EYES & SLINGS

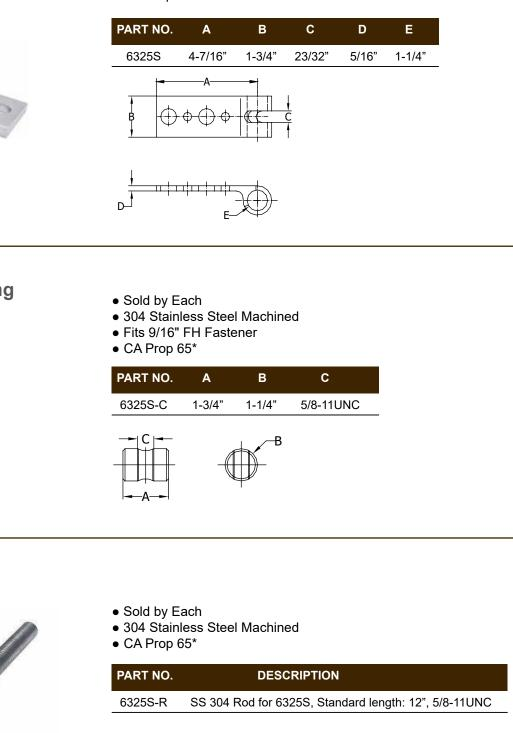


#### Sling





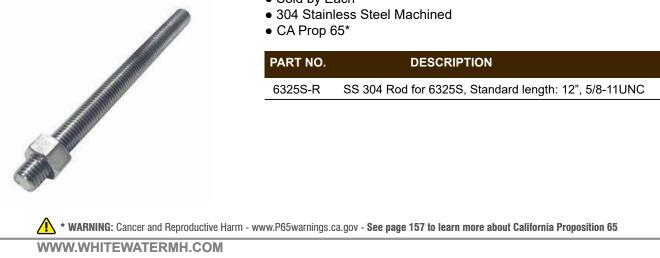
- 316 Stainless Steel Cast
- Fits 1/2" & 3/8" FH Fastener
- CA Prop 65\*



#### **Cross Bar for Sling**

Lift Rod Only







#### **Bow Eye**

- Sold by Each
- 304 Stainless Steel Bent and Threaded
- CA Prop 65\*

	A THE
C	
-	

PART NO.	Α	В	С	D	BOW PLATE	FASTENER
7846S-B	3/8"	3"	1-1/2"	1-1/2"	2	3/8"
7848S-B	3/8"	3-3/4"	2-1/4"	1-1/2"	2	3/8"
7850S-B	3/8"	4-1/2"	3"	1-1/2"	2	3/8"
7852S-B	1/2"	5-1/4"	3-1/2"	1-7/8"	2	1/2"
7863S-B	1/2"	4-1/2"	2-3/4"	1-7/8"	2	1/2"
7864S-B	1/2"	4-3/4"	3"	1-7/8"	2	1/2"
7854S-B	1/2"	5-7/8"	3-7/8"	1-7/8"	2	1/2"
7856S-B	1/2"	6-1/2"	4-3/8"	1-7/8"	2	1/2"
7858S-B	1/2"	7"	5-1/4"	1-7/8"	2	1/2"
A						

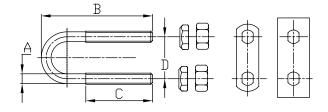
We advise a working load of 1,000 lbs for 3/8" stock diameter and 2,000 lbs for 1/2" stock diameter. Please note for ABYC H-40 section 40.7.1.3 "A bow eye intended for the use of trailering or being towed (e.g., a tender), shall be able to accommodate a direct tension pull, in the forward direction, of one half of the boat weight."

#### **Stern Eye**

- Sold by Each
- 304 Stainless Steel Bent and Threaded
- CA Prop 65\*



PART NO.	Α	В	С	D	BOW PLATE	STERN PLATE	FASTENER
7848S-S	3/8"	3-3/4"	2-1/4"	1-1/2"	1	1	3/8"
7850S-S	3/8"	4-1/2"	3"	1-1/2"	1	1	3/8"
7852S-S	1/2"	5-1/4"	3-1/2"	1-7/8"	1	1	1/2"
7861S-S	1/2"	3-3/4"	2"	1-7/8"	1	1	1/2"
7864S-S	1/2"	4-3/4"	3"	1-7/8"	1	1	1/2"
7867S-S	5/8"	8"	5-1/2"	1-7/8"	1	1	5/8"



We advise a working load of 1,000 lbs for 3/8" stock diameter and 2,000 lbs for 1/2" stock diameter. Please note for ABYC H-40 section 40.7.1.3 "A bow eye intended for the use of trailering or being towed (e.g., a tender), shall be able to accommodate a direct tension pull, in the forward direction, of one half of the boat weight."

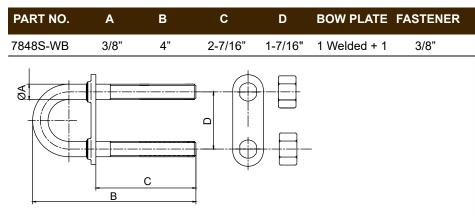


## Welded Bow Eye





- Sold by Each
- 304 Stainless Steel Bent and Welded
- CA Prop 65\*



We advise a working load of 1,000 lbs for 3/8" stock diameter and 2,000 lbs for 1/2" stock diameter. Please note for ABYC H-40 section 40.7.1.3 "A bow eye intended for the use of trailering or being towed (e.g., a tender), shall be able to accommodate a direct tension pull, in the forward direction, of one half of the boat weight."

#### **Transom Mount Ski Tow**

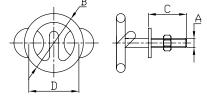




•	Solo	d by	Each
---	------	------	------

- 304 Stainless Steel Bent and Threaded
- CA Prop 65\*

PART NO.	Α	В	С	D
7767S	3/8"	2-1/2"	1-1/2"	2-1/8"
7767SPE	3/8"	2-1/2"	To Be Welded On Tubing	2-1/8"
7768S	3/8"	2-1/2"	2"	2-1/8"
7769S	3/8"	3"	2"	2-5/8"
7772S	1/2"	3-1/2"	3-1/2"	3"



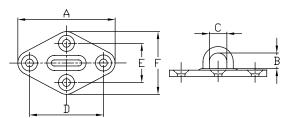


# **Diamond Pad Eyes**

- Sold by Each
- 304 Stainless Steel Stamped
- CA Prop 65\*



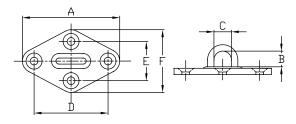
PART NO.	Α	В	С	D	Ε	F	FASTENER
02321S	2-5/16"	1/2"	7/16"	1-13/16"	1-15/16"	1-7/16"	#8 FH
02322S	2-3/8"	9/16"	1"	2"	1"	1-9/16"	#10 FH
02323S	3-1/8"	11/16"	7/8"	2-1/2"	1-3/16"	2"	#12 FH



# **Diamond Pad Eyes**

- Sold by Each
- 316 Stainless Steel Cast
- Fits 1/4" FH Fastener
- CA Prop 65\*

PART NO.	Α	В	С	D	Е	F
6330S	3-1/8"	7/16"	3/4"	2-3/8"	1-1/4"	2"
6332S	3-1/2"	1/2"	7/8"	2-5/8"	1-3/8"	2-3/16"
6334S	4"	5/8"	1"	3-1/16"	1-19/32"	2-3/8"





\* WARNING: Cancer and Reproductive Harm - www.P65warnings.ca.gov - See page 157 to learn more about California Proposition 65

39

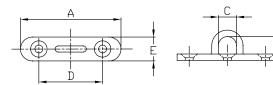


# **Oblong Pad Eyes**

- Sold by Each
- 304 Stainless Steel Stamped
- Fits #10 FH Fastener
- CA Prop 65\*



PART NO.	Α	В	С	D	E	
02341S	1-3/4"	1/2"	11/16"	1-1/4"	9/16"	
02342S	2-3/8"	9/16"	15/16"	1-3/4"	13/16"	
02343S	3-1/8"	11/16"	1-3/16"	1-3/8"	1"	



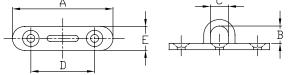
## **Oblong Pad Eyes**



<ul> <li>Sold b</li> </ul>	by Each
----------------------------	---------

- 316 Stainless Steel Cast
- CA Prop 65\*

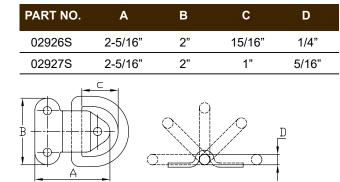
PART NO.	Α	В	С	D	E	FASTENER
6340S	2-15/16"	1/2"	5/8"	2-1/8"	7/8"	1/4" FH
6342S	3-1/2"	5/8"	3/4"	2-5/8"	1-1/4"	5/16" FH
6344S	4"	3/4"	7/8"	3"	1-3/8"	5/16" FH
A		Ļ	- C	-		



# **Folding Pad Eyes**

- Sold by Each
- 304 Stainless Steel Stamped
- Fits 1/4" FH Fastener
- CA Prop 65\*





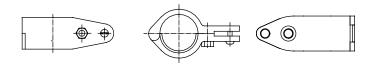


## **Take-Apart Jaw Slide**

- Sold by Each
- 316 Stainless Steel Cast
- CA Prop 65\*



PART NO.	FOR RAIL	W/PLATE, FOR RAIL	PLATE THICKNESS
6800S	1"	7/8"	1/16"
6802S	1-1/4"	1-1/8"	1/16"

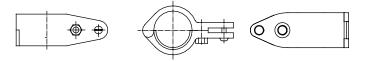


#### **Hinged Jaw Slide**

- Sold by Each
- 316 Stainless Steel Cast
- CA Prop 65\*



PART NO.	FOR RAIL	W/PLATE, FOR RAIL	PLATE THICKNESS
6802SH	1-1/4"	1-1/8"	1/16"
6804SH	1-1/2"	1-3/8"	3/32"

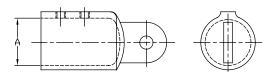


## Heavy Duty Top Cap

- Sold by Each
- 316 Stainless Steel Cast
- CA Prop 65\*



PART NO.	DESCRIPTION	SET SCREW	Α
6810SEU	Тор сар	Two	7/8"
6811SEU	Тор сар	Two	1"
6818SEU	Тор сар	Two	1-1/4"





#### Jaw Slide

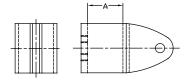


6816SEU

,	Sold	bv	Each	
	oola	Ny	Luon	

- 316 Stainless Steel Cast
- CA Prop 65\*

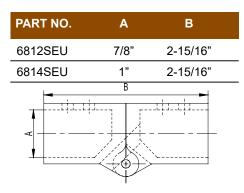
PART NO.	DESCRIPTION	SET SCREW	Α
6815SEU	Jaw slide w/bolt	Two	7/8"
6816SEU	Jaw slide w/bolt	Two	1"
6819SEU	Jaw slide w/bolt	Two	1-1/4"



#### **Tube Connector**



- Sold by Each
- 316 Stainless Steel Cast
- CA Prop 65\*



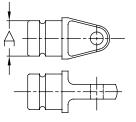
# Top Insert

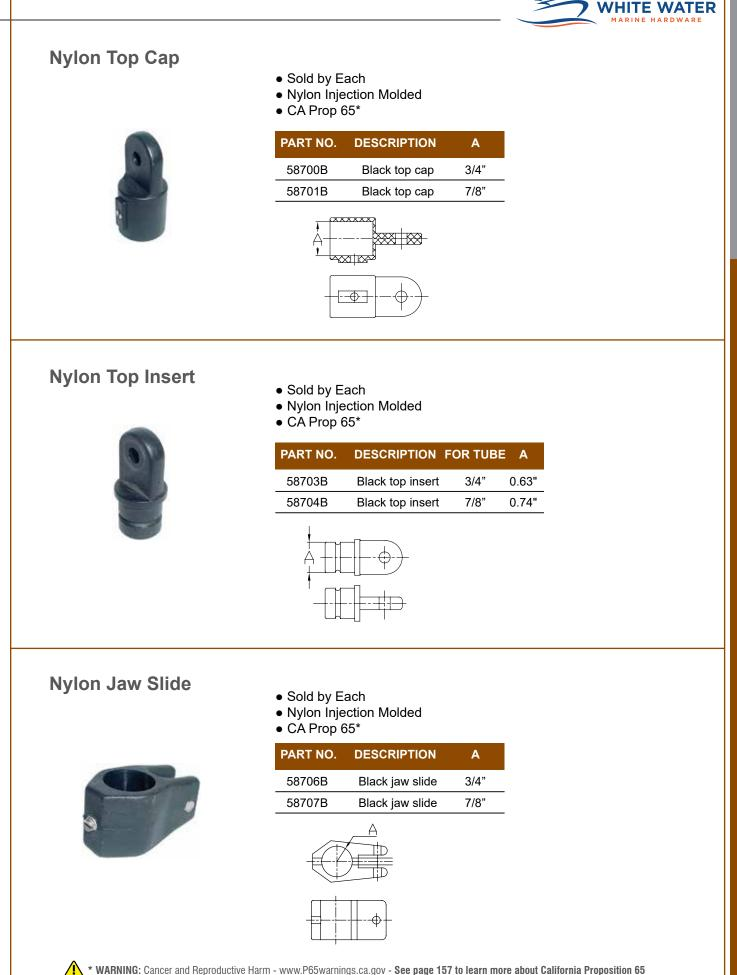


#### • Sold by Each

- 316 Stainless Steel Cast
- CA Prop 65\*

PART NO.	DESCRIPTION	FOR TUBE	Α
6820S	Top insert	3/4"	0.63"
6821S	Top insert	7/8"	0.74"
6822S	Top insert	1"	0.83"





**CANVAS TOP FITTINGS AND ACCESSORIES** 

43



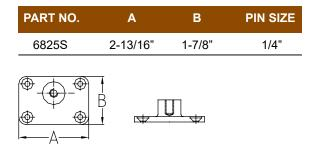
## Heavy Duty Side Mount Deck Hinge

- Sold by Each
- 316 Stainless Steel Cast
- Fits 1/4" FH Fastener
- CA Prop 65\*

Sold by Each

316 Stainless Steel Cast Fits #10 FH Fastener





## Deck Hinge 90°



• CA Prop 65*			
PART NO.	Α	В	PIN SIZE
6828S	2-1/4"	3/4"	1/4"
		<u>_</u>  ↓	

## Deck Hinge with Removable Pin 90°



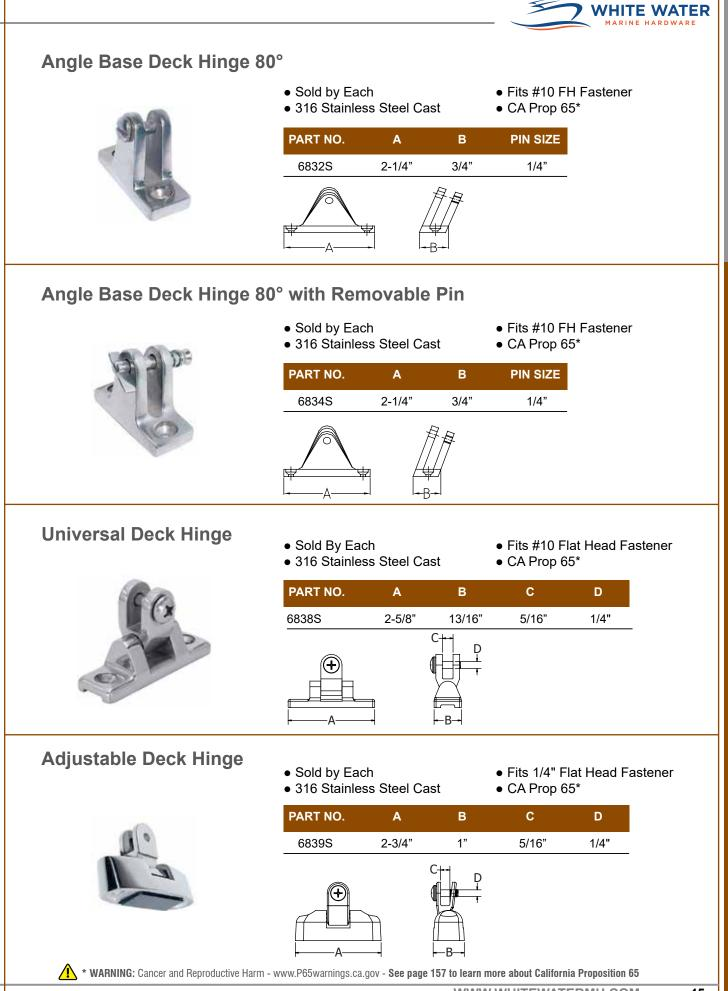
#### Sold by Each

- 316 Stainless Steel Cast
- CA Prop 65\*

PART NO.	Α	В	PIN SIZE	FASTENER
6830S	2-1/4"	3/4"	1/4"	#10 FH ea
6830S-PIN	Removable pin only		only	



ГВ	d	ţ,		
	\$ ĨIJ		•	
	1		Removable	pin




**CANVAS TOP FITTINGS AND ACCESSORIES** 



## **Toggle Pin with Lanyard**

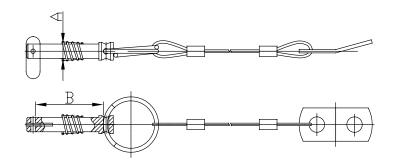






- Sold by Each
- 304 Stainless Steel Machined
- CA Prop 65\*

PART NO.	DESCRIPTION	Α	В
56090T	Toggle pin only	1/4"	3/4"
56090T-LT	Pin with 6" lanyard TAB	1/4"	3/4"
56090T-LE	Pin with 6" lanyard EYE	1/4"	3/4"

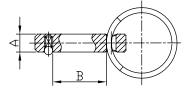


#### **Quick Release Pin**

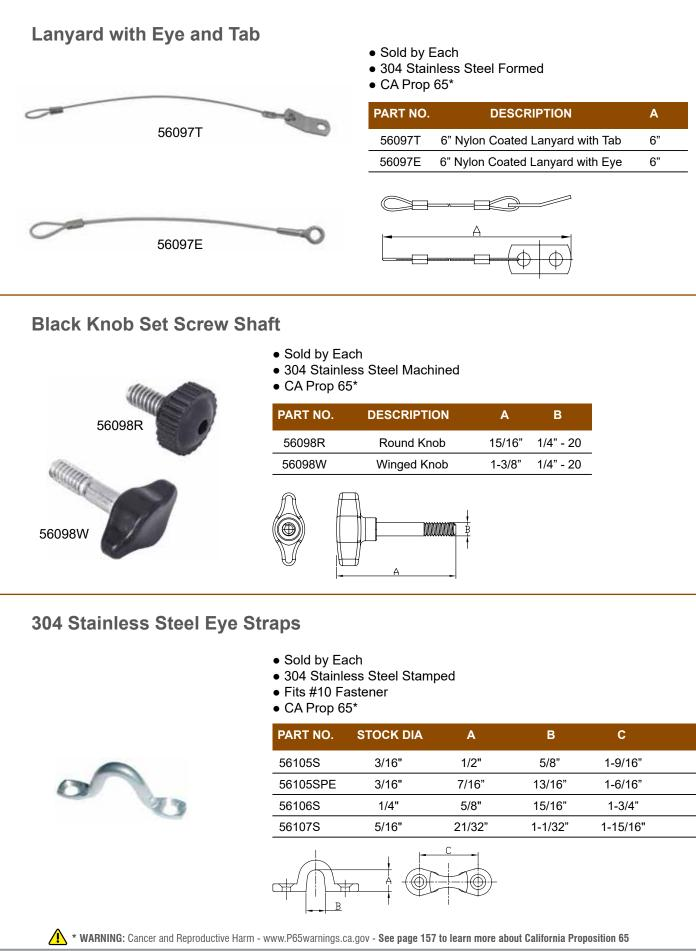


- Sold by Each
- 304 Stainless Steel Machined
- CA Prop 65\*

PART NO.	DESCRIPTION	Α	В
56093P	Quick release pin only	1/4"	3/4"
56094P	Quick release pin only	1/4"	7/8"
56095P	Quick release pin only	1/4"	1"









## **Boat Cover Support Poles**





3-in-1 Adjustable

- Sold by Each
- Aluminum Extrusion
- 3-In-1 with a male canvas snap, a grommet tip, and a standard end cap
- Prolong the life of your boat cover by preventing water pockets
- Use knobs to adjust to desired height
- CA Prop 65\*

PART NO.	DIMENSION
56110AP	Adjusts from 28" to 55"
56111AP	Adjusts from 40" to 70"







#### **Round Rail Base**



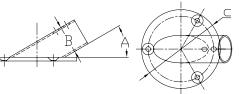


Sold by Each316 Stainless Steel Cast

• CA Prop 65\*

• CA Prop 65\*

PART NO.	ANGLE	В	С	FASTENER
6840S	30°	7/8"	2-1/2"	#10 FH
6841S	45°	7/8"	2-1/2"	#10 FH
6842S	60°	7/8"	2-1/2"	#12 FH
6843S	90°	7/8"	2-1/2"	#12 FH
PART NO.	ANGLE	В	С	FASTENER
6845S	30°	1"	2-3/4"	1/4" FH
6846S	45°	1"	2-3/4"	1/4" FH
6847S	60°	1"	2-3/4"	1/4" FH
6848S	90°	1"	2-3/4"	1/4" FH
PART NO.	ANGLE	В	С	FASTENER
6849S	90°	1-1/4"	3"	1/4" FH



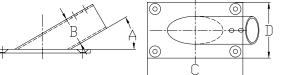
Sold by Each316 Stainless Steel Cast

## **Rectangular Rail Base**





PART NO.	ANGLE	В	С	D	FASTENER
6850S	30°	7/8"	3"	1-3/4"	#12 FH
6851S	45°	7/8"	3"	1-3/4"	#12 FH
6852S	60°	7/8"	3"	1-3/4"	#10 FH
6853S	90°	7/8"	3"	1-3/4"	#12 FH
PART NO.	ANGLE	В	С	D	FASTENER
6855S	30°	1"	3-1/2"	1-7/8"	1/4" FH
6856S	45°	1"	3-1/2"	1-7/8"	1/4" FH
6857S	60°	1"	3-1/2"	1-7/8"	1/4" FH
6858S	90°	1"	3-1/2"	1-7/8"	1/4" FH
PART NO.	ANGLE	В	С	D	FASTENER
6859S	90°	1-1/4"	3-1/4"	1-7/8"	1/4" FH
	61				



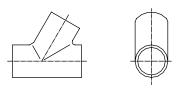


# Handrail Tee Angled



- Sold by Each
- 316 Stainless Steel Cast
- CA Prop 65\*

PART NO.	ANGLE	TUBE O.D.
6870S	60°	7/8"
6871S	60°	1"



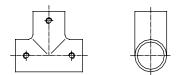
#### Handrail Tee



<ul> <li>Sold I</li> </ul>	by Each
----------------------------	---------

- 316 Stainless Steel Cast
- CA Prop 65\*

PART NO.	ANGLE	TUBE O.D.
6872S	90°	7/8"
6873S	90°	1"
6874S	90°	1-1/4"



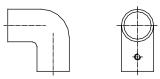
## 2-Way Handrail Elbow



•	Sold	bv	Each
•	00.0	Ν,	Lusii

- 316 Stainless Steel Cast
- CA Prop 65\*

PART NO.	ANGLE	TUBE O.D.
6876S	90°	7/8"
6877S	90°	1"
6880S	90°	1-1/4"





# 3-Way Handrail Elbow



•	Sold	by	Each
---	------	----	------

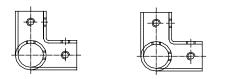
- 316 Stainless Steel Cast
- CA Prop 65\*

• Sold by Each

• CA Prop 65\*

• 316 Stainless Steel Cast

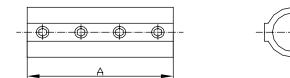
PART NO.	ANGLE	TUBE O.D.
6878S	90°	7/8"
6879S	90°	1"



## Heavy Duty Tube Connector



PART NO.	А	TUBE O.D.
6895S	3"	7/8"
6896S	3"	1"





## **Stainless Steel 316 Handrail Stanchions**

- Sold by Each
- 316 Stainless Steel Cast

120°

120°

60°

60°

60°

60°

- Uses 1/4"-28 set screw for rail installation.
- Each base is pre-drilled with two countersunk holes for #10 screws
- Port-side Stanchions (-P) have set screws on the left side of bushing

ANGLE POSITION SET SCREWS

ANGLE POSITION SET SCREWS

Center

Center

Center

Center

Forward

Forward

• Starboard Stanchions (-S) have set screws on the right side of bushing

N/A

N/A

N/A

Left Hand

**Right Hand** 

N/A

В

1-13/16"

2-3/16"

В

1-13/16"

1-13/16"

1-13/16"

2-3/16"

7/8"

1"

7/8"

7/8"

7/8"

1"

FASTENER

#10 FH

#10 FH

FASTENER

#10 FH

#10 FH

#10 FH

1/4" FH

• CA Prop 65\*

PART NO.

6862S

6867S

PART NO.

6861S-P

6861S-S

6866S

RAIL

6861S

RAIL



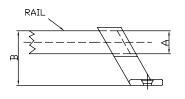
6862S




6861S-P



PART NO. ANGLE POSITION SET SCREWS FASTENER В 6860S 60° N/A 7/8" 1-13/16" Aft #12 FH 6860S-P 60° Aft Left Hand 7/8" 1-13/16" #12 FH 6860S-S 60° Aft **Right Hand** 7/8" 1-13/16" #12 FH 6865S 60° Aft N/A 1" 2-3/16" 1/4" FH





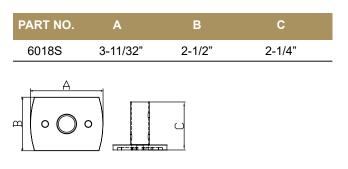




## **Cast Stanchion Base**



- Sold by Each
- 316 Stainless Steel Cast
- Stainless Steel Base for 6015S, 6017SR, 6017SL
- Fits 1/4" Stud, 2-1/2" Length Fastener
- CA Prop 65\*

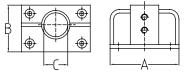


#### **Cast Stanchion Base**



- Sold by Each
- 316 Stainless Steel Cast
- Stainless Steel Base for all the stanchions with 1" O.D. tube
- Fits 1/4" FH Fastener
- Square deck plate, double baled
- CA Prop 65\*

PART NO.	ANGLE	Α	В	С
6020S	15°	3-7/16"	3"	1"



#### **Heavy Duty Stanchion Cap**

- Sold by Each
- 316 Stainless Steel Cast
- CA Prop 65\*

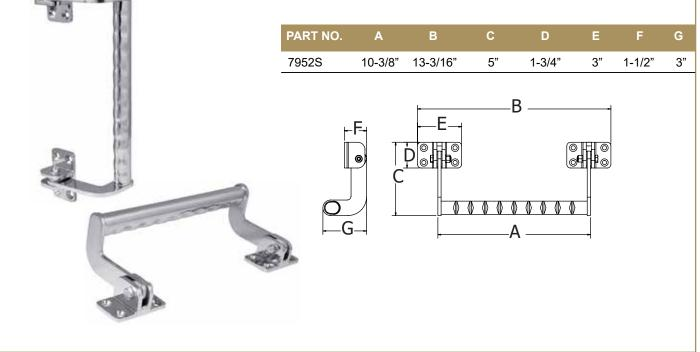


PART NO.	Α	TUBE O.D.	
6897S	5/16"	1"	
A			



## Top Mounted Folding Grab Rail

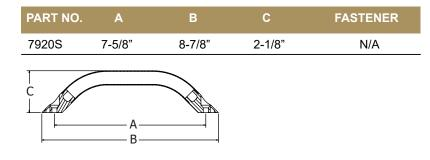
- Sold by Each
- 316 Stainless Steel Tubing and Cast Ends
- CA Prop 65\*



## **Top Mounted Grab Rail**



- Sold by Each
- 316 Stainless Steel Tubing and Cast Ends
- 1" x 3/4" Oval Tubing
- Fits 1/4" Oval Head Fastener
- 45° Terminal Angle
- CA Prop 65\*



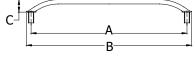


## **Oval Grab Rail**



- Sold by Each
- 304 Stainless Steel Tubing
- 45° Terminal Angle
- Stud 5/16"-18, Stud Length 1-7/8"
- 1" x 3/4" Tube
- CA Prop 65\*

PART NO.	А	В	С	FASTENER
7868S	6"	6-3/4"	2-1/8"	5/16"-18
7870S	10-3/4"	12"	2-1/8"	5/16"-18
7872S	16"	17-1/4"	2-1/8"	5/16"-18
7873S	16-3/4"	18"	2-1/8"	5/16"-18
7875S	22-3/4"	24"	2-1/8"	5/16"-18
7878S	34-3/4"	36"	2-1/8"	5/16"-18
+				

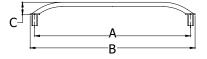


# Angled Grab Rail



- Sold by Each
- 304 Stainless Steel Tubing
- 45° Terminal Angle
- Stud 5/16"-18, Stud Length 1-3/8"
- 7/8" Tube
- CA Prop 65\*

PART NO.	Α	В	С	FASTENER
7882S	8"	9-1/4"	2-1/2"	5/16"-18
7884S	11"	12-1/4"	2-1/2"	5/16"-18
7886S	13"	14-1/4"	2-1/2"	5/16"-18
7888S	17"	18-1/4"	2-1/2"	5/16"-18
7889S	24"	25-1/4"	2-1/2"	5/16"-18

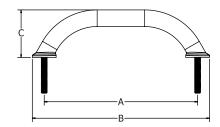


**Angled Grab Rail** 




- Sold by Each
- 316 Stainless Steel Tubing
- 45° Terminal Angle
- Stud 5/16"-18, Stud Length 1-3/8"
- 7/8" Tube
- CA Prop 65\*

PART NO.	Α	В	С	FASTENER
7904S	8-1/16"	9-5/16"	2-1/2"	5/16-18"





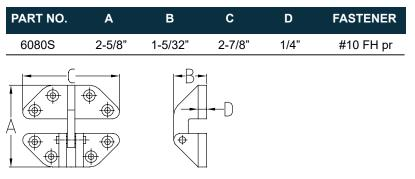




#### Hatch Hinge



- Sold by Pair
- 316 Stainless Steel Cast
- Quick-release Pin For Easy Separation
- CA Prop 65\*



## Angle Base Hatch Hinge

- Sold by Pair
- 316 Stainless Steel Cast
- Quick-release Pin For Easy Separation

В

С

D

1/4"

FASTENER

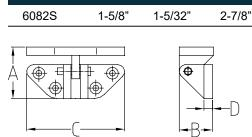
#10 FH pr

Α

• CA Prop 65\*

PART NO.





# Long Reach Hatch Hinge

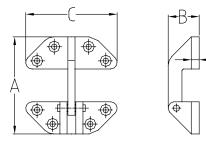
- Sold by Pair
- 316 Stainless Steel Cast
- CA Prop 65\*



PART NO.	Α	В	С	D	FASTENER
6084S	3-5/8"	1-5/32"	2-7/8"	1/4"	#10 FH pr
6084SPE	3-5/8"	1-5/32"	2-7/8"	1/4"	1/4" FH pr

The groove of 6084SPE is 3/32" wider than 6084S to accommodate

for powder coating thickness.



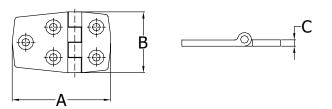


## **Cast Short Side Door Hinge**



- Sold by Pair
- 316 Stainless Steel Cast
- CA Prop 65\*

PART NO.	Α	В	С	FASTENER
6104S	2-3/8"	1-1/2"	3/16"	#10 FH
6106S	2-7/8"	1-1/2"	3/16"	#10 FH
6106S	2-7/8"	1-1/2"	3/16"	#10 F



#### **Stamped Short Side Door Hinge**



- Sold by Pair
- 304 Stainless Steel Stamped
- CA Prop 65\*

PART NO.	Α	В	C	FASTENER
7722ES	2-1/4"	1-7/16"	1/16"	#12 FH
	<b>(</b>	] ₿		C

#### **Stamped Door Hinge**



#### Sold by Each

- 304 Stainless Steel Stamped
- CA Prop 65\*

PART NO.	Α	В	C FAS	STENER
7711ES	2-1/2"	1-1/2"	25/32" #	12 FH



## **Dive Door Hinge**





- 304 Stainless Steel Formed
- CA Prop 65\*

PART NO.	Α	В	С	D	FASTENER
6107S	10"	10"	3/16"	7-1/2"	5/16" FH
		— В 🖛			

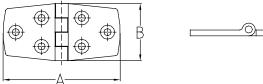
## **Cast Door Hinge**

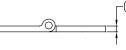


#### Sold by Each

- 316 Stainless Steel Cast
- CA Prop 65\*

PART NO.	Α	В	C FAS	TENER
6108S	3"	1-1/2"	3/16" #1	10 FH
6110S	4-1/8"	1-1/2"	3/16" #1	10 FH





## **Stamped Door Hinge**

- Sold by Pair
- 304 Stainless Steel Stamped
- CA Prop 65\*

PART NO.	А	В	С	FASTENER	
7719ES	3"	1-7/16"	1/16"	#12 FH	
		B		Ø	

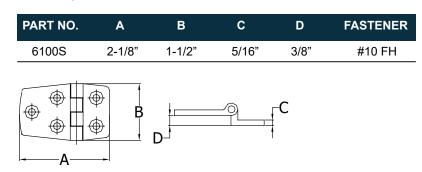


# **Offset Hinge**



• Sold by Pair

- 316 Stainless Steel Cast
- CA Prop 65\*

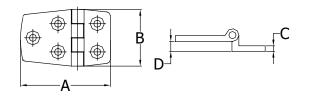


#### **Stamped Offset Hinge**



- Sold by Pair
- 304 Stainless Steel Stamped
- CA Prop 65\*

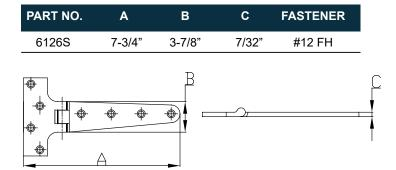
PART NO.	Α	В	С	D	FASTENER
7723ES	2-5/8"	1-7/16"	1/16"	3/4"	#12 FH
7724ES	2-5/8"	1-7/16"	1/16"	5/8"	#12 FH
7725ES	2-5/8"	1-7/16"	1/16"	1/2"	#12 FH



#### **T-Hinge**



- Sold by Pair
- 316 Stainless Steel Cast
- CA Prop 65\*



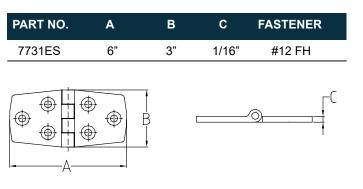


### Locker Hinge





- Sold by Pair
- 304 Stainless Steel Stamped
- CA Prop 65\*



#### **Round Hinges**

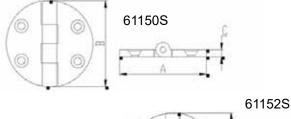
61150S



Sold by Each316 Stainless Steel Cast

• CA Prop 65\*

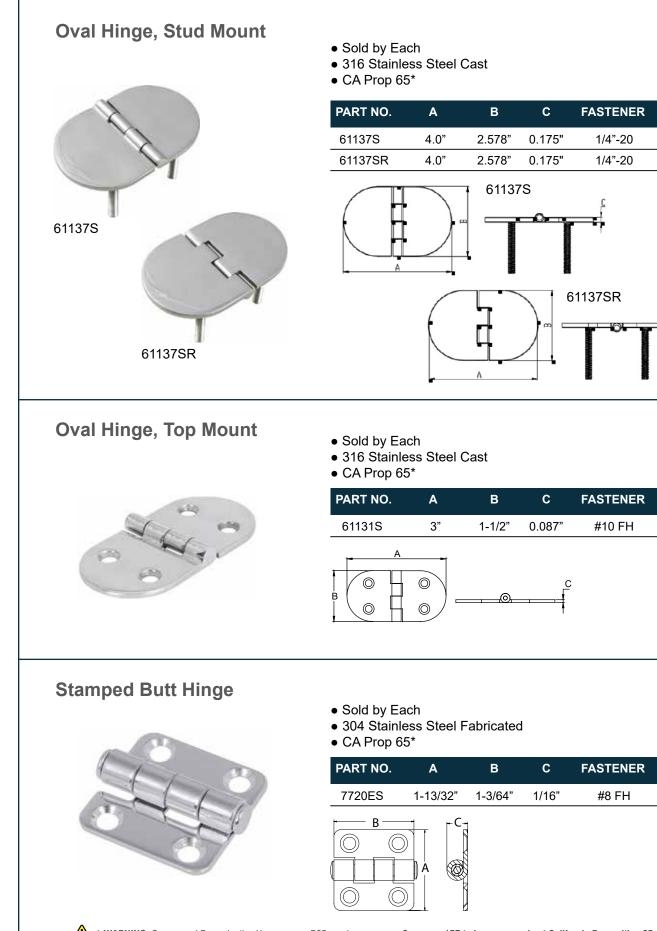
PART NO.	Α	В	С	FASTENER
61150S	2.45"	2.45"	0.2"	10-24 UNC
61152S	2.45"	2.45"	0.2"	10-24 UNC



61152S







\* WARNING: Cancer and Reproductive Harm - www.P65warnings.ca.gov - See page 157 to learn more about California Proposition 65

63



## **Butt Hinge**



PART NO.	Α	В	С	FASTENER
6114S	1-1/2"	1-1/2"	3/16"	#12 FH
6116S	2"	2"	3/16"	#12 FH
	Ф В С		_C ₹	

## Butt Hinge, Narrow / Piano Hinge



Sold by Each

• Sold by Pair

CA Prop 65\*

• 316 Stainless Steel Cast

- 316 Stainless Steel Cast
- CA Prop 65\*

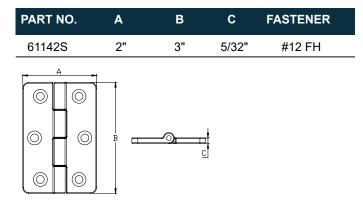
PART NO.	Α	В	С	FASTENER
61141S	1-1/2"	5"	3/32"	#10 FH
	B			

#### **Butt Hinge**





- 316 Stainless Steel Stamped
- CA Prop 65\*





### Large Butt Hinge



- Sold by Each
- 316 Stainless Steel Cast
- CA Prop 65\*

PART NO.	Α	В	С	FASTENER
6117S	4"	4"	5/32"	1/4" FH
6118S	5"	5"	5/32"	1/4" FH
		<u> </u>	=f <sup>c</sup>	

#### Large Crescent Butt Hinge



- Sold by Each
- 316 Stainless Steel Cast
- CA Prop 65\*


Sold by Each

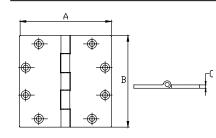
• 316 Stainless Steel Cast

PART NO.	Α	В	С	FASTENER
6117CS	4"	4"	5/32"	1/4" FH
B O O O O O O O O O O O O O		<u></u>	C T	

#### **Flush Mount Butt Hinge**



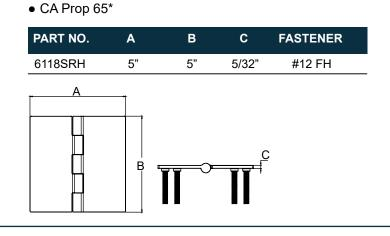






## **Flush Mount Studded Butt Hinge**





## Large Butt Hinge



• Sold by Each 316 Stainless Steel Cast

Sold by Each

• 316 Stainless Steel Cast

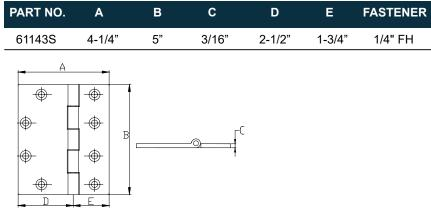
- CA Prop 65\*

PART NO.	Α	В	С	FASTENER
6119S	6"	6"	3/16"	1/4" FH

# **Short Side Butt Hinge**



- Sold by Each
- 316 Stainless Steel Cast
- CA Prop 65\*



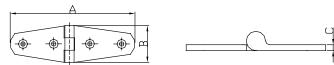


## **Strap Hinge**



- Sold by Pair
- 316 Stainless Steel Cast
- CA Prop 65\*

PART NO.	Α	В	С	FASTENER
6120S	4-1/16"	1-1/16"	3/16"	#12 FH
6121S	5-1/4"	1-1/16"	3/16"	#10 FH
6122S	6-1/4"	1-1/16"	3/16"	#10 FH



#### **Strap Hinge**



- Sold by Pair
- 304 Stainless Steel Stamped
- CA Prop 65\*

PART NO.	А	В	С	FASTENER
7728ES	5-5/8"	1-1/2"	1/16"	#12 FH
7729ES	4"	1-3/32"	1/16"	#12 FH
0				С Ф. Г.

#### **Strap Hinge**



- Sold by Pair
- 304 Stainless Steel Stamped
- CA Prop 65\*

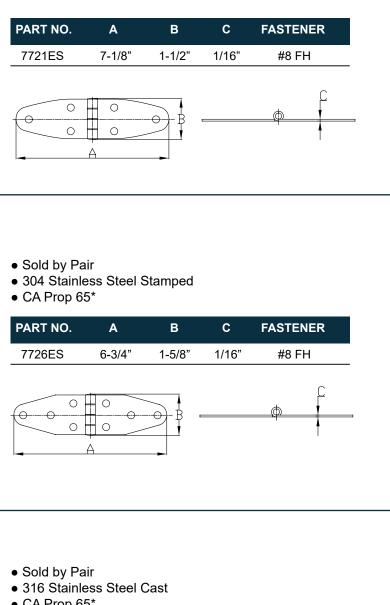
PART NO.	Α	В	С	FASTENER
7727ES	7-1/8"	1-5/8"	1/16"	#12 FH
000		B		ф. Г.



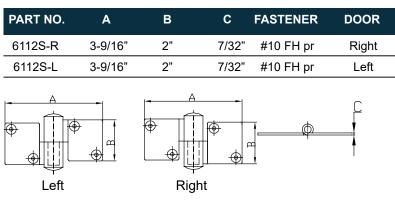
## **Flush Mount Strap Hinge**



- Sold by Pair
- 304 Stainless Steel Stamped
- CA Prop 65\*



• CA Prop 65\*



\* WARNING: Cancer and Reproductive Harm - www.P65warnings.ca.gov - See page 157 to learn more about California Proposition 65

# **Flush Mount Strap Hinge**





**Take Apart Hinge** 



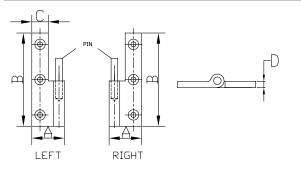
#### **Take Apart Hinge**



#### Sold by Pair

- 316 Stainless Steel Cast
- Teflon Washers
- CA Prop 65\*

PART NO.	Α	В	С	D	FASTENER	DOOR
2030HS-L	1"	1-1/2"	1/2"	3/32"	#8 FH	Left
2030HS-R	1"	1-1/2"	1/2"	3/32"	#8 FH	Right
2034HS-L	1"	2-3/4"	1/2"	3/32"	#8 FH	Left
2034HS-R	1"	2-3/4"	1/2"	3/32"	#8 FH	Right



## **Bi-Fold Door Hinge**



#### • Sold by Pair

- 304 Stainless Steel Stamped
- CA Prop 65\*

PART NO.	Α	В	C FASTENER
07435ES	3-7/16"	2"	1/16" 1/4" FH
	1	_	

# 

## Flush Mount Double Pin Hinge

- Sold by Pair
  304 Stainless Steel Stamped
  - CA Prop 65\*

PART NO.	А	В	С	FASTENER
7712ES	2-13/16"	1-9/16"	1/16"	#12 FH

WWW.WHITEWATERMH.COM



Δ

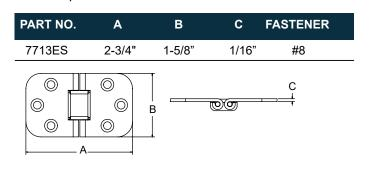


## Flush Mount Double Pin Hinge





- 304 Stainless Steel Stamped
- CA Prop 65\*

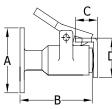


## **Cushioned Door Holder**

- Sold by Each
- 316 Stainless Steel Cast
- Fits #6 FH Fastener
- CA Prop 65\*



PART NO.	Α	В	С	D	
2400SS	2"	2-1/2"	1-7/8"	7/8"	
2402SS	2"	4"	1-7/8"	7/8"	



## Cushioned Door Holder – 90 Degree

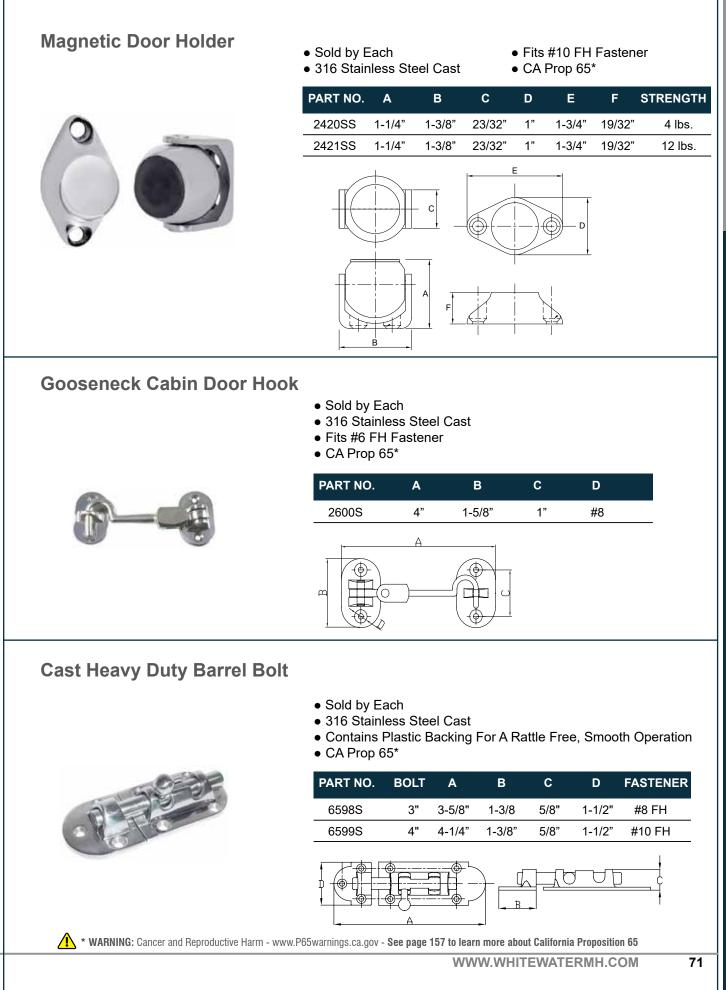
- Sold by Each
- 316 Stainless Steel Cast
- Fits #6 FH Fastener
- CA Prop 65\*



PART NO.	Α	В	С	D	Е
2406SS	2"	3-3/4"	3/4"	1-3/16"	1/1/4"



DOOR & CABINET HARDWARE, AND BRACKETS

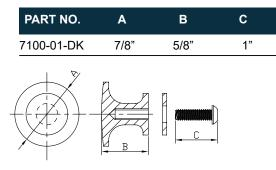




#### **Drawer Knob**



- Sold by Each
- 304 Stainless Steel Stamped
- Fits #10 FH Fastener
- CA Prop 65\*



#### **Swivel Hasp**



- Sold by Each
- 316 Stainless Steel Cast
- Fits #10 FH Fastener
- CA Prop 65\*

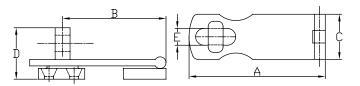
PART NO.	Α	В	С	D	Е
6500S	3"	2-1/4"	1"	1-1/8"	3/8"
	B		A		

#### **Swivel Hasp**



- Sold by Each
- 304 Stainless Steel Stamped
- CA Prop 65\*

PART NO.	Α	В	С	D	E	FASTENER
7750S	2-3/4"	1-7/8"	1"	7/8"	5/16"	#10 FH
7751S	3-3/4"	3"	1"	7/8"	5/16"	#8 FH



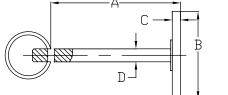


## Hatch Cover Pull



- Sold by Each
- 304 Stainless Steel Stamped
- Fits #6 FH Fastener
- CA Prop 65\*

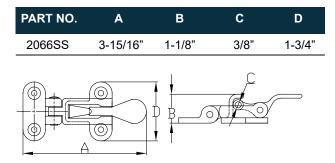




#### **Anti-Rattle Fastener**



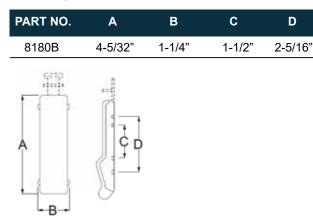
- Sold by Each
- 316 Stainless Steel Cast
- Fits #10 FH Fastener
- CA Prop 65\*



#### Soft Draw Latch



- Sold by Each
- Thermoplastic Elastomer, 304 Stainless Steel Fabricated
- CA Prop 65\*

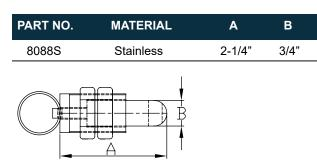




#### **Hatch Lock Fastener**



- Sold by Each
- 316 Stainless Steel Cast
- Fits #10 FH Fastener
- CA Prop 65\*



## **Square Ring Pull**



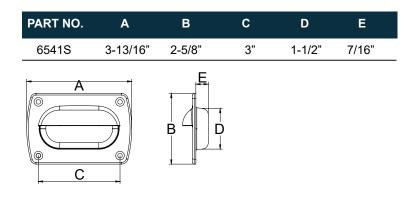
- Sold by Each
- 316 Stainless Steel Cast
- Fits #6 FH Fastener
- CA Prop 65\*

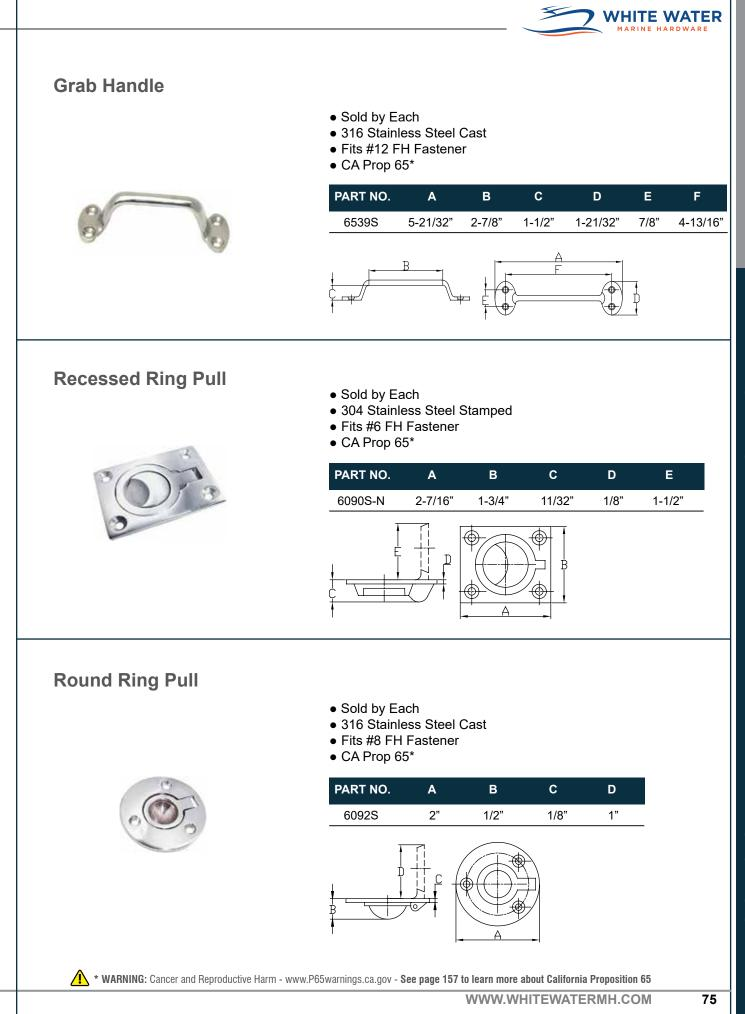
PART NO.	Α	В	С	D	E	
6090S	1-7/8"	1-1/2"	1/2"	3/16"	1"	
		A				

## Flush Drawer Pull



- Sold by Each
- 316 Stainless Steel Cast
- CA Prop 65\*





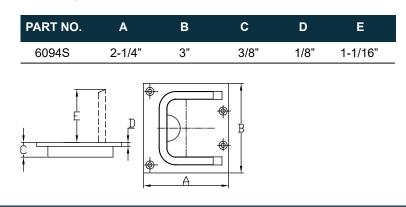
DOOR & CABINET HARDWARE, AND BRACKETS



## Lift Handle



- Sold by Each
- 316 Stainless Steel Cast
- Fits #8 FH Fastener
- CA Prop 65\*



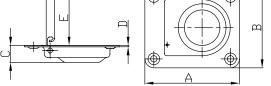
# Spring Loaded Ring Pull



<ul> <li>Sold</li> </ul>	by	Each
--------------------------	----	------

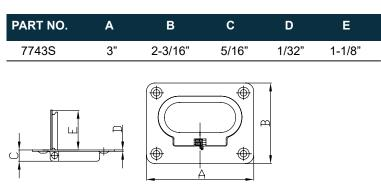
- 304 Stainless Steel Stamped
- CA Prop 65\*

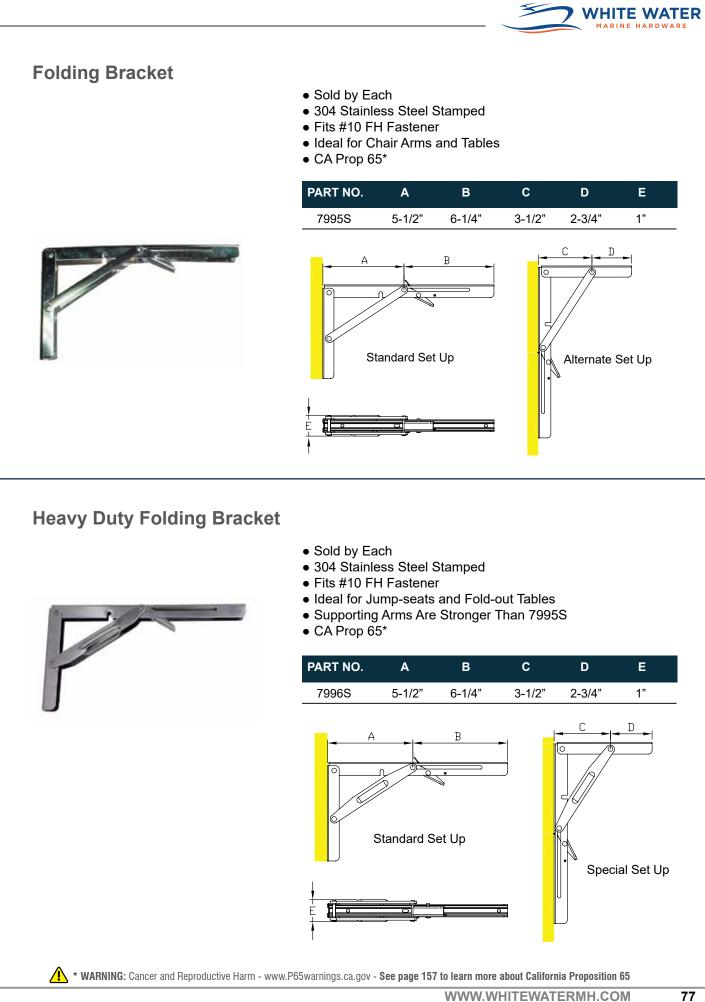
PART NO.	Α	В	С	D	E
7740S	2-9/16"	2-3/16"	7/16"	1/32"	1-1/2"
7742S	1-3/4"	1-1/2"	7/16"	1/32"	1"
5		<b>(</b>		1	



# Spring Loaded Flush Lift Handle

- Sold by Each
- 304 Stainless Steel Stamped
- CA Prop 65\*









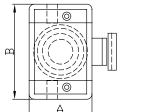
#### Man Ship Round Push Button Cabinet Latch



- Sold by Each
- Silver: Chrome-Plated Stainless Steel
- Gold: Titanium-Plated Stainless Steel
- Standard Door Thickness is 3/4" but can accommodate up to 1"
- Fits #10 FH Fastener
- CA Prop 65\*

Recommendations:

- For 1/2" door thickness, use 4 plates (7100-08)
- For 5/8" door thickness, use 2 plates (7100-08)
- For 3/4" door thickness, don't use any spare pieces
- For 7/8" door thickness, use 2 rings (7100-07)
- For 1" door thickness, use 4 rings (7100-07)





PART NO.	KNOB COLOR	Α	В	С	D	E	MAX DOOR THICKNESS	
7100S	Silver	1-1/2"	2-1/4"	7/8"	3/4"	1-1/8"	1"	
7100G	Gold	1-1/2"	2-1/4"	7/8"	3/4"	1-1/8"	1"	
7100-07	Plastic Ring, Thickness 0.021"							
7100-08		Plas	tic Plate,	Thickne	ess 0.0	33"		

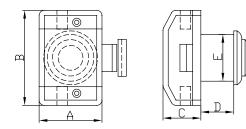
## Man Ship Square Push Button Cabinet Latch



- Sold by Each
- Silver: Chrome-Plated Stainless Steel
- Gold: Titanium-Plated Stainless Steel
- Standard Door Thickness is 3/4" but can accommodate up to 1"
- Fits #10 FH Fastener
- CA Prop 65\*

Recommendations:

- For 1/2" door thickness, use 4 plates (7100-08)
- For 5/8" door thickness, use 2 plates (7100-08)
- For 3/4" door thickness, don't use any spare pieces
- For 7/8" door thickness, use 2 rings (7100-07)
- For 1" door thickness, use 4 rings (7100-07)



	COLOR			Ŭ			MAX DOOR THICKNESS
7300SP	Silver	1-1/2"	2-1/4"	7/8"	3/4"	1-1/8"	1"
7300SA	Satin	1-1/2"	2-1/4"	7/8"	3/4"	1-1/8"	1"
7300G	Gold	1-1/2"	2-1/4"	7/8"	3/4"	1-1/8"	1"
7100-07		Plas	tic Ring,	Thickne	ss 0.02	21"	
7100-08		Plas	tic Plate,	Thickne	ess 0.03	33"	
	7300SA 7300G 7100-07	7300SP         Silver           7300SA         Satin           7300G         Gold           7100-07	7300SP         Silver         1-1/2"           7300SA         Satin         1-1/2"           7300G         Gold         1-1/2"           7100-07         Plas	7300SPSilver1-1/2"2-1/4"7300SASatin1-1/2"2-1/4"7300GGold1-1/2"2-1/4"7100-07Plastic Ring,	7300SP         Silver         1-1/2"         2-1/4"         7/8"           7300SA         Satin         1-1/2"         2-1/4"         7/8"           7300G         Gold         1-1/2"         2-1/4"         7/8"           7300G         Gold         1-1/2"         2-1/4"         7/8"           7100-07         Plastic Ring, Thickne	7300SP         Silver         1-1/2"         2-1/4"         7/8"         3/4"           7300SA         Satin         1-1/2"         2-1/4"         7/8"         3/4"           7300G         Gold         1-1/2"         2-1/4"         7/8"         3/4"           7300G         Gold         1-1/2"         2-1/4"         7/8"         3/4"           7100-07         Plastic Ring, Thickness 0.02	7300SP         Silver         1-1/2"         2-1/4"         7/8"         3/4"         1-1/8"           7300SA         Satin         1-1/2"         2-1/4"         7/8"         3/4"         1-1/8"           7300G         Gold         1-1/2"         2-1/4"         7/8"         3/4"         1-1/8"           7300G         Gold         1-1/2"         2-1/4"         7/8"         3/4"         1-1/8"           7100-07         Plastic Ring, Thickness 0.021"         1         1         1         1

\* WARNING: Cancer and Reproductive Harm - www.P65warnings.ca.gov - See page 157 to learn more about California Proposition 65

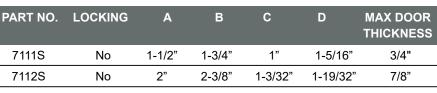
ATCHES

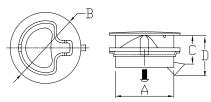


## **Round Slam Latch**



- Sold by Each
- 316 Stainless Steel Cast
- Fits #12 FH Fastener
- CA Prop 65\*





## Round Slam Latch, Locking, Hex Lock



<ul> <li>Sold by E</li> <li>316 Stain</li> <li>Locking Is</li> </ul>		<ul> <li>Fits #12</li> <li>CA Pro</li> </ul>	2 FH Fast p 65*	ener		
PART NO.	LOCKING	Α	В	С	D	MAX DOOR THICKNESS
7111SLK	Yes	1-1/2"	1-3/4"	1"	1-5/16"	3/4"
7112SLK	Yes	2"	2-3/8"	1-3/32"	1-19/32"	7/8"

А

#### **Square Slam Latch**



<ul> <li>Sold by Each</li> </ul>	•	Sold	bv	Each
----------------------------------	---	------	----	------

- 316 Stainless Steel Cast
- Fits #12 FH Fastener
  CA Prop 65\*
- PART NO.
   LOCKING
   A
   B
   C
   D
   MAX DOOR THICKNESS

   7116S
   No
   2"
   2-13/32"
   1-1/16"
   1-1/2"
   7/8"

\* WARNING: Cancer and Reproductive Harm - www.P65warnings.ca.gov - See page 157 to learn more about California Proposition 65

79



## Heavy Duty Slam Latch

Heavy Duty Slam Latch						
5	<ul> <li>Sold by Each</li> <li>316 Stainless Steel Cas</li> <li>1/2" to 3/4" door thickne</li> </ul>	st		0-32 x 5/8 ncluded) p 65*	" RH Fas	tener
	PART NO. LOCKING	Α	В	С	D	MAX DOOR THICKNESS
	7132S No	2"	2-7/16"	1-3/32"	1-3/8"	3/4"
Heavy Duty Slam Latch, L	ocking, Corrugate	ed Ke	y			
55	<ul> <li>Sold by Each</li> <li>316 Stainless Steel Cas</li> <li>1/2" to 3/4" door thickness</li> </ul>	st ess •	(2 PC in	Version Is		ener Skeleton Key
	PART NO. LOCKING	Α	В	С	D	MAX DOOR THICKNESS
	7132SLK Yes	2"	2-7/16"	1-3/32"	1-3/8"	3/4"
Heavy Duty Slam Latch w	vith Cable Actuato	r				
53	<ul> <li>Sold by Each</li> <li>316 Stainless Steel Cas</li> <li>CA Prop 65*</li> </ul>	st				
	PART NO. LOCKING	Α	В	С	D	MAX DOOR THICKNESS
	7134S No	2"	2-3/8"	1-3/32"	1-19/32"	7/8"
* WARNING: Cancer and Reproductive		e page 157	to learn more	e about Califor	nia Proposit	ion 65
0 WWW.WHITEWATERMH.COM	1					

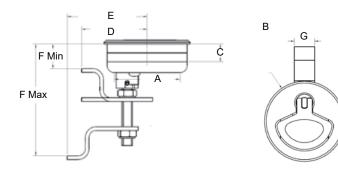


## **Round Compression Latch**



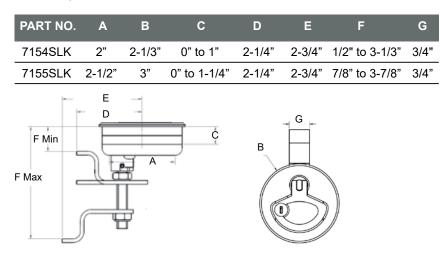
- Sold by Each
- 316 Stainless Steel Cast
- Low Profile
- Watertight
- Engineered to be fully configurable to fit all lid arrangements
- CA Prop 65\*

PART NO.	Α	В	С	D	E	F	G
7154S	2"	2-1/3"	0" to 1"	2-1/4"	2-3/4"	1/2" to 3-1/3"	3/4"
7155S	2-1/2"	3"	0" to 1-1/4"	2-1/4"	2-3/4"	7/8" to 3-7/8"	3/4"
7155S-45	2-1/2"	3"	0" to 1-1/4"	2-1/4"	2-3/4"	7/8" to 4-1/2"	3/4"



#### Locking Round Compression Latch

- Sold by Each
- 316 Stainless Steel Cast
- Low Profile
- Watertight
- Engineered to be fully configurable to fit all lid arrangements
- CA Prop 65\*

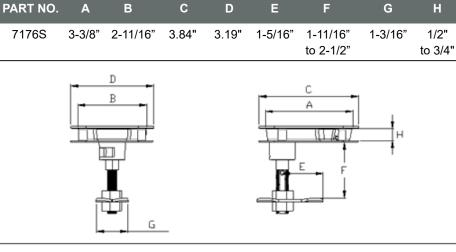




## Larger Rectangular Compression Latch

- Sold by Each
- 316 Stainless Steel Cast Watertight
- Fits size #10-24 Fastener Strike Plate and Catches Sold Separately
- CA Prop 65\*

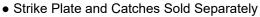




## Smaller Rectangular Compression Latch, Locking

• Sold by Each

• 316 Stainless Steel Cast Watertight



• CA Prop 65\*



ART NO.	Α	В	С	D	E	F	G	н
177SLK	3-3/8"	2-11/16"	3.83"	2.97"	1-5/16"	1-11/16" to 2-1/2"	1-3/16"	1/2" to 3/4"
	-		G					н

#### **Strike Catch**





7181S Strike Block Catch

- Strike Catches can be used with our 7176S and 7177SLK **Rectangular Compression Latches**
- CA Prop 65\*

PART NO.	L x W	Н	Hole to Hole Length
7180S	3.2" x 0.75"	0.3″	2.6″
7181S	3.05" x 0.5"	0.33″	1.9″

\* WARNING: Cancer and Reproductive Harm - www.P65warnings.ca.gov - See page 157 to learn more about California Proposition 65

LATCHES



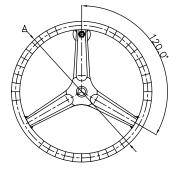
## **Premium Sport Wheel**

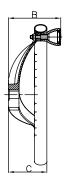




- Sold by Each
- 316 Stainless Steel Cast Hub
- 304 Stainless Steel Tubing
- Fits 3/4" Tapered Shaft
- Wheel features finger grips and a control knob for easy maneuvering

PART NO.	Α	В	С	REMARK		
7319SRK	13-1/2"	5"	3-1/2"	Wheel without nut		
7320SRK	15-1/2"	5"	3-1/2"	Wheel without nut		
7327NT	5/8-18 Wh	5/8-18 Wheel Nut for Teleflex Hydraulic Steering System				
7328NT	1/2-20 Wheel Nut for Teleflex Mechanical Steering System					
7329NT	M12 Whee	el Nut (M	12*1.75)			







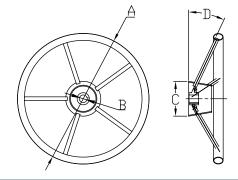


#### **Heavy Duty Destroyer Wheel**

- Sold by Each
- 316 Stainless Steel Cast Hub
- 304 Stainless Steel Tubing
- Fits 3/4" Tapered Shaft
- CA Prop 65\*



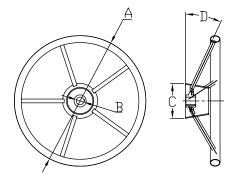
PART NO.	Α	В	С	D
7308	11"	3/4"	3-1/2"	25°
7403PC	13-1/2"	3/4"	3-1/2"	25°
7402PC	15-1/2"	3/4"	3-1/2"	25°
7402PC10	15-1/2"	3/4"	3-1/2"	10°
7401PC	18"	3/4"	3-1/2"	10°
7405PC	20"	3/4"	3-1/2"	10°
7400PC	22"	3/4"	3-1/2"	10°



#### **Destroyer Wheel with Foam Cover**

- Sold by Each
- 316 Stainless Steel Cast Hub
- 304 Stainless Steel Tubing
- Fits 3/4" Tapered Shaft
- CA Prop 65\*

PART NO.	Α	В	С	D	COLOR
7408BFC	11"	3/4"	3-1/2"	25°	Black
7403BFC	13-1/2"	3/4"	3-1/2"	25°	Black
7402BFC	15-1/2"	3/4"	2-13/16"	25°	Black





## **Steering Wheel Cap**



- PVC Plastic
- Teak Wood
- CA Prop 65\*

PART NO.	DESCRIPTION
7406-PC	PVC Spring Cap
7406-SPC	PVC Spring Cap w/ SS Cover
7406-SPE	Teak Cover Cap



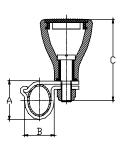
## **Round Wheel Control Knob**



#### Sold by Each

- 316 Stainless Steel Cast
- Nylon Cap
- CA Prop 65\*

PART NO.	Α	В	С
7300SCK	15/16"	3/4"	2-1/2"



## **Mushroom Wheel Control Knob**



- 316 Stainless Steel Cast
- CA Prop 65\*



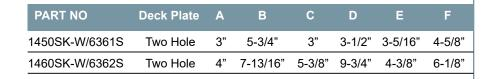
PART NO.	Α	В	С	
7301SCK	15/16"	3/4"	2-1/2"	

**STEERING WHEELS** 

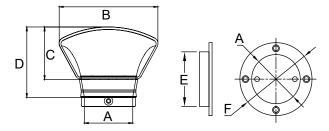


#### Low Profile Cowl Vent with Deck Plate

- Sold by Each
- 316 Stainless Steel Cast
- CA Prop 65\*





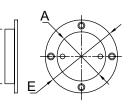


#### **Round Cowl Vent with Deck Plate**

- Sold by Each
- 304 Stainless Steel Stamped
- CA Prop 65\*

PART NO Deck Plat	PART NO
1350SK-W/6361S Two Hole	1350SK-W/6361S
1360SK-W/6362S Two Hole	1360SK-W/6362S

Å		В
 C 		
Y	A	



С

8-11/16"

10-3/4"

В

6-1/4"

8-1/2"

Е

4-5/8"

6-1/8"

D

3-5/16"

4-3/8"

VENTILATION





## **Standard Deck Plate**



- Sold by Each
- 316 Stainless Steel Cast
- Thread specification is 4"-14UNC
- CA Prop 65\*

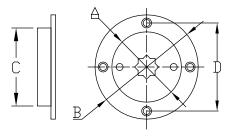
PART NO.	Α	В	С	D	FASTENER
6361S	3"	4-5/8"	3-5/16"	3-7/8"	1/4" FH
6362S	4"	6-1/8"	4-3/8"	5-1/4"	#12 FH
	B				

#### **Deck Plate with Star Pattern**



- Sold by Each
- 316 Stainless Steel Cast
- CA Prop 65\*

PART NO.	Α	В	С	D	FASTENER
6361SD	3"	4-5/8"	3-5/16"	3-7/8"	#10 FH
6362SD	4"	6-1/8"	4-3/8"	5-1/4"	#12 FH

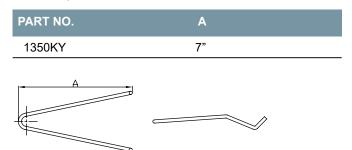


#### Wire Key





- 304 Stainless Steel Rod
- Wire Key for 3" and 4" Deck Plates
- CA Prop 65\*



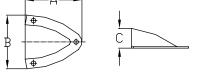


## **Midget Vent**



- Sold by Each
- 304 Stainless Steel Stamped
- Fits #6 RH Fastener
- CA Prop 65\*

PART NO.	Α	В	С
6564S	1-5/8"	1-3/4"	1/2"
6566S	2-1/4"	2-1/8"	5/8"
	-		

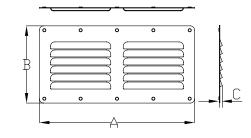


#### SS 304 Stamped Louvered Vent



- Sold by Each
- Stainless Steel Stamped
- CA Prop 65\*

PART NO.	Α	В	С	FASTENER
7721S	5"	2-1/2"	3/16"	#6 RH
7722S	5"	4-1/2"	3/16"	#6 RH
7723S	9"	4-1/2"	3/16"	#8 RH
7723SV	5"	9"	3/16"	#6 RH



#### **Louvered Vent**



#### Sold by Each

- ABS Plastic
- CA Prop 65\*

PART NO.	Α	В	С	FASTENER
58824B	5-1/2"	4-7/8"	5/8"	#10 RH
58825B	10-1/4"	4-7/8"	5/8"	#12 RH
B (© (©	© 			× 2

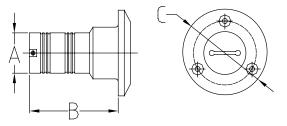


#### **Deck Fill**



- Sold by Each
- 316 Stainless Steel Cast
- Includes Key
- Waste Desk Fill does not come attached with screw
- Internal Cap Thread 1-1/4"-11.5NPS
- CA Prop 65\*

PART NO.	Α	В	С	MARKING	FASTENER
6002S	1-1/2" Hose	3"	3"	WASTE	#12 FH
6004S	1-1/2" Hose	3"	3"	DIESEL	#12 FH
6005S	1-1/2" Hose	3"	3"	GAS	#12 FH
6006S	1-1/2" Hose	3"	3"	WATER	#12 FH
6007S	2" Hose	3-3/16"	3-1/2"	GAS	#12 FH
6008S	2" Hose	3-3/16"	3-1/2"	DIESEL	#12 FH



#### **Deck Fill with Colored Text**

210

TRAWE

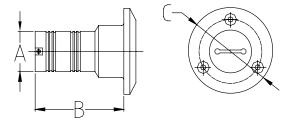
MTER .

D

RUDIESE

- Sold by Each
- 316 Stainless Steel Cast
- Fits #12 FH Fastener
- Includes Key
- Colored Text with Internationally Recognized Symbols
- Waste Desk Fill does not come attached with screw
- Internal Cap Thread 1-1/4"-11.5NPS
- CA Prop 65\*

PART NO.	Α	В	С	MARKING
6002SEU	1-1/2" Hose	3"	3"	WASTE, with black symbol
6004SEU	1-1/2" Hose	3"	3"	DIESEL, with green symbol
6005SEU	1-1/2" Hose	3"	3"	GAS, with red symbol
6006SEU	1-1/2" Hose	3"	3"	WATER, with blue symbol
6007SEU	2" Hose	3-3/16"	3-1/2"	GAS, with red symbol
6008SEU	2" Hose	3-3/16"	3-1/2"	DIESEL, with green symbol





WWW.WHITEWATERMH.COM

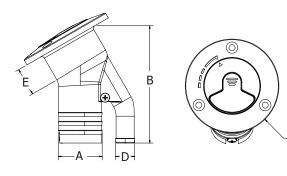


## Vented 30 Degree Angled Deck Fill



- Sold by Each
- 316 Stainless Steel Cast
- Fits 1/4" FH Fastener
- Sealed Cap
- 1/4 Turn for Convenient Use and Operation. No Key Required
- EPA Compliant for Carbon Canister Systems
- CA Prop 65\*

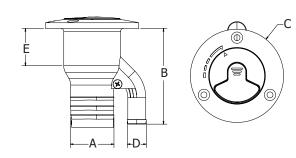
PART NO.	Α	В	С	D	E	MARKING
6004SEU-FT-VA	1-1/2" Hose	4-13/64"	3-5/16"	5/8"	1-1/4"	DIESEL
6005SEU-FT-VA	1-1/2" Hose	4-13/64"	3-5/16"	5/8"	1-1/4"	GAS



## Vented Straight Deck Fill

- Sold by Each
  316 Stainless Steel Cast
  - Sealed Cap
  - 1/4 Turn for Convenient Use and Operation. No Key Required
  - EPA Compliant for Carbon Canister Systems
  - CA Prop 65\*

PART NO.	Α	В	С	D	E	MARKING
6004SEU-FT-VS	1-1/2" Hose	3-13/32"	3-5/16"	5/8"	1"	DIESEL
6005SEU-FT-VS	1-1/2" Hose	3-13/32"	3-5/16"	5/8"	1"	GAS







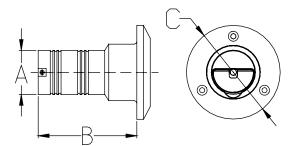
## Flip Tab Deck Fill



<ul> <li>Sold by Each</li> </ul>
----------------------------------

- 316 Stainless Steel Cast
- Fits #12 FH Fastener
- Waste Desk Fill does not come attached with screw
- Internal Cap Thread 1-1/4"-11.5NPS
- CA Prop 65\*

PART NO.	Α	В	С	MARKING
6002SEU-FT	1-1/2" Hose	3"	3"	WASTE
6004SEU-FT	1-1/2" Hose	3"	3"	DIESEL
6005SEU-FT	1-1/2" Hose	3"	3"	GAS
6006SEU-FT	1-1/2" Hose	3"	3"	WATER
6007SEU-FT	2" Hose	3-3/16"	3-1/2"	GAS
6008SEU-FT	2" Hose	3-3/16"	3-1/2"	DIESEL



**Replacement Parts** 



-			
Sol	ld	bv	Each

- 316 Stainless Steel Cast
- CA Prop 65\*

PART NO.	DESCRPITION	DECK FILL BODY HOSE SIZE	CAP OD	THREAD
6009S	Slot Cap	1-1/2"	1-3/4"	1-1/4"-11.5NPS
6009SPE	Slot Cap	2"	2-3/32"	1-1/2"-11.5NPSM
6009S-FT15	Flip Tab Ca	p 1-1/2"	1-3/4"	1-1/4"-11.5NPS
6009S-FT20	Flip Tab Ca	p 2"	2-3/32"	1-1/2"-11.5NPSM
6009SK	Slot Key			
6009S-RING	O-Ring for 2	1-1/2" Cap		
6009SPE-RIN	IG O-Ring for 2	2" Cap		



## **Straight Fuel Vent**



<ul> <li>316 Stainle</li> <li>CA Prop 65</li> </ul>		st		
PART NO.	Α	В	С	D
6600S	2-1/4"	1"	5/8" Hose	15/16"

## Flush Mount Straight Fuel Vent

• Sold by Each

Sold by Each

- 316 Stainless Steel Cast
- CA Prop 65\*



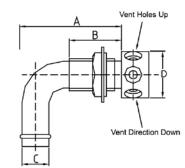
PART NO.	Α	В	С	D
6600SCAP	2-3/4"	1-1/5"	5/8" Hose	1-13/16"
	A			

90° Fuel Vent



- 316 Stainless Steel Cast
- CA Prop 65\*

PART NO.	Α	В	С	D	VENT DIREC.
6601S	2-1/8"	1-1/8"	5/8" Hose	15/16"	Up
6602S	2-1/8"	1-1/8"	5/8" Hose	15/16"	Down
6603S	2-13/16"	1-1/8"	1" Hose	1-5/8"	Down





# Flush Mount 90° Fuel Vent

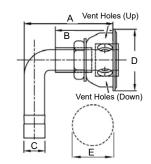


•	Sold	bv	Each
-	COIG	Ny	Luon

• 316 Stainless Steel Cast

• CA Prop 65\*

PART NO.	Α	В	С	D	VENT DIREC.
6601SCAP	2-3/4"	1-11/16"	5/8" Hose	1-13/16"	Up
6602SCAP	2-3/4"	1-11/16"	5/8" Hose	1-13/16"	Down
6603SCAP	3-1/2"	1-7/8"	1" Hose	2-13/16"	Down
6604SCAP	3-1/16"	1-25/32"	3/4" Hose	2-3/32"	Both

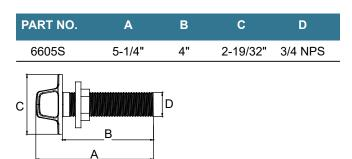


## **Tank Vent**



#### • Sold by Each

- 316 Stainless Steel Cast
- Thru-Hull Style
- CA Prop 65\*



#### **Exhaust with Cover**



- Sold by Each
- 316L Stainless Steel Cast
- Silicone Cover
- PART NO.
   A
   B
   C

   7580CSE
   3-1/2"
   5-7/16"
   3-7/8"

   7581CSE
   5"
   7-3/4"
   5-11/16"
- Fits 1/4" FH Fastener
- CA Prop 65\*

\* WARNING: Cancer and Reproductive Harm - www.P65warnings.ca.gov - See page 157 to learn more about California Proposition 65

B

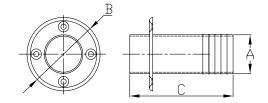


## **Transom Exhaust Fitting**



- Sold by Each
- 304 Stainless Steel Stamped
- Fits 1/4" FH Fastener
- CA Prop 65\*

PART NO.	Α	В	С
7570S	1-1/2"	3-1/4"	4-9/16"
7571S-TWC	1-7/8"	3-5/8"	5-9/16"
7573S-TWC	2-1/2"	4-1/8"	5-9/16"
7574S	3"	4-3/4"	4-15/16"



## **Threaded Thru-Hull**



- Sold by Each • 316 Stainless Steel Cast
- CA Prop 65\*

PART NO.	Α	В	С	D	E	THREAD
6653S-TH	1-5/16"	2-5/16"	3"	1"	2-7/8"	1-11.5 NPSM

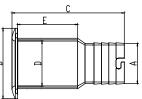
#### Barbed Thru Hull – Long

• Sold by Each

- 316 Stainless Steel Cast
- CA Prop 65\*



PART NO.	Α	В	С	D	E	THREAD
6650S-L2	5/8"	1-1/2"	3	5/8"	1-13/32"	1/2-14NPS
6651S-L2	3/4"	1-3/4"	3-7/8"	13/16"	1-15/16"	3/4-14NPS
6652S-L2	1"	2"	4-1/8"	1-1/16 "	2-7/32"	1-11.5NPS
6653S-L2	1-1/8"	2-7/32"	4"	1-1/16"	2-1/8"	1-11.5NPS
6654S-L2	1-1/4"	2-1/4"	4-1/16"	1-7/16"	2-5/32"	1.25-11.5NPS
6655S-L2	1-1/2"	2-21/32"	4-1/8"	1-11/16"	2-1/4"	1.5-11.5NPS
	,_	2 2 1/ 02		1 1 1 1 0	, .	





## **Barbed Thru Hull - Short**

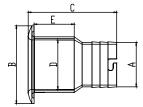


Sold	by	Each
------	----	------

.

- 316 Stainless Steel Cast
- CA Prop 65\*

PART NO.	Α	В	С	D	E	THREAD
6650S2	5/8"	1-15/32"	2-1/4"	5/8"	3/4"	1/2-14NPS
6651S2	3/4"	1-3/4"	2-13/16"	13/16"	1"	3/4-14NPS
6652S2	1"	2-1/4"	2-7/16"	1-5/16"	1-1/4"	1-11.5NPS
6653S2	1-1/8"	2-1/4"	2-7/16"	1-1/16"	15/16"	1-11.5NPS
6654S2	1-1/4"	2-1/4"	3"	1-7/16"	1-3/8"	1.25-11.5NPS
6655S2	1-1/2"	2-21/32"	3"	1-11/16"	1-13/32"	1.5-11.5NPS

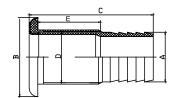


#### Nylon Thru-Hull with Stainless Steel Trim



- Sold by Each
- Nylon Body with 316 Stainless Steel Stamped Trim
- CA Prop 65\*

PART NO.	А	В	С	D	E
6650N	5/8"	1-7/8"	3-3/16"	1-3/8"	1-1/8"
6651N	3/4"	1-7/8"	3-7/16"	1-3/8"	1-1/8"
6652N	1"	1-7/8"	3-3/8"	1-3/8"	1-1/8"
6653N	1-1/8"	1-7/8"	3-1/16"	1-3/8"	1-1/8"
6654N	1-1/4"	2-3/8"	4-1/16"	1-5/8"	1-1/4"
6655N	1-1/2"	2-3/8"	4-1/16"	1-5/8"	1-1/4"



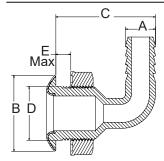


## Nylon 90° Thru-Hull with Stainless Steel Trim



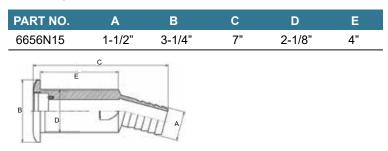
- Sold by Each
- Nylon Body with 316 Stainless Steel Stamped Trim
- CA Prop 65\*

PART NO.	А	В	С	D	E
6651N-90	3/4"	1-7/8"	2-1/2"	1-11/32"	3/8"
6653N-90	1-1/8"	2-3/8"	4-1/4"	1-5/8"	1-1/4"
6653N2-90	1-1/8"	1-29/32"	3-5/16"	1-5/16"	1-1/4"
6655N-90	1-1/2"	2-3/8"	4-1/2"	1-5/8"	1-1/4"



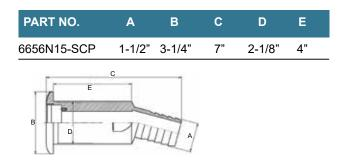
#### Nylon 15° Thru-Hull with Stainless Steel Trim

- Sold by Each
- Nylon Body with 316 Stainless Steel Stamped Trim
- With Scupper/Rubber Flap
- CA Prop 65\*



# Nylon 15° Thru-Hull Scupper with Stainless Steel Trim

- Sold by Each
- Nylon Body with 316 Stainless Steel Stamped Trim
- With Scupper/Rubber Flap
- CA Prop 65\*

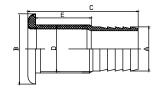




## Nylon Thru-Hull Scupper with Stainless Steel Trim

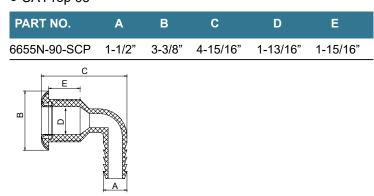
- Sold by Each
- Nylon Body with 316 Stainless Steel Stamped Trim
- With Scupper/Rubber Flap
- CA Prop 65\*

PART NO.	Α	В	С	D	E
6656N-SCP	1-1/2"	3-3/4"	4-3/4"	2-1/4"	2-1/2"
6657N-SCP	2"	3-1/4"	5"	2-3/16"	2"



# Nylon 90° Thru-Hull Scupper with Stainless Steel Trim

- Sold by Each
- Nylon Body with 316 Stainless Steel Stamped Trim
- With Scupper/Rubber Flap
- CA Prop 65\*



## **Captive Garboard Plug, Oval**

- Sold by Each
- 316 Stainless Steel Cast
- 8078S has a large 1" hole for servicing stern drives
- CA Prop 65\*

• 0/(1100 0	0				
PART NO.	Α	В	С	D	Е
8076S	2-7/32"	1-1/2"	1"	2"	7/16"
8078S	2-17/32"	1-11/16"	1-1/4"	2-7/32"	7/16"
	C	В			

WWW.WHITEWATERMH.COM

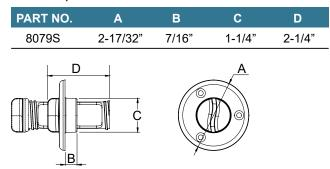




## **Captive Garboard Plug, Round**



- Sold by Each
- 316 Stainless Steel Cast
- Has a large 1" hole for servicing stern drives
- CA Prop 65\*



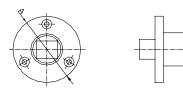
## **Garboard Plug**



•	Sold	bv	Each
•	oolu	ωy	Laon

- Brass Cast
- 316 Stainless Steel Cast
- 1/2" NPT Tapered
- CA Prop 65\*

PART NO.	MATERIAL	Α
8074B	Brass	2"
8074BP	Replacement plug	
8074S	316 SS	2"
8074SP	Replacement plug	



## Drain Tube



<ul> <li>Brass Cast</li> <li>CA Prop 65*</li> </ul>		
PART NO.	Α	В
54183	1"	1-7/8"
54184	1"	3"
54186	1"	3-7/8"
54182	1-1/4"	3"
B		

\* WARNING: Cancer and Reproductive Harm - www.P65warnings.ca.gov - See page 157 to learn more about California Proposition 65

Sold by Each

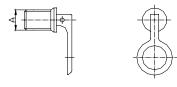


## Flip-Lock Drain Plug



- Sold by Each
- 304 Stainless Steel Stamped
- Brass Stamped
- CA Prop 65\*

PART NO.	MATERIAL	Α
54191S	SS 304	1"
54192S	SS 304	1-1/4"
54191	Brass	1"
54192	Brass	1-1/4"



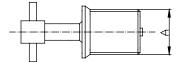
#### **T-Handle Drain Plug**



•	Sold	by	Each

- 304 Stainless Steel Stamped
- Brass Stamped
- CA Prop 65\*

PART NO.	MATERIAL	Α
54193S	SS 304	1"
54194S	SS 304	1-1/4"
54193	Brass	1"
54194	Brass	1-1/4"

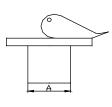


## **Bait Well Plug**



- Sold by Each
- Brass Stamped
- CA Prop 65\*

PART NO.	А
54195	3/4"
54196	5/8"
54197	1/2"
54198	3/8"
54199	7/8"





## Water Inlet with Cap



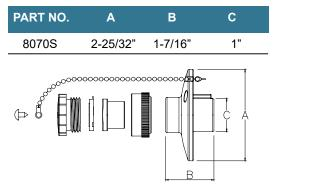
- Sold by Each
- 316 Stainless Steel Cast
- Attaches to your standard garden hose in order to fill your boats fresh water tank
- Fits #8 Fastener
- CA Prop 65\*

Sold by Each

• Sold by Each

316 Stainless Steel Cast Includes Floating Ball Check

• 316 Stainless Steel Cast



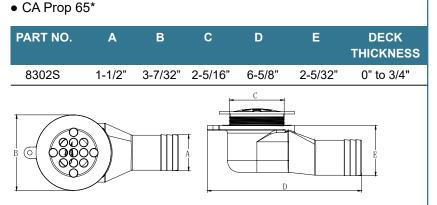
#### **Deck Drain**



CA Prop 6	5*	-				
PART NO.	Α	В	С	D	E	DECK THICKNESS
8301S	1-1/2"	3-7/32"	2-5/16"	6-5/8"	2-5/32"	0" to 3/4"
				C		E

## **Deck Drain with Floating Ball Check**

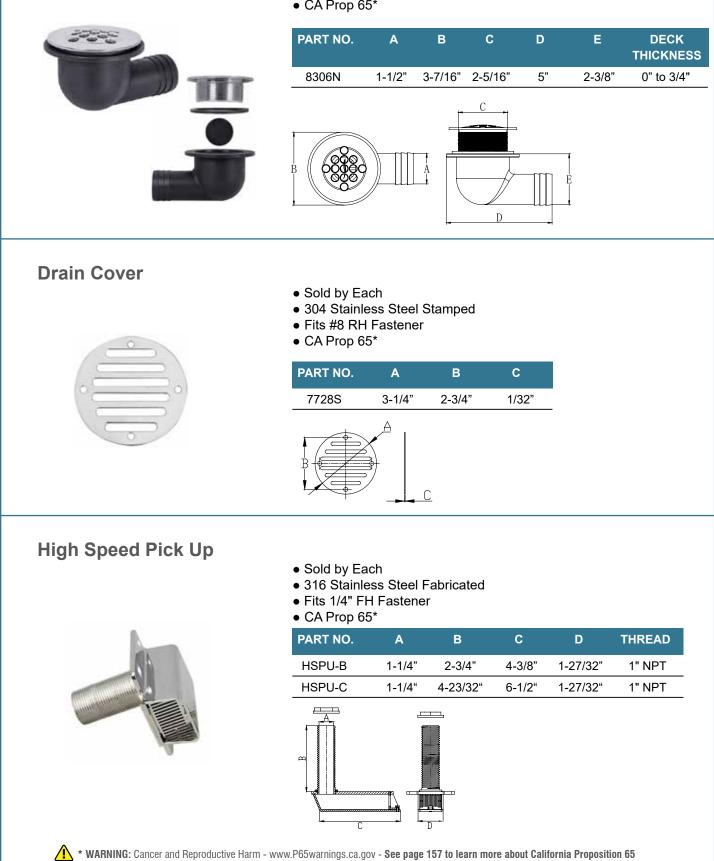






## Nylon Deck Drain with Floating Ball Check

- Sold by Each
- Nylon Body with 316 Stainless Steel Cast Drain Cap
- CA Prop 65\*



**PLUMBING** 



## **Stainless Deck Hatches**





#### Custom Capabilities .



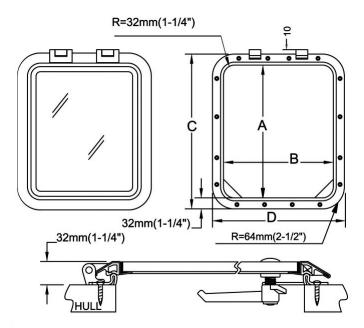


## Low Profile Deck Hatch



#### Features

- 316 Stainless Steel Formed For High Grade Strength And Corrosion Resistance
- Low Profile 1-1/4" Height
- Full Range Of Motion 180 Degree Opening
- CE Approved For Standard Sizes Listed In Table
- According To ISO/DIS 12216, Approved For Area II, III, And IV For Craft Type "Any"
- Tough, UV Resistant 1/2" Acrylic
- Sanplane Gasket Is Oil Resistant And Weather Resistant
- Hinges Are Adjustable By Tightening Set Screw Providing More/Less Tension On The Hinge
- Watertight



\* WARNING: Cancer and Reproductive Harm - www.P65warnings.ca.gov - See page 157 to learn more about California Proposition 65

103



# Low Profile Inside Opening | LDH-I

- 316 Stainless Steel Formed
- Mirror Polish Finish
- Smoked Acrylic
- Adjustable Hatch Arms
- CA Prop 65\*



#### Inside Opening

	SIZE	OVERALL SIZE		ACRYLIC
Α	В	С	D	THICKNESS
8-1/8"	13-3/4"	10-5/8"	16-1/4"	1/2"
10"	10"	12-1/2"	12-1/2"	1/2"
12-1/2"	17-1/2"	15"	20"	1/2"
14-1/2"	19-1/2"	17"	22"	1/2"
16-1/2"	16-1/2"	19"	19"	1/2"
19-1/2"	19-1/2"	22"	22"	1/2"
24"	24"	26-1/2"	26-1/2"	1/2"
31"	31"	33-1/2"	33-1/2"	1/2"
	8-1/8" 10" 12-1/2" 14-1/2" 16-1/2" 19-1/2" 24"	8-1/8"       13-3/4"         10"       10"         12-1/2"       17-1/2"         14-1/2"       19-1/2"         16-1/2"       16-1/2"         19-1/2"       19-1/2"         24"       24"	8-1/8"         13-3/4"         10-5/8"           10"         12-1/2"           12-1/2"         17-1/2"           14-1/2"         19-1/2"           16-1/2"         16-1/2"           19-1/2"         19"           19-1/2"         19"           24"         24"	8-1/8"         13-3/4"         10-5/8"         16-1/4"           10"         10"         12-1/2"         12-1/2"           12-1/2"         17-1/2"         15"         20"           14-1/2"         19-1/2"         17"         22"           16-1/2"         16-1/2"         19"         19"           19-1/2"         19-1/2"         22"         22"           24"         24"         26-1/2"         26-1/2"

# Low Profile Outside Opening | LDH-O

- 316 Stainless Steel Formed
- Mirror Polish Finish
- Smoked Acrylic
- Adjustable Hatch Arms
- CA Prop 65\*



# Outside Opening

PART NO.	CUT-OL A	JT SIZE B	OVERAI C	L SIZE D	ACRYLIC THICKNESS
LDH-30-O	14-1/2"	19-1/2"	17"	22"	1/2"
LDH-40-O	16-1/2"	16-1/2"	19"	19"	1/2"
LDH-50-O	19-1/2"	19-1/2"	22"	22"	1/2"
LDH-60-O	24"	24"	26-1/2"	26-1/2"	1/2"
LDH-70-0	31"	31"	33-1/2"	33-1/2"	1/2"

# Low Profile Double Opening | LDH-D

- 316 Stainless Steel Formed
- Mirror Polish Finish
- Smoked Acrylic
- Adjustable Hatch Arms
- CA Prop 65\*

PART NO.	CUT-OUT SIZE		OVERALL SIZE		ACRYLIC
	Α	В	С	D	THICKNESS
LDH-50-D	19-1/2"	19-1/2"	22"	22"	1/2"
LDH-60-D	24"	24"	26-1/2"	26-1/2"	1/2"
LDH-70-D	31"	31"	33-1/2"	33-1/2"	1/2"

Double Opening

\* WARNING: Cancer and Reproductive Harm - www.P65warnings.ca.gov - See page 157 to learn more about California Proposition 65

**DECK HATCHES** 



# Low Profile Friction Hinge Deck Hatch

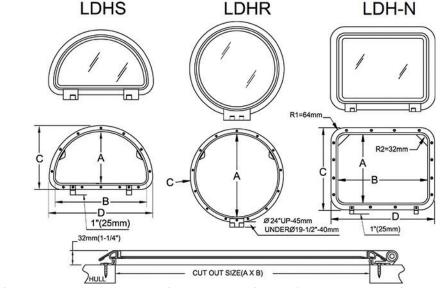


#### Features

- Patented Friction Hinge Design For A More Elegant Look, Eliminating The Need For Hatch Arms
- Friction Hinges Can Be Tightened Over Its Lifetime For Continual Quality Use And Function
- 316 Stainless Steel Formed For High Grade Strength And Corrosion Resistance
- Low Profile 1-1/4" Height
- Full Range Of Motion 180 Degree Opening
- CE Approved For Standard Sizes Listed In Table
- According To ISO/DIS 12216, Approved For Area II, III, And IV For Craft Type "Any"
- Tough, UV Resistant 1/2" Acrylic
- Sanplane Gasket Is Oil Resistant And Weather Resistant
- Watertight

#### Standard Specs

- Friction Hinge
- 316 Stainless Steel Formed
- High Polish Finish
- Smoked Acrylic
- Adjustable Hatch Arms





# Friction Rectangular Low Profile | LDH-N

- 316 Stainless Steel Formed
- Mirror Polish Finish
- Smoked Acrylic
- Friction Hinges
- CA Prop 65\*

#### **Inside Opening**

PART NO.	CUT-OI	JT SIZE	OVERAL	L SIZE	ACRYLIC
	Α	В	С	D	THICKNESS
LDH-N08-I	8-1/8"	13-3/4"	10-5/8"	16-1/4"	1/2"
LDH-N10-I	10"	10"	12-1/2"	12-1/2"	1/2"
LDH-N20-I	12-1/2"	17-1/2"	15"	20"	1/2"
LDH-N30-I	14-1/2"	19-1/2"	17"	22"	1/2"
LDH-N40-I	16-1/2"	16-1/2"	19"	19"	1/2"
LDH-N50-I	19-1/2"	19-1/2"	22"	22"	1/2"
LDH-N60-I	24"	24"	26-1/2"	26-1/2"	1/2"
LDH-N70-I	31"	31"	33-1/2"	33-1/2"	1/2"

- 316 Stainless Steel Formed
- Mirror Polish Finish
- Smoked Acrylic
- Friction Hinges
- CA Prop 65\*

#### **Outside Opening**

PART NO.	CUT-OU A	JT SIZE B	OVERAI C	L SIZE D	ACRYLIC THICKNESS
LDH-N08-O	8-1/8"	13-3/4"	10-5/8"	16-1/4"	1/2"
LDH-N10-O	10"	10"	12-1/2"	12-1/2"	1/2"
LDH-N20-O	12-1/2"	17-1/2"	15"	20"	1/2"
LDH-N30-O	14-1/2"	19-1/2"	17"	22"	1/2"
LDH-N40-O	16-1/2"	16-1/2"	19"	19"	1/2"
LDH-N50-O	19-1/2"	19-1/2"	22"	22"	1/2"
LDH-N60-O	24"	24"	26-1/2"	26-1/2"	1/2"
LDH-N70-O	31"	31"	33-1/2"	33-1/2"	1/2"









#### • 316 Stainless Steel Formed

**OVERALL SIZE** 

С

19"

22"

26-1/2"

33-1/2"

ACRYLIC THICKNESS

1/2"

1/2"

1/2"

1/2"

- Mirror Polish Finish
- Smoked Acrylic
- Friction Hinges
- CA Prop 65\*

**CUT-OUT SIZE** 

Α

16-1/2"

19-1/2"

24"

31"

# Inside Opening PART NO. C



## Outside Opening

LDHR-50-I

LDHR-60-I

LDHR-70-I

PART NO.	CUT-OUT SIZE A	OVERALL SIZE C	ACRYLIC THICKNESS
LDHR-40-O	16-1/2"	19"	1/2"
LDHR-50-O	19-1/2"	22"	1/2"
LDHR-60-O	24"	26-1/2"	1/2"
LDHR-70-O	31"	33-1/2"	1/2"

# Friction Half Moon Low Profile | LDHS

- 316 Stainless Steel Formed
- Mirror Polish Finish
- Smoked Acrylic
- Friction Hinges
- CA Prop 65\*



#### Inside Opening

PART NO.	CUT-OUT SIZE		OVERA	OVERALL SIZE	
	Α	В	С	D	THICKNESS
LDHS-50-I	11"	19-1/2"	13-1/2"	22"	1/2"
LDHS-60-I	13-1/4"	24"	15-3/4"	26-1/2"	1/2"

## **Outside Opening**

PART NO.	CUT-OUT SIZE		OVERALL SIZE		ACRYLIC
	Α	В	С	D	THICKNESS
LDHS-50-O	11"	19-1/2"	13-1/2"	22"	1/2"
LDHS-60-O	13-1/4"	24"	15-3/4"	26-1/2"	1/2"

**DECK HATCHES** 



# **Additional Options and Features**

Acrylic Tint



## Outside Opening Option 1: A 3rd inside only Handle



• Similar to a dead bolt for a home door

**Outside Opening Option 2: Extrusion for Pad Lock** 



Alternative Frame Options

Standard deck hatches are made from 316 stainless steel and high polished. Optional off-white powder coating or titanium gold plating is available.

#### Stainless Handle Option

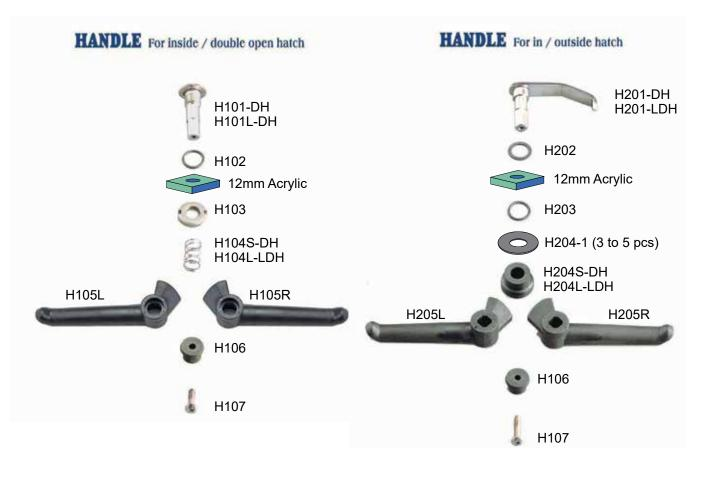


\* WARNING: Cancer and Reproductive Harm - www.P65warnings.ca.gov - See page 157 to learn more about California Proposition 65



# **Deck Hatch Accessories / Replacement Parts**

#### Handle Assembly

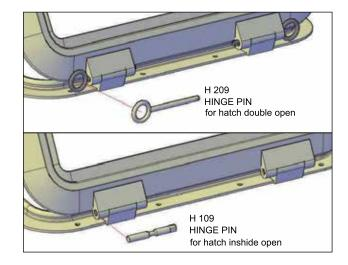


#### Stainless Handle Available



## Hinge Pins







# **Deck Hatch Accessories / Replacement Parts**

Hatch Arms

**HATCH ARM** 





H 302R

PART NO.	FOR HATCH SIZES				
H301R and H301L	19-1/2" x 19-1/2"	24" x 24" 31" x 31"			
H301R	14-1/2" x 19-1/2"	16-1/2" x 16-1/2"			
H302R	12-1/2" x 17-1/2"				
H303R	8-1/8" x 13-3/4"				

#### H301R & H301L

H 303R

Recommended for deck hatches sizes 19-1/2" x 19-1/2" and above 15-1/2" Open Length, 10-1/4" Closed Length **5** Opening Positions

#### H301R

Recommended for deck hatches sizes 14-1/2" x 19-1/2", 16-1/2" x 16-1/2" 15-1/2" Open Length, 10-1/4" Closed Length **5** Opening Positions

#### H302R

Recommended for deck hatches size 12-1/2" x 17-1/2" 12-1/2" Open Length, 8-3/4" Closed Length **4** Opening Positions

#### H303R

Recommended for deck hatches size 8-1/8" x 13-3/4" 9-1/2" Open Length, 7" Closed Length **3 Opening Positions** 

#### Gasket




- Replacement Gasket for Man Ship Deck Hatches
- · Weather Resistant Neoprene Gasket
- · For Deck Hatch Models DH and LDH

PART NO.	FOR MODEL	CROSS SECTION	UNIT LENGTH
208	DH	3/4" x 3/4"	8 ft.
209-1730	LDH	3/4" x 11/16"	5.5 ft
209-1990	LDH	3/4" x 11/16"	6.5 ft
209-2440	LDH	3/4" x 11/16"	8 ft



# **Flush Deck Hatch**



The engineers at Man Ship have designed a sleek hatch option that is flush to your deck, while still enclosed in an elegant 316 stainless steel frame. Other flush hatches in the market lack this frame, and over time acrylic will warp and deform from sun exposure. With Man Ship's well-engineered design, you'll have a beautiful flush hatch that will last.

- 316 Stainless Steel Formed
- Friction Hinge option is available upon request
- Smoked Acrylic
- Watertight hatch withstanding the pressure of 5Mpa
- Developed to withstand the effects of weather such as sun exposure, temperature fluctuations, rain, etc.
- A modern hatch with an elegant stainless steel outer frame to strengthen and enclose the acrylic lens. Acrylic naturally warps under heat, but Man Ship's hatch will stand the test of time
- All stainless construction is grade Stainless Steel 316
- Custom sizes available

## Handle Types

#### Inside Opening (Standard)



Inside Opening with Winch Style



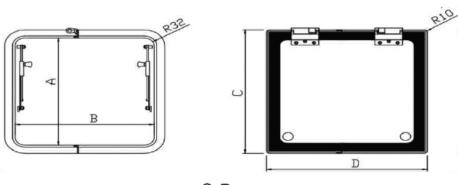
Inside/Outside Opening

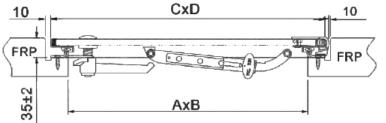




# **Flush Deck Hatch**

- 316 Stainless Steel Formed
- Mirror Polish Finish
- Smoked Acrylic
- Adjustable Hatch Arms
- CA Prop 65\*





#### Inside Opening

PART NO	CUT-OUT SIZE		OVERA	ACRYLIC	
	Α	В	С	D	THICKNESS
FDHA-15-I	15-7/16"	19-5/16"	18-3/16"	22-11/16"	1/2"
FDHA-17-I	17-3/8"	17-3/8"	20-3/16"	20-3/16"	1/2"
FDHA-20-I	19-15/16"	19-15/16"	22-11/16"	22-11/16"	1/2"
FDHA-24-I	24-11/16"	24-11/16"	27-1/2"	27-1/2"	1/2"

#### Inside/Outside Opening

PART NO	CUT-OUT SIZE		OVERA	OVERALL SIZE		
	Α	В	С	D	THICKNESS	
FDHA-15-O	15-7/16"	19-5/16"	18-3/16"	22-11/16"	1/2"	
FDHA-17-O	17-3/8"	17-3/8"	20-3/16"	20-3/16"	1/2"	
FDHA-20-O	19-15/16"	19-15/16"	22-11/16"	22-11/16"	1/2"	
FDHA-24-O	24-11/16"	24-11/16"	27-1/2"	27-1/2"	1/2"	



View the quality and custom capabilities of our stainless steel portlights









Custom Capabilities \_\_\_\_\_





\* WARNING: Cancer and Reproductive Harm - www.P65warnings.ca.gov - See page 157 to learn more about California Proposition 65



# **Opening Formed Stainless Steel Portlights**

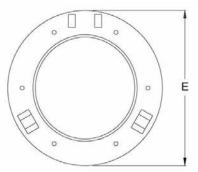
#### Features

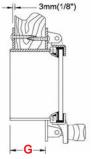
- 316 Stainless Steel Formed Frame For High Grade Strength And Corrosion Resistance
- Tempered Glass
- Angled (For Rectangular And Oval Only) Or Straight Spigot
- Standard Spigot Lengths (G): 1-1/4", 1-1/2", 2", 2-1/2", 3", 3-1/2"
- Custom Sizes Available
- Custom Spigot Sizes Available
- Screen Is Included

#### CE Approved according to ISO/DIS 12216

- LS, LSO, LSR type are approved for Area III, IV for craft type "any"
- CLS, CLSO, CLSR type approved for Area I, II, III, and IV for craft type "any"

# Round Opening Portlights | LSR



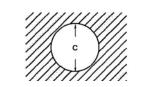


LSR-XXXXS STRAIGHT SPIGOT

- 316 Stainless Steel Formed
- Mirror Polish Finish
- Tempered, Clear Glass
- CA Prop 65\*

PART NO.	С	E	GLASS THICKNESS
LSR-07- <mark>G</mark> S	7-1/4"	9-5/8"	5/16"
LSR-08-GS	8-1/4"	10-5/8"	5/16"
LSR-10-GS	10-3/8"	12-7/8"	3/8"
LSR-12-GS	12-3/8"	14-7/8"	3/8"
LSR-14-GS	14-3/8"	16-7/8"	3/8"

Please specify "G" dimension.



Cut-Out Size (Hole Size) in the Boat

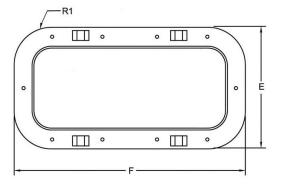


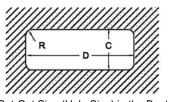






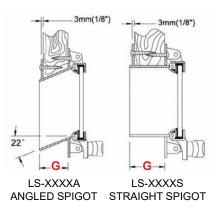
# Rectangular Opening Portlights | LS





Cut-Out Size (Hole Size) in the Boat

- 316 Stainless Steel Formed
- Mirror Polish Finish
- Tempered, Clear Glass
- CA Prop 65\*



Please specify "G" dimension.

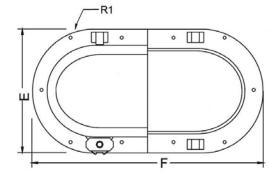
PART NO.	PART NO.	CUT-OU	T SIZE	OVERAL	L SIZE			GLASS
ANGLED	STRAIGHT	С	D	E	F	R	R1	тнк
LS-0512- <mark>G</mark> A	LS-0512- <mark>G</mark> S	5-1/4″	12-1/8″	7-5/8″	14-1/2″	1-1/4″	2-3/8″	1/4″
LS-0714- <mark>G</mark> A	LS-0714- <mark>G</mark> S	7-1/4″	14-1/4″	9-5/8″	16-5/8″	1-1/4″	2-3/8″	1/4″
LS-0716- <mark>G</mark> A	LS-0716- <mark>G</mark> S	7-1/4″	16-1/4″	9-5/8″	18-5/8″	1-1/4″	2-3/8″	1/4″
LS-0718- <mark>G</mark> A	LS-0718- <mark>G</mark> S	7-1/4″	18-1/4″	9-5/8″	20-5/8″	1-1/4″	2-3/8″	1/4″
LS-0816- <mark>G</mark> A	LS-0816- <mark>G</mark> S	8-1/4″	16-1/4″	10-5/8″	18-5/8″	1-1/4″	2-3/8″	1/4″
LS-0818- <mark>G</mark> A	LS-0818- <mark>G</mark> S	8-1/4″	18-1/4″	10-5/8″	20-5/8″	1-1/4″	2-3/8″	1/4″
LS-1020- <mark>G</mark> A	LS-1020- <mark>G</mark> S	10-3/8″	20-3/8″	12-7/8″	22-7/8″	1-1/4″	2-1/2″	3/8″
LS-1024- <mark>G</mark> A	LS-1024- <mark>G</mark> S	10-3/8″	24-3/8″	12-7/8″	26-7/8″	1-1/4″	2-1/2″	3/8″
LS-1224- <mark>G</mark> A	LS-1224- <mark>G</mark> S	12-3/8″	24-3/8″	14-7/8″	26-7/8″	1-1/4″	2-1/2″	3/8″
LS-1228- <mark>G</mark> A	LS-1228- <mark>G</mark> S	12-3/8″	28-3/8″	14-7/8″	30-7/8″	1-1/4″	2-1/2″	3/8″

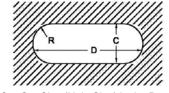




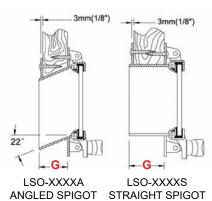
# Oval Opening Portlights | LSO

- 316 Stainless Steel Formed
- Mirror Polish Finish
- Tempered, Clear Glass
- CA Prop 65\*





Cut-Out Size (Hole Size) in the Boat



ANGLED SPIGOT STRAIGHT SPIG

Please specify "G" dimension.

PART NO.	PART NO.	CUT-OU	T SIZE	OVERAL	L SIZE			GLASS
ANGLED	STRAIGHT	С	D	E	F	R	R1	тнк
LSO-0512-GA	LSO-0512- <mark>G</mark> S	5-1/4″	12-1/8″	7-5/8″	14-1/2″	2-5/8″	3-7/8″	5/16″
LSO-0714-GA	LSO-0714- <mark>G</mark> S	7-1/4″	14-1/4″	9-5/8″	16-5/8″	3-5/8″	4-7/8″	5/16″
LSO-0716-GA	LSO-0716- <mark>G</mark> S	7-1/4″	16-1/4″	9-5/8″	18-5/8″	3-5/8″	4-7/8″	5/16″
LSO-0718- <mark>G</mark> A	LSO-0718-GS	7-1/4″	18-1/4″	9-5/8″	20-5/8″	3-5/8″	4-7/8″	5/16″
LSO-0816- <mark>G</mark> A	LSO-0816- <mark>G</mark> S	8-1/4″	16-1/4″	10-5/8″	18-5/8″	4-1/8″	5-3/8″	5/16″
LSO-0818- <mark>G</mark> A	LSO-0818- <mark>G</mark> S	8-1/4″	18-1/4″	10-5/8″	20-5/8″	4-1/8″	5-3/8″	5/16″
LSO-1020-GA	LSO-1020-GS	10-3/8″	20-3/8″	12-7/8″	22-7/8″	5-1/8″	6-3/8″	3/8″
LSO-1024-GA	LSO-1024-GS	10-3/8″	24-3/8″	12-7/8″	26-7/8″	5-1/8″	6-3/8″	3/8″
LSO-1224-GA	LSO-1224-GS	12-3/8″	24-3/8″	14-7/8″	26-7/8″	6-1/8″	7-3/8″	3/8″
LSO-1228 <mark>-G</mark> A	LSO-1228-GS	12-3/8″	28-3/8″	14-7/8″	30-7/8″	6-1/8″	7-3/8″	3/8″

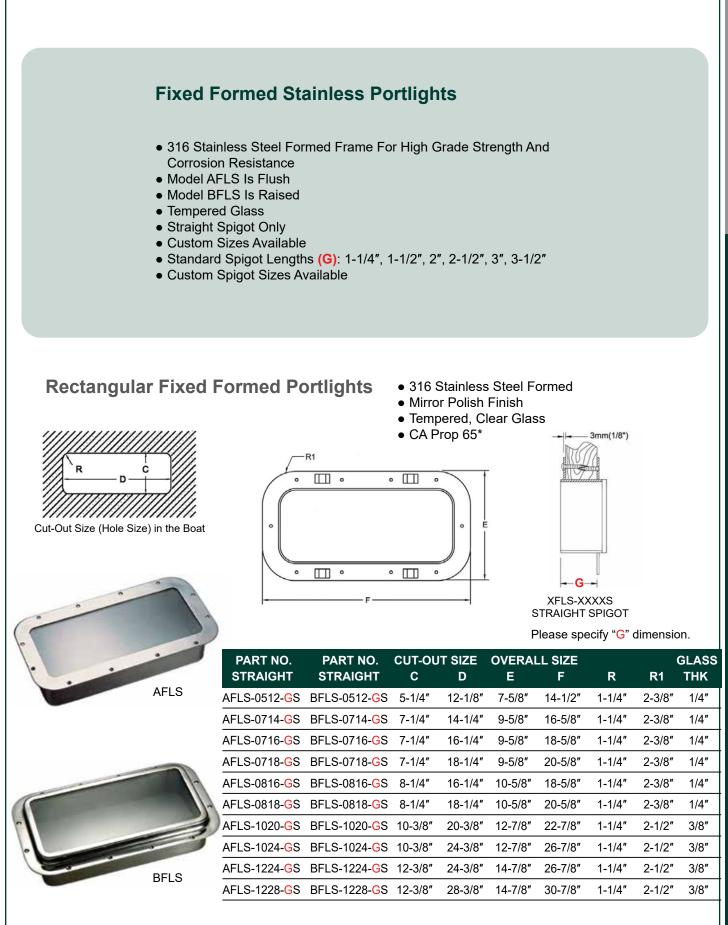








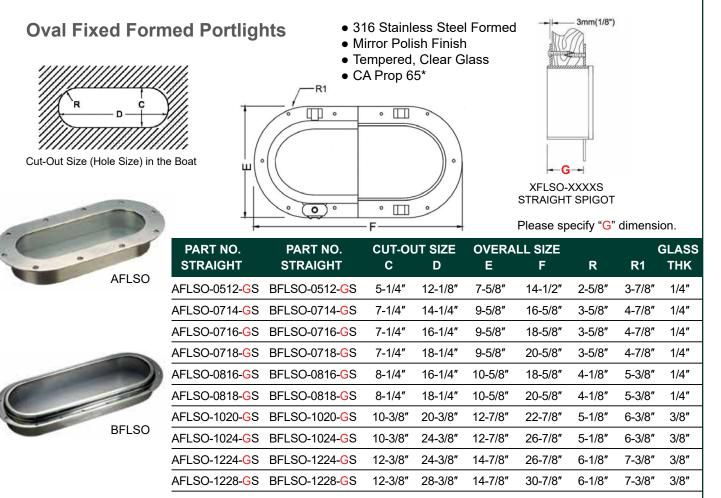




\* WARNING: Cancer and Reproductive Harm - www.P65warnings.ca.gov - See page 157 to learn more about California Proposition 65

WWW.WHITEWATERMH.COM





# **Round Fixed Formed Portlights**

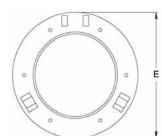
Cut-Out Size (Hole Size) in the Boat

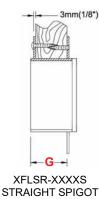


AFLSR



- 316 Stainless Steel Formed
- Mirror Polish Finish
- Tempered, Clear Glass
- CA Prop 65\*

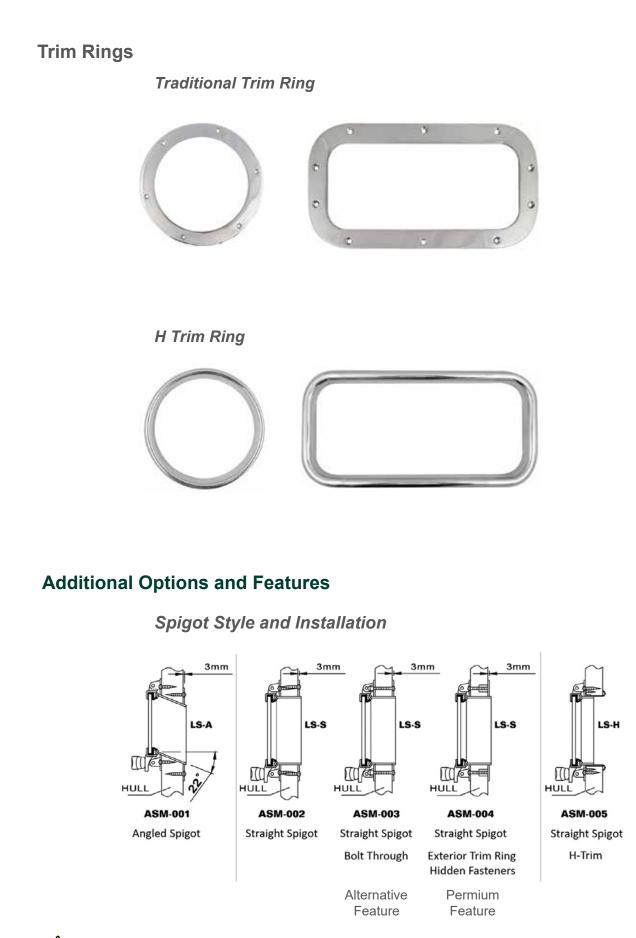




Please specify "G" dimension.

PART NO. STRAIGHT	PART NO. STRAIGHT	CUT-OUT SIZE C	OVERALL SIZE E	GLASS THK
AFLSR-05 <mark>-G</mark> S	BFLSR-05-GS	5-1/4"	7-5/8"	1/4"
AFLSR-06-GS	BFLSR-06-GS	6-1/4"	8-5/8"	1/4"
AFLSR-07-GS	BFLSR-07-GS	7-1/4"	9-5/8"	1/4"
AFLSR-08-GS	BFLSR-08-GS	8-1/4"	10-5/8"	1/4"
AFLSR-10-GS	BFLSR-10-GS	10-3/8"	12-7/8"	3/8"
AFLSR-12-GS	BFLSR-12-GS	12-3/8"	14-7/8"	3/8"
AFLSR-14-GS	BFLSR-14-GS	14-3/8"	16-7/8"	3/8"







## Methods of Keeping your Portlight Open

#### Traditional



Installed Horizontally

#### Stay Arms




00000000000000
T-Bar Portlight Chain 8130S
T-Bar Portlight Chain 8130S

- Great Alternative For Keeping Portlight Open
- Stay Arms Use Friction Technology
- Open At Different Angles/Positions.

PART NO.	Α	В	С
7124	5-13/16″	4″	3-5/8″
7125	6-7/8″	4-1/2″	4-1/8″
7126	8-3/16″	5-1/8″	4-13/16″

Guide:	PART NO.	LS	LSR	LSO	LE
	7124	5" x 12"	5"		
		10" x 20" (2pcs)	6"	5" x 12"	7-1/4" x 18"
	7125	6" x 14"		6" x 14"	
		7" x 14"		7" x 14"	
		7" x 16"		7" x 16"	
		7" x 18"		7" x 18"	
		8" x 16"	7"	8" x 16"	
		8" x 18"	8"	8" x 18"	
	7126		10"		
			12"		
			14"		

## **Friction Hinges**






#### Features

- 316 Marine Grade Stainless Steel
- Engineered With An Internal Adjustable Set-Screw
- Adjust The Set-Screw For More Or Less Resistance
- Open Portlight Then Position At Any Angle
- Full 180 Degree Positioning
- Premium Hinge Option
- Hinge Has Been Crafted With A Smooth Outer Appearance
- No More Hatch Arms, Port Chains Or Port Hooks

ctive Harm - www.P65warnings.ca.gov - See page 157 to learn more about California Proposition 65





## **Frosted Glass**

All glass tints can also be frosted for extra privacy.





#### Storm Covers

- Storm Covers for additional safety
- Easily installed and removable.







# **Portlight Accessories**

Screens







# Portlight Knob and Pin



## Gasket



- Replacement Gasket for Man Ship Portlights
- Weather Resistant Neoprene Gasket
- For Portlight Models LS, LSO, LSR, and LE

PART NO.	FOR MODEL	CROSS SECTION	UNIT LENGTH
7122-LS	LS	7/16" x 3/8"	Any Length
7122-LOLR	LSO, LSO, LR, LSR	5/8" x 1/2"	16 ft.
7122-LE	LE	1/2" x 1/2"	4 ft.

For rectangular (LS) portlights larger than 10" x 20", the 7122-LOLR gasket is used.

\* WARNING: Cancer and Reproductive Harm - www.P65warnings.ca.gov - See page 157 to learn more about California Proposition 65





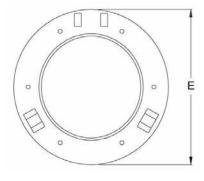
- 316 Stainless Steel Stamped Frame
- Friction Hinge
- •Tempered Glass
- Straight Spigot, H Trim Only
- Standard Listed Sizes Only
- Standard Spigot Lengths (G): 1-1/4", 1-1/2", 2", 2-1/2", 3", 3-1/2"
- Custom Spigot Sizes Available
- Available With Storm Cover

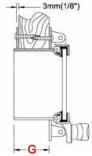
CE Approved according to ISO/DIS 12216

• LE, LO, LR type are approved for Area III, IV for craft type "any"

Round Opening Stamped Portlights | LR

- 316 Stainless Steel Stamped
- Mirror Polish Finish
- Tempered, Clear Glass
- CA Prop 65\*

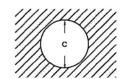




LR-XXXXH STRAIGHT SPIGOT

PART NO.	CUT-OUT SIZE C		E GLASS THICKNESS
LR-05-GH	5-5/8"	7-7/8"	5/16"
LR-06-GH	6-5/8"	8-7/8"	5/16"
LR-07-GH	7-5/8"	9-7/8"	5/16"
LR-08- <mark>G</mark> H	8-5/8"	10-7/8"	5/16"

Please specify "G" dimension.



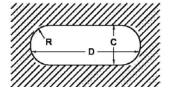
Cut-Out Size (Hole Size) in the Boat





# **Oval Opening Stamped Portlights | LO**

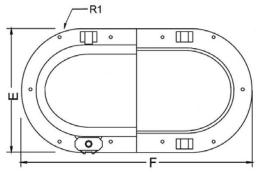
- 316 Stainless Steel Stamped
- Mirror Polish Finish
- Tempered, Clear Glass
- CA Prop 65\*

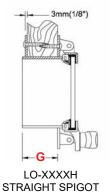


Cut-Out Size (Hole Size) in the Boat








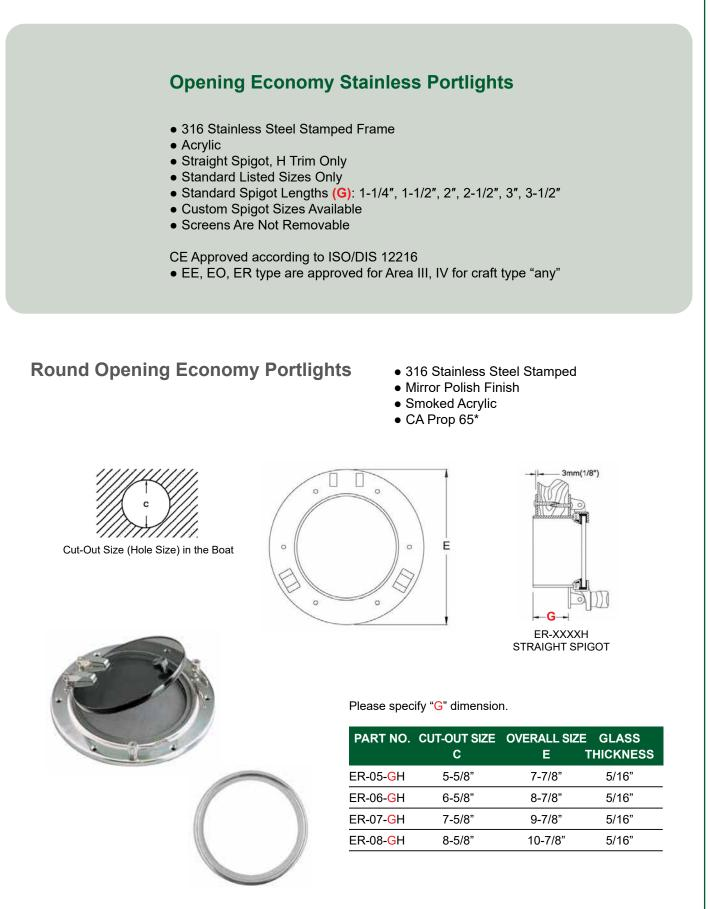


Please specify "G" dimension.

PART NO.	CUT-OL C	JT SIZE D	OVERA E	LL SIZE F	R	R1	GLASS THK
LO-0512- <mark>G</mark> H	5-5/8″	12-5/8″	7-7/8″	14-7/8″	2-5/8″	3-7/8″	5/16″
LO-0614- <mark>G</mark> H	6-5/8"	14-5/8"	8-7/8"	16-7/8"	3-5/8"	4-7/8"	5/16″
LO-0714- <mark>G</mark> H	7-5/8″	14-5/8″	9-7/8″	16-7/8″	3-5/8″	4-7/8″	5/16″
LO-0716- <mark>G</mark> H	7-5/8″	16-5/8″	9-7/8″	18-7/8″	3-5/8″	4-7/8″	5/16″
LO-0718- <mark>G</mark> H	7-5/8″	18-5/8″	9-7/8″	20-7/8″	3-5/8″	4-7/8″	5/16″
LO-0816- <mark>G</mark> H	8-5/8″	16-5/8″	10-7/8″	18-7/8″	4-1/8″	5-3/8″	5/16″
LO-0818- <mark>G</mark> H	8-5/8″	18-5/8″	10-7/8″	20-7/8″	4-1/8″	5-3/8″	5/16″



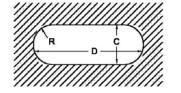




STAINLESS STAMPED AND ECONOMY PORTLIGHTS



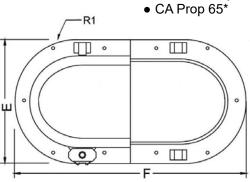
# **Oval Opening Economy Portlights**

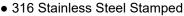


Cut-Out Size (Hole Size) in the Boat

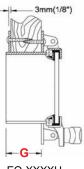








- Mirror Polish Finish
- Smoked Acrylic



EO-XXXXH STRAIGHT SPIGOT

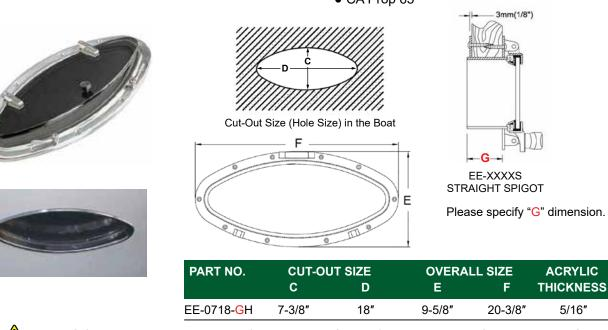
Please specify "G" dimension.

5/16"

PART NO.	CUT-OI C	JT SIZE D	OVERA E	LL SIZE F	R	R1	GLASS THK
EO-0512- <mark>G</mark> H	5-3/8″	12-3/8″	7-7/8″	14-7/8″	2-5/8″	3-7/8″	5/16″
EO-0614- <mark>G</mark> H	6-3/8"	14-3/8"	8-7/8"	16-7/8"	3-5/8"	4-7/8"	5/16"
EO-0714- <mark>G</mark> H	7-3/8″	14-3/8″	9-7/8″	16-7/8″	3-5/8″	4-7/8″	5/16″
EO-0716- <mark>G</mark> H	7-3/8″	16-3/8″	9-7/8″	18-7/8″	3-5/8″	4-7/8″	5/16″
EO-0718- <mark>G</mark> H	7-3/8″	18-3/8″	9-7/8″	20-7/8″	3-5/8″	4-7/8″	5/16″
EO-0816- <mark>G</mark> H	8-3/8″	16-3/8″	10-7/8″	18-7/8″	4-1/8″	5-3/8″	5/16″
EO-0818- <mark>G</mark> H	8-3/8″	18-3/8″	10-7/8″	20-7/8″	4-1/8″	5-3/8″	5/16″

# **Elliptical Opening Economy Portlights**

- 316 Stainless Steel Stamped
- Mirror Polish Finish
- Smoked Acrylic
- CA Prop 65\*



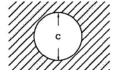




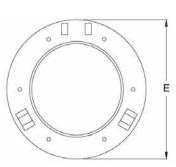


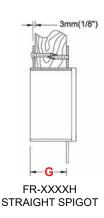
- 316 Stainless Steel Stamped Frame
- Tempered Glass
- Straight Spigot, H Trim Only
- Standard Listed Sizes Only
- Standard Spigot Lengths (G): 1-1/4", 1-1/2", 2", 2-1/2", 3", 3-1/2"
- Custom Spigot Sizes Available
- CA Prop 65\*

# **Round Fixed Stamped Portlights**



Cut-Out Size (Hole Size) in the Boat





Please specify "G" dimension.

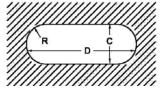


PART NO.	CUT-OUT SIZE C		GLASS THICKNESS
FR-05- <mark>G</mark> H	5-3/8"	7-7/8"	5/16"
FR-06- <mark>G</mark> H	6-3/8"	8-7/8"	5/16"
FR-07- <mark>G</mark> H	7-3/8"	9-7/8"	5/16"
FR-08- <mark>G</mark> H	8-3/8"	10-7/8"	5/16"

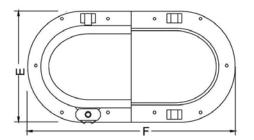
STAINLESS STAMPED AND ECONOMY PORTLIGHTS

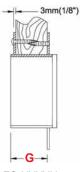


# **Oval Fixed Stamped Portlights**



Cut-Out Size (Hole Size) in the Boat





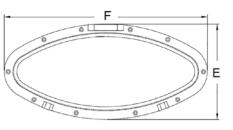
FO-XXXXH STRAIGHT SPIGOT

Please specify "G" dimension.

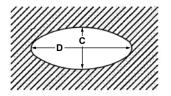


PART NO.	CUT-OUT SIZE		OVERALL SIZE		GLASS
	С	D	E	F	тнк
FO-0512- <mark>G</mark> H	5-3/8″	12-3/8″	7-7/8″	14-7/8″	1/4″
FO-0614- <mark>G</mark> H	6-3/8"	14-3/8"	8-7/8"	16-7/8"	1/4″
FO-0714- <mark>G</mark> H	7-3/8″	14-3/8″	9-7/8″	16-7/8″	1/4″
FO-0716- <mark>G</mark> H	7-3/8″	16-3/8″	9-7/8″	18-7/8″	1/4"
FO-0718- <mark>G</mark> H	7-3/8″	18-3/8″	9-7/8″	20-7/8″	1/4″
FO-0816- <mark>G</mark> H	8-3/8″	16-3/8″	10-7/8″	18-7/8″	1/4″
FO-0818 <mark>-G</mark> H	8-3/8″	18-3/8″	10-7/8″	20-7/8″	1/4″

# **Elliptical Fixed Stamped Portlight**







Cut-Out Size (Hole Size) in the Boat

FE-XXXH STRAIGHT SPIGOT
Please specify "G" dimension.

PART NO.	CUT-OL	IT SIZE	OVERALL SIZE		ACRYLIC
	С	D	E	F	THICKNESS
FE-0718- <mark>G</mark> H	7-3/8″	18″	9-5/8″	20-3/8"	1/4″



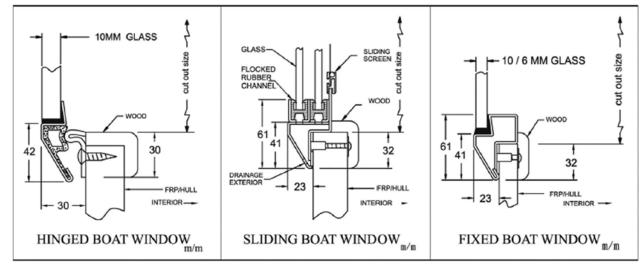
## **Stainless Windows**

- Available In 316 Stainless Formed
- Fixed, Hinged, And Sliding Windows
- Custom Windows Can Be Done To Your Specifications
- No Exposed Seams Or Fasteners
- Channels Of Sliding Windows Ensure Proper Drainage
- Easy Assembly For Glass Service
- CA Prop 65\*









**WINDOWS** 

water of the


-127m

DRAINAGE EXTERIOR



# **Automatic Sliding Windows**

- Aluminum 65061T5 With Black Powder Coating
- 24-12V Motor With Stainless Steel Gears
- 5 mm Tempered Glass
- Custom Designed. Please Provide The A1, A2, B, And R Cut-Out Size
- CA Prop 65\*



-127mm

WARNING, GAILER AND REPORTED AND THE NAME OF A STATE AND A STATE ADDALED AND AST

DRAINAGE EXTERIOR

主日

-65

IN

OUT

6MM TOUGHENED GLASS

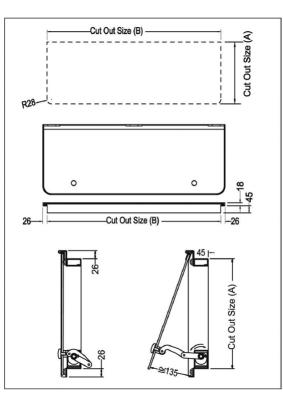
**WINDOWS** 



## **Automatic Opening Windows**

- 316 Stainless Steel
- Polished Finish, Black Or White Powder Coating Available
- 5 mm Tempered Glass
- 24-12V Motor With Stainless Steel Gears
- Custom Designed. Please Provide The A And B Cut-Out Size
- CA Prop 65\*






\* WARNING: Cancer and Reproductive Harm - www.P65warnings.ca.gov - See page 157 to learn more about California Proposition 65



# **Companionway Doors**

- 316 Stainless steel Formed for High Grade Strength and Corrosion Resistance
- Polished To A Mirror Finish
- Available in acrylic 12 mm (tinted tan), or tempered glass 10 mm (tinted tan, green, blue, clear)
- Multiple Layout and Custom Configurations
- Ball bearing door slides
- Weathertight
- CA Prop 65\*

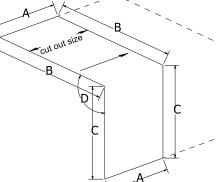
# Sliding Companionway Door



#### Configurations

To quote, please provide the model number and cut-out size A and B

- Available in acrylic 12 mm (tinted tan), or tempered glass 10 mm (tinted tan, green, blue, clear)
- Available as left and right sliding





# **Hinged Companionway Door**



#### Configurations

To quote, please provide the model number and cut-out size A and B

- Available in acrylic 12 mm (tinted tan), or tempered glass 10 mm (tinted tan, green, blue, clear)
- Available as left and right hand opening

# **Sliding Companionway Hatch**



## Configurations

To quote, please provide the model number and cut-out size A and

- Available in acrylic 12 mm (tinted tan), or tempered glass 10 mm (tinted tan, green, blue, clear)
- · Quote will include the tracks

\* WARNING: Cancer and Reproductive Harm - www.P65warnings.ca.gov - See page 157 to learn more about California Proposition 65

cut out size

·B



# Presenting the craftsmanship and quality of Man Ship saloon doors







#### **Flush Saloon Doors**

- 316 Stainless Steel Formed For High Grade Strength And Corrosion Resistance
- Polished To A Mirror Finish
- Tempered Glass From 8 mm To 12 mm Depending On The Design
- Multiple Layout And Custom Configurations
- Trioving Locks And Latches From Norway. Designed To Withstand The Marine Elements.
- Weathertight
- Straight Or Angled Frames Available
- CA Prop 65\*

#### **Special Features**

• Adjustable Door Rollers – Each door pane has 4 adjustable rollers at each corner. So when a boat flexes in the water compared to being on land in the shop, you will be able to make these types of critical adjustments to ensure a smooth operation.



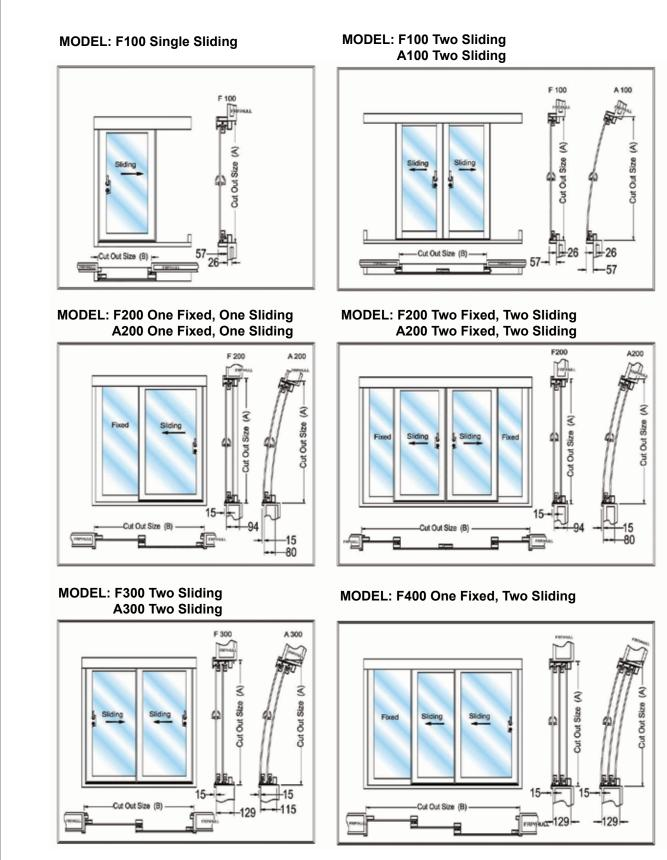
• Safety Stop Mechanism – All of our doors have a safety stop mechanism of about 9.5". It is a manual latch which ensures the safety mechanism is always set. And when it's time to close the door, the user will naturally turn the handle which will lift the safety latch.





#### Configurations

To quote, please provide the model number and cut-out size A and B



\* WARNING: Cancer and Reproductive Harm - www.P65warnings.ca.gov - See page 157 to learn more about California Proposition 65

**SALOON DOORS** 



#### **Curved Saloon Doors**

- 316 Stainless Steel Formed For High Grade Strength And Corrosion Resistance
- Polished To A Mirror Finish
- Tempered Glass From 8 mm To 12 mm Depending On The Design
- Multiple Layout And Custom Configurations
- Trioving Locks And Latches From Norway. Designed To Withstand The Marine Elements.
- Weathertight
- CA Prop 65\*

#### **Special Features**

• Adjustable Door Rollers – Each door pane has 4 adjustable rollers at each corner. So when a boat flexes in the water compared to being on land in the shop, you will be able to make these types of critical adjustments to ensure a smooth operation.



• Safety Stop Mechanism – All of our doors have a safety stop mechanism of about 9.5". It is a manual latch which ensures the safety mechanism is always set. And when it's time to close the door, the user will naturally turn the handle which will lift the safety latch.

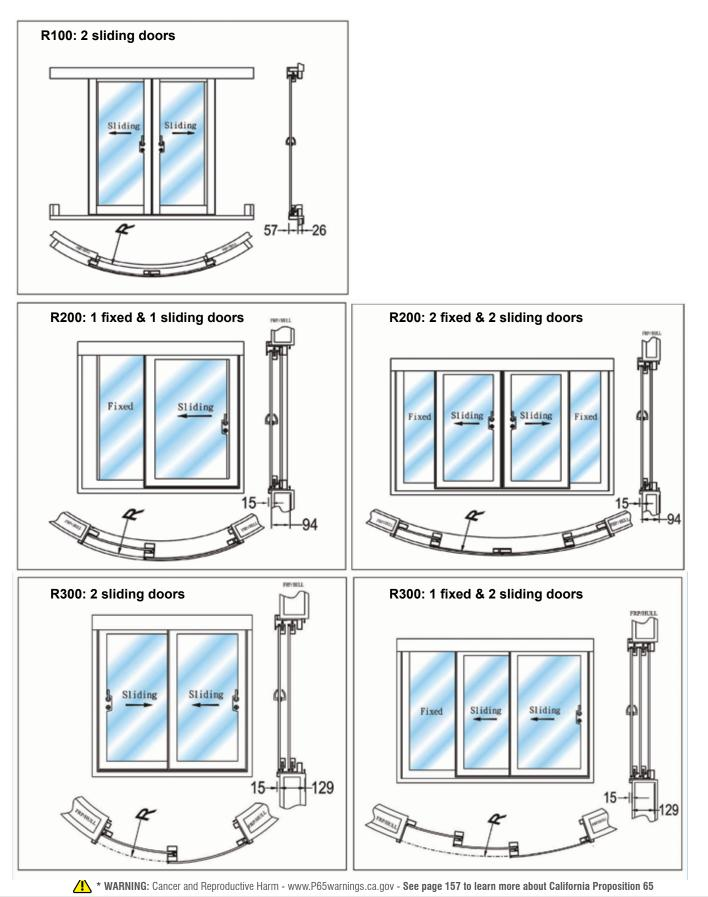


\* WARNING: Cancer and Reproductive Harm - www.P65warnings.ca.gov - See page 157 to learn more about California Proposition 65



#### Configurations

To quote, please provide the model number and cut-out size A and B





## **Swing Saloon Doors and Windows**

#### • 316 Stainless Steel Formed For High Grade Strength And Corrosion Resistance

- Polished To A Mirror Finish
- Tempered Glass From 8 mm To 12 mm Depending On The Design
- Multiple Layout And Custom Configurations
- Trioving Locks And Latches From Norway. Designed To Withstand The Marine Elements.
- Weathertight
- CA Prop 65\*

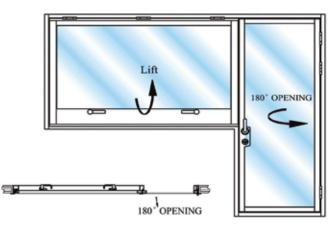




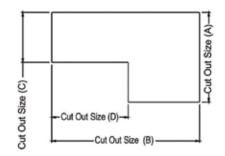
#### Configurations

To quote, please provide the model number and cut-out size A and B

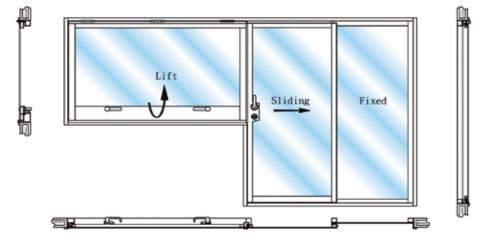
MODEL: OL100 Two Open




MODEL: SFL100OL100



MODEL: SFL100 One Open, One Sliding, One Fixed







\_

**MISCELLANEOUS HARDWARE** 



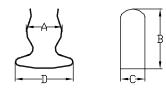
### **Boat Hook Clip**



<ul> <li>Sold</li> </ul>	by	Pair
--------------------------	----	------

- 304 Stainless Steel Stamped
- CA Prop 65\*

PART NO.	Α	В	С	D F.	ASTENER
2938SS	3/4" to 1"	1-11/16"	7/16"	1-3/8"	#6 PH
2939SS	1" to 1-1/4"	2-3/8"	3/4"	1-13/16"	#6 PH

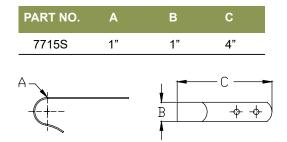


#### **Boat Hook Bracket**



• S	old	by	Pair
-----	-----	----	------

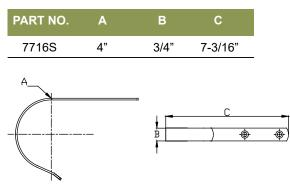
- 304 Stainless Steel Stamped
- Fits #12 FH Fastener
- CA Prop 65\*



### **Ring Buoy Hook Bracket**

#### Sold by Each

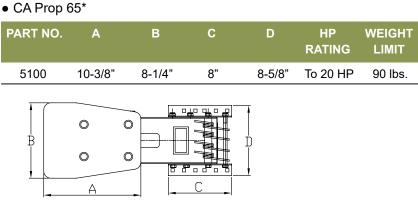
- 304 Stainless Steel Stamped
- Fits #12 FH Fastener
- CA Prop 65\*





### **Outboard Motor Bracket**

Sold by Each
304 Stainless Steel Fabricated
Always use a safety chain or cable to secure the motor
CA Prop 65\*

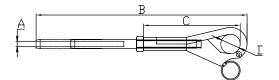


### **Lifeline Pelican Hook**

- Sold by Each
- 316 Stainless Steel Cast
- CA Prop 65\*



PART NO.	Α	В	С	D	TYPE	THREAD
6420S	1/8"	4-27/32"	2-3/4"	1/2"	Machine Swage	1/4-28 RH
6421S	1/8"	4-27/32"	2-3/4"	1/2"	Hand Crimp	1/4-28RH
6422S	3/16"	5-27/32"	3-3/4"	9/16"	Machine Swage	5/16-24RH





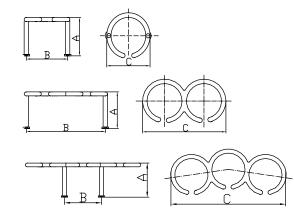


### **Drink Holder**



- Sold by Each
- 316 Stainless Steel Cast
- Fits 1/4" 20 Fastener
- Bottom Mounted
- CA Prop 65\*

PART NO.	HOLDS	Α	В	С
56220S	1 Cup	2-25/32"	3-27/32"	4-5/32"
56222S	2 Cups	2-25/32"	8"	8-1/8"
56224S	3 Cups	2-25/32"	4-1/4"	12-1/2"



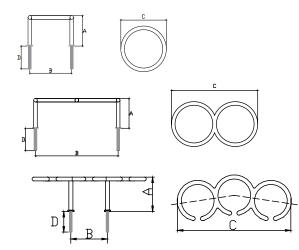
#### **Studded Drink Holder**





- Sold by Each
- 316 Stainless Steel Cast
- Fits 1/4" Nut Fastener
- CA Prop 65\*

PART NO.	HOLDS	Α	В	С	D
56320S	1 Cup	2-3/4"	3-7/8"	4-5/32"	2-1/8"
56322S	2 Cups	2-3/4"	8-1/16"	8-3/8"	2-1/8"
56324S	3 Cups	2-3/4"	4-3/16"	12-1/4"	2-1/8"

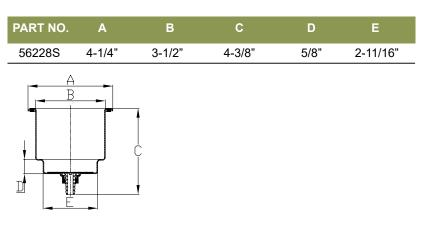




# **Recessed Drink Holder, with Drain Fitting**



- Sold by Each
  - 304 Stainless Steel Drawn
  - Flush Mounted
- Nylon Hose Barb for 3/8" Hose
- Self-Adhesive Gasket Under Rim
- CA Prop 65\*



### **Recessed Drink Holder, Closed Bottom**

- Sold by Each
- 304 Drawn Stainless Steel
- Flush Mount
- Closed, Black Foam Bottom
- Self-Adhesive Gasket Under Rim
- CA Prop 65\*



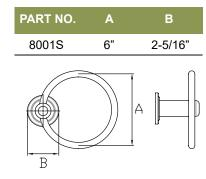
 PART NO.
 A
 B
 C
 D
 E

 56229S
 4.-1/4"
 3-1/2"
 3-1/4"
 5/8"
 2-11/16"

#### **Towel Ring**



- Sold by Each
- 304 Stainless Steel Stamped
- CA Prop 65\*



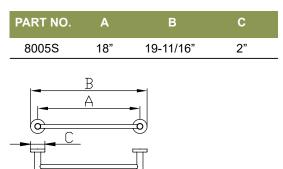


#### **Towel Bar**

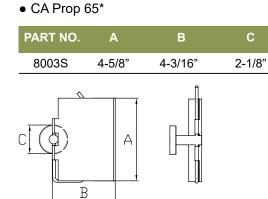


- Sold by Each
- 304 Stainless Steel Tubing
- CA Prop 65\*

Sold by Each



#### **Toilet Paper Holder with Cover**

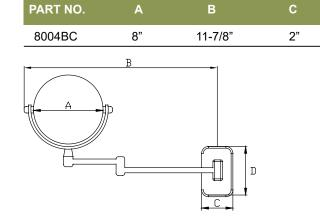


• 304 Stainless Steel Stamped

## Wall Mounted Vanity Mirror

- Sold by Each
- Chrome-Plated Brass
- CA Prop 65\*





D

4-3/4"

\* WARNING: Cancer and Reproductive Harm - www.P65warnings.ca.gov - See page 157 to learn more about California Proposition 65

146

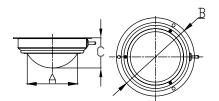


### Incandescent Dome Light



- Sold by Each
- 304 Stainless Steel Stamped Frame
- Fits #6 RH Fastener
- 12V 15W
- CA Prop 65\*

PART NO.	Α	В	С
2126S	3-7/8"	5-1/2"	2"
2124S	4-5/8"	6-7/8"	2-5/16"



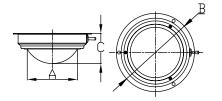
#### Incandescent Day/Night Dome Light





- Sold by Each
- 304 Stainless Steel Stamped Frame
- Fits #6 RH Fastener
- 12V 15W
- Clear and Red Bulb
- CA Prop 65\*

PART NO.	Α	В	С
2124SD	4-5/8"	6-7/8"	2-5/16"





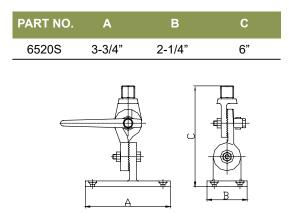


### Heavy Duty 4-way Ratchet Mount

- Sold by Each
- 316 Stainless Steel Cast
- Fits 1/4" FH Fastener
- Standard 1"-14 Male Thread
- Through-Hole for VHF or GPS Cable
- CA Prop 65\*



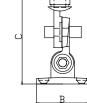




#### **Economy 4-way Ratchet Mount**

- Sold by Each
- 316 Stainless Steel Cast
- Standard 1"-14 Male Thread
- Fits 1/4" FH Fastener
- CA Prop 65\*

PART NO.	Α	В	С
6508S	3-5/8"	2-9/16"	4-1/2"



MISCELLANEOUS HARDWARE





#### **Rail Mounted Flag Pole Holder**

- Sold by Each
- 316 Stainless Steel Cast
- CA Prop 65\*



	5			
PART NO.	Α	В	С	D
6149S	1"	7/8" ~ 1"	3"	3"
6150S	1"	1-1/8" ~ 1-1/4"	3"	3-7/16"

#### Flush Flag Pole Holder, 25 Deg



- Sold by Each
- 316 Stainless Steel Cast
- No Drain Hole
- CA Prop 65\*

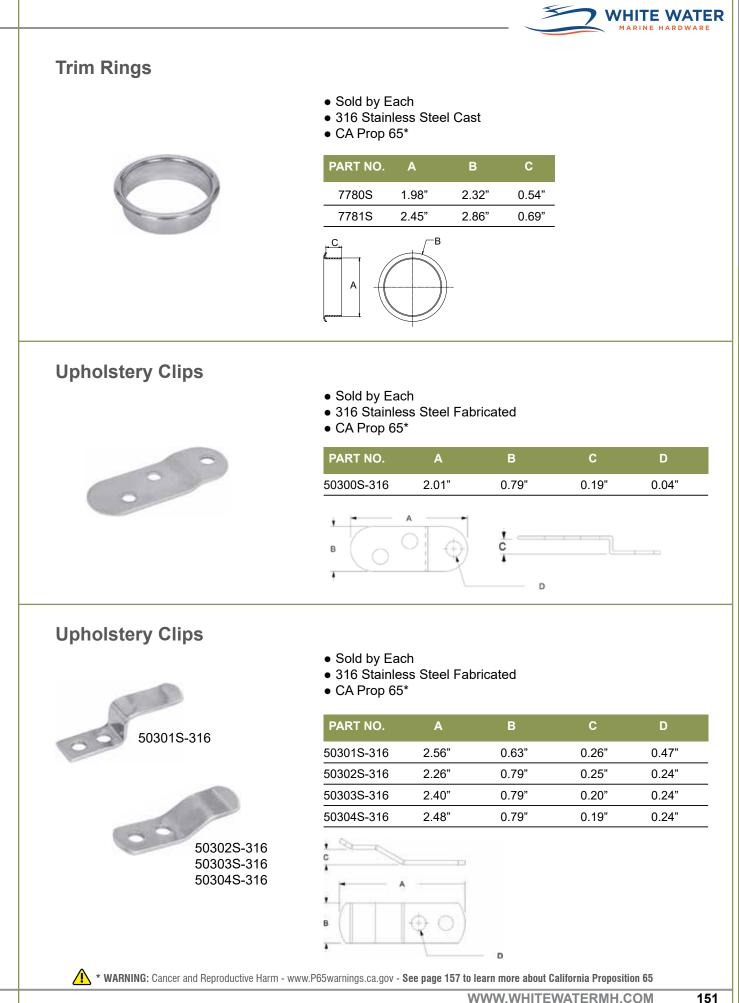
PART NO.	Α	В	С	ANGLE	DRAINAGE
6143S	1"	2-3/4"	2-1/4"	25°	No

#### Flush Flag Pole Holder, 90 Deg

- Sold by EA
- 316 Stainless Steel Cast
- Has 1/8" Drain Hole
- CA Prop 65\*



PART NO.	А	В	С	ANGLE	DRAINAGE
6145S	3/4"	2"	1-5/8"	90°	1/8"
	A B				





208	110
5100	143
7124	120
7125	120
7126	120
7128	121
7130	121
7308	84
54182	98
54183	98
54184	98
54186	98
54191	99
54192	99
54193	99
54194	99
54195	99
54196	99
54197	99
54198	99
54199	99
70250	57
01232SPE	73
02321S	39
02322S	39
02323S	39
02341S	40
02342S	40
02343S	40
02926S	40
02927S	40
07435ES	69
1193B	141
1197B	141
1210U	10
1350KY	87
1350SK-W/63	361S 86
1360SK-W/63	362S 86
1450SK-W/63	
1460SK-W/63	
2030HS-L	69
2030HS-R	69
2034HS-L	69
2034HS-R	69
2066SS	73
209-1730	110
209-1990	110
209-2440	110
2124S	147
2124SD	147
2126S	147
2400SS	70
240033 2402SS	70
2406SS	70
2420SS	71
2421SS	71
2600S	71

Part No.	Page No.
2938SS	142
2939SS	142
50300S-316	
50301S-316	
50302S-316	
503025-310	
50303S-316	
50304S-316	
50724S	30
50730S	30
50732S	30
53071S	33
53072S	33
53073S	33
53300SL	7
	7
53301SS	
53308S-W	7
53312S	5
53313S	5
53314S	5
53315S	
53316S	5 5 5
53317S	5
	4
53320S	4
53320SC	4
53321S	4
53321SC	4
53322S	4
53322SC	4
54191S	99
54192S	99
54193S	99
54194S	99
56090T	46
56090T-LE	46
56090T-LT	46
56093P	46
56094P	46
56095P	46
56097E	47
56097T	47
56098R	47
56098W	47
56105S	47
56105SPE	47
56106S	47
56107S	47
56110AP	48
56111AP	48
56135SP	5
56135SP00	5
	5
56135SP15	
56136SP	6
56136SPC	6
56220S	144
56222S	144
56224S	144
56228S	145

Part No.	Page No.
56229S	145
56320S	144
56322S	144
56324S	144
57738S	6
57738S00	6
57739S	6
57739S00	6
58700B	43
58701B	43
58703B	43
58703B	43
58706B	43
58707B	43
58824B	88
58825B	88
6002S	89
6002SEU	89
6002SEU-FT	91
6004S	89
6004SEU	89
6004SEU-FT	91
6004SEU-FT-	
6004SEU-FT-	
6005S	89
6005SEU	89
6005SEU-FT	
6005SEU-FT-	
6005SEU-FT-	
6006S	89
6006SEU	89
6006SEU-FT	91
6007S	89
6007SEU	89
6007SEU-FT	91
6008S	89
6008SEU	89
6008SEU-FT	91
6009S	91
6009S-FT15	91
6009S-FT20	91
6009SK	91
6009SPE	91
6009SPE-RIN	
6009S-RING	91
6015S	53
6016S	53
6017SL	53
6017SE	53
<u>6018S</u>	54
6020S	54
6021S	31
6028S	31
6030S	31
6030SPE	31
6032S	31
6032SPE	31



6034S	31
6036S	31
6037S	32
	32
6038S	32
6039S	32
6040S	32
6044S	32
	22
6046S	32
6048S	32
6050S	34
6052SH	34
6054S	34
	33
6055S	
6055S-PLT	33
6056S	33
6056S-PLT	33
6057S	33
6057S-PLT	33
6058S	33
6058S-PLT	33
6060S	34
6062S	34
6064S	34
6070S	34
6072SP	34
6074S	34
6080S	58
6082S	58
6084S	58
6084SPE	58
00000	74
60905	/4
6090S	
6090S-N	75
6090S-N 6092S	75 75
6090S-N	75
6090S-N 6092S 6094S	75 75 76
6090S-N 6092S 6094S 6100S	75 75 76 61
6090S-N 6092S 6094S 6100S 6104S	75 75 76 61 59
6090S-N 6092S 6094S 6100S 6104S 6106S	75 75 76 61 59 59
6090S-N 6092S 6094S 6100S 6104S 6106S 6106S 6107S	75 75 76 61 59 59 60
6090S-N 6092S 6094S 6100S 6104S 6106S	75 75 76 61 59 59
6090S-N 6092S 6094S 6100S 6104S 6106S 6106S 6107S	75 75 76 61 59 59 60
6090S-N 6092S 6094S 6100S 6104S 6106S 6107S 6108S 6108S 6110S	75 75 61 59 59 60 60 60 60
6090S-N 6092S 6094S 6100S 6104S 6106S 6107S 6108S 6110S 6110S 6112S-L	75 75 61 59 59 60 60 60 60 60 68
6090S-N 6092S 6094S 6100S 6104S 6106S 6107S 6108S 6110S 6110S 6112S-L 6112S-R	75 76 61 59 59 60 60 60 60 68 68 68
6090S-N 6092S 6094S 6100S 6104S 6106S 6107S 6108S 6110S 6110S 6112S-L 6112S-R 61131S	75 76 61 59 59 60 60 60 68 68 68 68 68
6090S-N 6092S 6094S 6100S 6104S 6106S 6107S 6108S 6110S 6112S-L 6112S-R 6112S-R 61131S 61137S	75 76 61 59 59 60 60 60 60 68 68 68 68 63 63
6090S-N 6092S 6094S 6100S 6104S 6106S 6107S 6108S 6110S 6110S 6112S-L 6112S-R 61131S	75 76 61 59 59 60 60 60 60 68 68 68 68 63 63
6090S-N 6092S 6094S 6100S 6104S 6106S 6107S 6108S 6110S 6112S-L 6112S-R 61131S 61137S 61137SR	75 76 61 59 59 60 60 60 60 60 68 68 68 63 63 63 63
6090S-N 6092S 6094S 6100S 6104S 6106S 6107S 6108S 6110S 6112S-L 6112S-R 61131S 61137S 61137SR 61141S	75 76 61 59 59 60 60 60 60 60 68 68 63 63 63 63 63 63 63
6090S-N 6092S 6094S 6100S 6104S 6106S 6107S 6108S 6110S 6112S-L 6112S-R 61131S 61137S 61137SR 61137SR 61141S 61142S	75 76 61 59 59 60 60 60 60 68 68 68 63 63 63 63 63 64 64
6090S-N 6092S 6094S 6100S 6104S 6106S 6107S 6108S 6110S 6112S-L 6112S-L 6112S-R 61131S 61137S 61137SR 61141S 61142S 61143S	$\begin{array}{c} 75 \\ 75 \\ 76 \\ 61 \\ 59 \\ 59 \\ 60 \\ 60 \\ 60 \\ 60 \\ 68 \\ 63 \\ 63 \\ 63 \\ 63 \\ 63 \\ 64 \\ 64 \\ 64$
6090S-N 6092S 6094S 6100S 6104S 6106S 6107S 6108S 6110S 6112S-L 6112S-L 6112S-R 61131S 61137S 61137S 61137SR 61141S 61142S 61143S 6114S	$\begin{array}{c} 75 \\ 75 \\ 76 \\ 61 \\ 59 \\ 59 \\ 60 \\ 60 \\ 60 \\ 60 \\ 63 \\ 63 \\ 63 \\ 63$
6090S-N 6092S 6094S 6100S 6104S 6106S 6107S 6108S 6110S 6112S-L 6112S-L 6112S-R 61131S 61137S 61137SR 61141S 61142S 61143S	$\begin{array}{c} 75 \\ 75 \\ 76 \\ 61 \\ 59 \\ 59 \\ 60 \\ 60 \\ 60 \\ 60 \\ 68 \\ 63 \\ 63 \\ 63 \\ 63 \\ 63 \\ 64 \\ 64 \\ 64$
6090S-N 6092S 6094S 6100S 6104S 6106S 6107S 6108S 6110S 6112S-L 6112S-L 6112S-R 61131S 61137S 61137SR 61141S 61142S 61142S 61143S 6114S 6114S 6114S 61150S	$\begin{array}{c} 75 \\ 75 \\ 76 \\ 61 \\ 59 \\ 59 \\ 60 \\ 60 \\ 60 \\ 60 \\ 63 \\ 63 \\ 63 \\ 63$
6090S-N 6092S 6094S 6100S 6104S 6106S 6107S 6108S 6110S 6112S-L 6112S-L 6112S-R 61131S 61137S 61137SR 61141S 61142S 61143S 61143S 61145 61150S 61152S	$\begin{array}{c} 75\\ 75\\ 76\\ 61\\ 59\\ 59\\ 60\\ 60\\ 60\\ 60\\ 60\\ 60\\ 63\\ 63\\ 63\\ 63\\ 63\\ 63\\ 63\\ 63\\ 64\\ 64\\ 64\\ 66\\ 64\\ 62\\ 62\\ 62\\ 62\\ \end{array}$
6090S-N 6092S 6094S 6100S 6104S 6106S 6107S 6108S 6110S 6112S-L 6112S-R 61131S 61137S 61137SR 61141S 61142S 61142S 61143S 61143S 6114S 61150S 61152S 6116S	75 76 61 59 59 60 60 60 60 68 68 63 63 63 63 63 63 63 63 63 63 63 63 63
6090S-N 6092S 6094S 6100S 6104S 6106S 6107S 6108S 6110S 6112S-L 6112S-R 61131S 61137S 61137SR 61141S 61142S 61142S 61142S 61142S 61142S 61150S 61152S 6116S 6117CS	$\begin{array}{c} 75\\ 75\\ 76\\ 61\\ 59\\ 59\\ 60\\ 60\\ 60\\ 60\\ 60\\ 60\\ 63\\ 63\\ 63\\ 63\\ 63\\ 63\\ 63\\ 63\\ 63\\ 64\\ 64\\ 64\\ 64\\ 66\\ 64\\ 62\\ 62\\ 62\\ 64\\ 65\\ \end{array}$
6090S-N           6092S           6094S           6100S           6104S           6106S           6107S           6108S           6110S           6112S-L           6112S-L           61131S           61137SR           61141S           61142S           61143S           61143S           61150S           61152S           6116S           6117CS           6117S	$\begin{array}{c} 75\\ 75\\ 76\\ 61\\ 59\\ 59\\ 60\\ 60\\ 60\\ 60\\ 60\\ 60\\ 63\\ 63\\ 63\\ 63\\ 63\\ 63\\ 63\\ 63\\ 64\\ 64\\ 64\\ 64\\ 64\\ 66\\ 64\\ 62\\ 62\\ 62\\ 64\\ 65\\ 65\\ 65\\ 65\\ \end{array}$
6090S-N 6092S 6094S 6100S 6104S 6106S 6107S 6108S 6110S 6112S-L 6112S-R 61131S 61137S 61137SR 61141S 61142S 61142S 61142S 61142S 61142S 61150S 61152S 6116S 6117CS	$\begin{array}{c} 75\\ 75\\ 76\\ 61\\ 59\\ 59\\ 60\\ 60\\ 60\\ 60\\ 60\\ 60\\ 63\\ 63\\ 63\\ 63\\ 63\\ 63\\ 63\\ 63\\ 63\\ 64\\ 64\\ 64\\ 64\\ 66\\ 64\\ 62\\ 62\\ 62\\ 64\\ 65\\ \end{array}$
6090S-N           6092S           6094S           6100S           6104S           6106S           6107S           6108S           6110S           6112S-L           6112S-L           61131S           61137S           61141S           61141S           61142S           61143S           61143S           61152S           6116S           6117CS           6117S           6117S           6117S	$\begin{array}{c} 75\\ 75\\ 76\\ 61\\ 59\\ 59\\ 60\\ 60\\ 60\\ 60\\ 60\\ 60\\ 63\\ 63\\ 63\\ 63\\ 63\\ 63\\ 63\\ 63\\ 63\\ 64\\ 64\\ 64\\ 64\\ 66\\ 64\\ 66\\ 64\\ 62\\ 62\\ 62\\ 62\\ 65\\ 65\\ 65\\ 65\\ 65\\ 65\\ 65\\ 65\\ 65\\ 65$
6090S-N           6092S           6094S           6100S           6104S           6106S           6107S           6108S           6110S           6112S-L           6112S-L           61131S           61137S           61141S           61142S           61143S           61143S           61150S           61152S           6116S           6117CS           6117S	$\begin{array}{c} 75\\ 75\\ 76\\ 61\\ 59\\ 59\\ 60\\ 60\\ 60\\ 60\\ 60\\ 60\\ 63\\ 63\\ 63\\ 63\\ 63\\ 63\\ 63\\ 63\\ 64\\ 64\\ 64\\ 64\\ 64\\ 66\\ 64\\ 62\\ 62\\ 62\\ 64\\ 65\\ 65\\ 65\\ 65\\ \end{array}$

Part No.	Page No.
6118SRH	66
6119S	66
6120S	67
6121S	67
6122S	67
6126S	61
6140S	149
6141S	149
6143S	150
6144S	149
6145S	149
01433 6147S	149
<u>6149S</u>	150
6150S	150
6200S	12
6202S	12
6204S	12
6206S	13
6208S	13
6214S	13
6231S	35
6231S-L	35
6322S	35
6324S	35
6325S	36
6325S-C	36
6325S-R	36
6330S	39
6332S	39
6334S	39
03343 6340S	40
<u>6342S</u>	40
<u>6344S</u>	40
6361S	87
6361SD	87
6362S	87
6362SD	87
6420S	143
6421S	143
6422S	143
6500S	72
6508S	148
6520S	148
6539S	75
6541S	74
6564S	88
0566S	88
05005 6598S	71
05985 6599S	71
	92
6600S	
6600SCAP	92
6601S	92
6601SCAP	93
6602S	92
6602SCAP	93
6603S	92
6603SCAP	93

Part No.	Page No.
6604SCAP	93
6605S	93
6650N	95
6650S2	95
6650S-L2	94
6651N	95
6651N-90	96
6651S2	95
6651S-L2	95
6652N	95
6652S2	95
6652S-L2	94
6653N	95
6653N-90	96
6653S2	95
6653S-L2	94
6653S-TH	94
6654N	95
6654S2	95
6654S-L2	94
6655N	95
6655N2-90	96
6655N-90	90
6655N-90-SC	
6655S2	95
6655S-L2	94
6656N15	96
6656N15-SC	P 96
6656N-SCP	97
6657N-SCP	97
6800S	41
6802S	41
6802SH	41
6804SH	41
6810SEU	41
6811SEU	41
6812SEU	41
6814SEU	42
6815SEU	42
6816SEU	42
6818SEU	41
6819SEU	42
6820S	42
6821S	42
6822S	42
6825S	44
6828S	44
6830S	44
6832S	45
6834S	45
6838S	45
6839S	45
6840S	49
6841S	49
6842S	49
6843S	49
6845S	49



6846S	49
6847S	49
6848S	49
6849S	49
6850S	49
	49 49
	-
6852S	49
6853S	49
6855S	49
6856S	49
6857S	49
6858S	49
6859S	49
6860S	52
6860S-P	52
6860S-S	52
6861S	52
6861S-P	52
6861S-S	
	52
6862S	52
6865S	52
6866S	52
6867S	52
6870S	50
6871S	50
6872S	50
6873S	50
6874S	50
6876S	50
6877S	50
6878S	51
6879S	51
6880S	50
6895S	51
6896S	51
6897S	54
7100-01-DK	72
7100-07	78
7100-08	78
7100-08	
	78
7100S	78
7111S	79
7111SLK	79
7112S	79
7112SLK	79
7116S	79
7122-LE	122
7122-LOLR	122
7122-LOLIX	122
7132S	80
7100014	
7132SLK	80
7134S	80
7154S	81
7154SLK	81
7155S	81
7155S-45	81
7155SLK	81

Part No.	Page No.
7176S	82
7177SLK	82
7180S	82
7181S	82
7300G	78
7300SA	78
7300SCK	85
7300SP	78
7301SCK	85
7319SRK	83
7320SRK	83
7327NT	83
7328NT	83
7329NT	83
7400PC	84
7401PC	84
7402BFC	84
7402PC	84
7402PC10	84
7403BFC	84
7403PC 7405PC	84
7/05PC	84
7400FC	
7406-PC	85
7406-SPC	85
7406-SPE	85
7408BFC	84
7550U	10
7551U-A	10
7551U-B	10
7557U	10
7558U	10
7560U	10
7564U	10
7565S	14
7566S	14
7568S	
10000	14
7570S	94
7571S-TWC	94
7573S-TWC	94
7574S	94
7580CSE	93
7581CSE	93
7711ES	59
7712ES	69
7713ES	70
7715S	142
7716S	142
7719ES	60
770050	
7720ES	63
7721ES	68
7721S	88
7722ES	59
7722S	88
7723ES	61
7723S	88
7723SV	
	88
7724ES	61

Part No.	Page No.
7725ES	61
7726ES	68
7727ES	67
7728ES	67
7728S	101
7729ES	67
7731ES	62
7731SR	29
7732SR	29
7734SR	29
7736SR	29
7740S	76
7742S	76
7743S	76
7750S	72
7751S	72
7767S	38
7767SPE	38
7768S	38
7769S	38
	38
7780S	151
7781S	151
7846S-B	37
7848S-B	37
7848S-S	37
7848S-WB	38
7850S-B	37
7850S-S	37
7852S-B	37
7852S-S	37
7854S-B	37
7856S-B	37
7858S-B	37
7858S-S	37
7861S-S	37
7863S-B	37
7864S-B	37
7867S-S	37
7868S	56
7870S	56
7872S	56
7873S	56
7875S	56
	56
78810S	57
78813S	57
78815S	57
78818S	57
78819S	
	57
	<u> </u>
	56
	56
	56
7889S	56
7892S	57
7892SPE	57



Part No. Pag	ge No.
7895S	57
7895SPE	57
7899S	57
7899SPE	57
7904S	56
79043 7920S	55
7952S	55
7990S	141
7991S	141
7992S	141
7993S	141
7995S	77
7996S	77
8001S	145
8003S	145
8004BC	145
8005S	145
8070S	100
8074B	98
8074BP	98
8074S	98
8074SP	98
8076S	97
8078S	97
8079S	98
8088SS	74
8130S	141
8180B	73
8301S	100
8302S	100
8306N	101
A100	136
A100	136
A300	136
AFLS-0512-GS	117
AFLS-0714-GS	117
AFLS-0716-GS	117
AFLS-0718-GS	117
AFLS-0816-GS	117
AFLS-0818-GS	117
AFLS-1020-GS	117
AFLS-1024-GS	117
AFLS-1224-GS	117
AFLS-1228-GS	117
AFLSO-0512-GS	118
AFLSO-0714-GS	118
AFLSO-0716-GS	118
AFLSO-0718-GS	118
AFLSO-0816-GS	118
AFLSO-0818-GS	118
AFLSO-1020-GS	118
AFLSO-1024-GS	118
AFLSO-1224-GS	118
AFLSO-1228-GS	118
AFLSR-05-GS	118
AFLSR-06-GS	118
	110

118

AFLSR-07-GS

Part No.	Page No.
AFLSR-08-0	S 118
AFLSR-10-C	SS 118
AFLSR-12-0	S 118
AFLSR-14-G	
AM1303R	25
AM1303S	26
AM1303T	26
AM1303UPN	
AM1304R	25
AM1304T	26
AM1307	29
AM1504MB	23
AM1504MB-	
AM1504MD-	
	24
AM1504PL-3	
AMB1	27
AMB10	24
AMB2	27
AMB2-BA	27
AMB7	25
AMB8	25
AMB9	23
AM-CLIP1	29
AM-CLIP125	
AM-CLIP15	30
AM-CLIP16	30
AR7550S	9
AR7552S	8
AR7557S	9
	<u> </u>
ARCS-01	8
ARSST-01	8
ARSW-02	9
ARSW-03	8
ARSW-04	11
ARSW-05	11
ARSW-06	11
ARWC-01	
	9
ARWC-01HF	
ARWU-03	10
ARWU-04	9
AS7510S	11
AS7520S	11
B00301CHA	
B00301MBX	
B00301R	15
	23
B00301SLD	
B00301UHK	
B00301UHK	
B00301UHK	
B00301UPM	l 21
B00301USL	20
B00301USL-	
B00301WH	19
B00311R	15
B00311USL	20
B00311USL-	316 20

Part No. Pag	e No.
B00330	19
B00330-BKT	19
B00331	19
B00331-BKT	19
B00351BBD	15
B00351BGR	16
B00351CHA	17
B00351MBX	22
B00351PL-ERL	28
B00351PL-WS	28
B00351R	15
B00351SLD	23
B003510PM	
	21
B00351USL	20
B00351USL-316	20
B00351WH	19
B00351WWD	16
B00351WWD105	16
B00355R	15
B00361	17
B00363	18
B00364	18
B00365	18
B00367	18
BFLS-0512-GS	117
BFLS-0714-GS	117
BFLS-0716-GS	117
BFLS-0718-GS	117
BFLS-0816-GS	117
BFLS-0818-GS	117
BFLS-1020-GS	117
BFLS-1024-GS	117
BFLS-1224-GS	117
BFLS-1228-GS	117
BFLSO-0512-GS	118
BFLSO-0714-GS	118
BFLSO-0716-GS	118
BFLSO-0718-GS	118
BFLSO-0816-GS	118
BFLSO-0818-GS	118
BFLSO-1020-GS	118
BFLSO-1024-GS	118
BFLSO-1224-GS	118
BFLSO-1228-GS	118
BFLSR-05-GS	118
BFLSR-06-GS	118
BFLSR-07-GS	118
BFLSR-08-GS	118
BFLSR-10-GS	118
BFLSR-12-GS	118
BFLSR-14-GS	118
EE-0718-GH	126
EO-0512-GH	126
EO-0614-GH	126
EO-0714-GH	126
EO-0716-GH	126
EO-0718-GH	126



EO-0816-GH	126
EO-0818-GH	126
ER-05-GH	125
ER-06-GH	125
ER-07-GH	125
ER-08-GH	125
F100	136
F200	136
F300	136
F400	136
FDHA-15-I	112
FDHA-15-O	112
FDHA-17-I	112
FDHA-17-O	112
FDHA-20-I	112
FDHA-20-O	112
FDHA-24-I	112
FDHA-24-O	112
FE-0718-GH	128
FO-0512-GH	128
FO-0614-GH	128
FO-0714-GH	128
FO-0716-GH	128
FO-0718-GH	128
FO-0816-GH	128
FO-0818-GH	128
FR-05-GH	120
FR-06-GH	127
FR-07-GH	127
FR-08-GH	127
H101-DH	109
H101-LDH	109
H102	109
H103	109
H104L-LDH	109
H104S-DH	109
H105L	109
H105L-SS	109
H105R	109
H105R-SS	109
H106	109
H107	109
H109	109
H201-DH	109
H201-LDH	109
H202	109
H203	109
H204-1	109
H204-DH	109
H204-LDH	109
H205L	109
H205L-SS	109
H205R	109
H205R-SS	109
H209	109
H301L	110
H301R	110
	110

Part No.	Page No.
H302R	110
H303R	110
HSPU-B	101
HSPU-C	101
LDH-08-I	104
LDH-10-I	104
LDH-20-I	104
LDH-30-I	104
LDH-30-O	104
LDH-40-I	104
LDH-40-0	104
LDH-50-D	104
LDH-50-I	104
LDH-50-O	104
LDH-60-D	104
LDH-60-I	104
LDH-60-O	104
LDH-70-D	104
LDH-70-I	104
LDH-70-O	104
LDH-N08-I	106
LDH-N08-O	106
LDH-N10-I	106
LDH-N10-O	106
LDH-N20-I	106
LDH-N20-O	106
LDH-N30-I	106
LDH-N30-O	106
LDH-N40-I	106
LDH-N40-O	106
LDH-N50-I	106
LDH-N50-O	106
LDH-N60-I	106
LDH-N60-O	
LDH-N70-I	106
LDH-N70-O	106
LDHR-40-I	100
LDHR-40-O	107
LDHR-50-I	107
LDHR-50-O	107
LDHR-60-I	107
LDHR-60-O	107
LDHR-70-I	107
LDHR-70-O	107
LDHS-50-I	107
LDHS-50-O	107
LDHS-60-I	107
LDHS-60-O	107
LE-0718-GH	124
LO-0512-GF	
LO-0614-GF	
LO-0714-GF	
LO-0716-GF	
LO-0718-GF	
LO-0816-GH	
LO-0818-GF	
LR-05-GH	123
	120

Part No.	Page No.
LR-06-GH	123
LR-07-GH	123
LR-08-GH	123
LS-0512-GA	115
LS-0512-GS	
LS-0714-GA	115
LS-0714-GS	115
LS-0716-GA	115
LS-0716-GS	
LS-0718-GA	115
LS-0718-GS	115
LS-0816-GA	115
LS-0816-GS	115
LS-0818-GA	115
LS-0818-GS	115
LS-1020-GA	115
LS-1020-GA	115
LS-1024-GA	115
LS-1024-GS	115
LS-1224-GA	115
LS-1224-GS	115
LS-1228-GA	115
LS-1228-GS	115
LSO-0512-G	A 116
LSO-0512-G	S 116
LSO-0714-G	
LSO-0714-G	
LSO-0716-G	
LSO-0716-G	S 116
LSO-0718-G	A 116
LSO-0718-G	S 116
LSO-0816-G	A 116
LSO-0816-G	S 116
LSO-0818-G	
LSO-0818-G	
LSO-1020-G	
LSO-1020-G	
LSO-1024-G	
LSO-1024-G	
LSO-1024-G	
LSO-1224-G	
LSO-1228-G	
LSO-1228-G	
LSR-07-GS	114
LSR-08-GS	114
LSR-10-GS	114
LSR-12-GS	114
LSR-14-GS	114
OL100	140
P001	122
P002	122
R100	138
R200	138
R300	138
SFL100	140



#### **CALIFORNIA PROPOSITION 65 OVERVIEW**

#### What is Proposition 65?

Proposition 65 requires businesses to provide warnings to Californians about significant exposures to chemicals that cause cancer, birth defects or other reproductive harm. This enables Californians to make informed decisions about their exposures to these chemicals.

Proposition 65 requires California to publish a list of chemicals known to cause cancer, birth defects or other reproductive harm. This list, which must be updated at least once a year, has grown to include approximately 900 chemicals since it was first published in 1987.

#### What does the warning look like?

A WARNING: Cancer and Reproductive Harm - www.P65warnings.ca.gov

#### What does a warning mean?

The product number associated with the warning could expose individuals to one or more of the chemicals on the list.

#### How do I learn more about Proposition 65?

Visit this website to learn more about Proposition 65. https://www.p65warnings.ca.gov/

#### Where do I find answers related to businesses?

https://www.p65warnings.ca.gov/sites/default/files/art\_6\_business\_qa.pdf

Cover Photo by Maahid Photos from Pexels



# Innovative product design and manufacturing for over 35 years

#### West Coast

14716 Central Ave., Chino, CA 91710 Tel: 909-393-6100 Fax: 909-393-2009 **East Coast** 13663 Automobile Blvd., Clearwater, FL 33762 Tel: 727-572-8871 Fax: 727-572-1211

#### www.whitewatermh.com



Printed in China